


**Investor Presentation Q2 FY22-23** 



### **Core** Values







### Safe Harbour



This presentation has been prepared by CL Educate Limited (the "Company") solely for information purposes without any regard to any specific objectives, financial situations or information needs of any particular person. This presentation and its contents are confidential and should not be copied, distributed, disseminated, published or reproduced, in whole or part, or disclosed by recipients directly or indirectly to any other person. Data and comments contained in the presentation are basis what the Company believes are a reasonable representation of its businesses.

Certain statements in this document may be forward-looking statements. Such forward-looking statements are subject to certain risks and uncertainties like regulatory changes, local political or economic developments, and many other factors that could cause our actual results to differ materially from those contemplated by the relevant forward-looking statements.

CL Educate Ltd. will not be in any way responsible for any action taken based on such data or comments or statements and undertakes no obligation to publicly update these data or comments or forward-looking statements to reflect subsequent events or circumstances.

Q2 FY 22 means the Quarter ending September 30, 2021 H1 FY22 means Half Year ending September 30, 2022

Q2 FY 23 means the Quarter ending September 30, 2022 H1 FY23 means Half Year ending September 30, 2022

### Content





### **Corporate Action**



### Financial Updates



### **Macro View**



### **Business Updates**





### **Corporate Action**

### **Corporate Action: A Summary**



Liquidation of Unproductive Assets



Indore Property Sale Initiated (Proposed Transaction: Rs 17.5 Cr) - Q2 FY23



Greater NOIDA Property (Transaction Value: Rs 48 Cr) – Q4 FY22




Faridabad Properties (2) (Transaction Value: Rs 10.5 Cr) - Q3 FY22



Amritsar Property (Transaction Value: Rs 2.3 Cr) – Q3 FY22





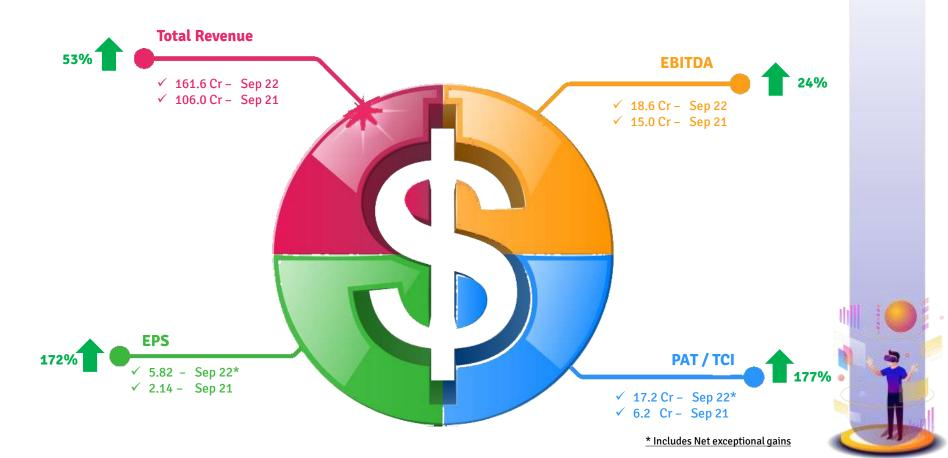


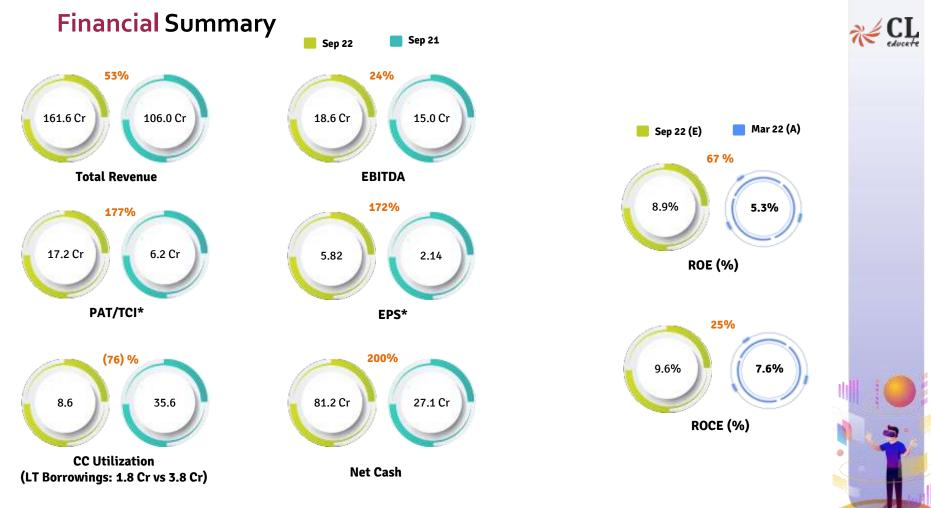


# Financial Update

# **Financial** Update







\* Includes Net exceptional gains

# Segment Update



						(R:	
	Q2 FY23	Q1 FY23	Q-o-Q	H1 FY23	H1 FY22	Y-o-Y	
Fotal Revenue	89.1	69.3	29%	158.4	104.4	52%	
EBITDA*	12.1	11.4	6%	23.5	19.1	23%	
EdTech Rev	51.7	45.2	14%	96.8	65.4	48%	
EBITDA	10.5	10.4	1%	20.9	16.0	31%	
MarTech Rev	37.5	24.1	56%	61.5	39.0	58%	
EBITDA	1.9	1.5	32%	3.4	3.6	-5%	
* Includes ERITDA for (	Others (Discontinued &	& Scaled Down) as well	L;			L	

\* Includes EBITDA for Others (Discontinued & Scaled Down) as well

- Revenue Growth boosted by return to 'Old Normal' across businesses
  - EdTech Centers fully operational
  - MarTech Physical events back fully, revenue growth strong, but margin dips
- EBITDA growth slower than revenue bcz of associated costs of physical biz, strong Spends on Marketing
- Key focus on gaining Market share and deeper penetration







### **Macro** View

### **Macro** View



#### Economic Environment

- Developed Country Economies USA, Britain, Euro Zone, Japan, China facing slowdown.
  - x Russia-Ukraine conflict remains unresolved
- Inflation continues to remain high leading to hike in Interest rates around the world reducing demand & Consumption.
- Recession: A possibility before end of this year in the West.
- Impact on India: Further inflationary hike expected, Exports reduced, Domestic demand may be subdued.

#### **Education Policy**

- Education Policy & NEP 2020
- Momentum post Parliament adoption
- Downstream:
  - CUET Unified College Entrance Exams
  - Study in India
- India Education Exports and global opportunities
  - Build in India
  - Service globally
  - Attract Talent / Students
- India 2022-2032
  - China (2005-2015)
  - USA (1990-2000)







### **Business Update: EdTech**



# **Business** Update

#### <u>Test Prep</u>

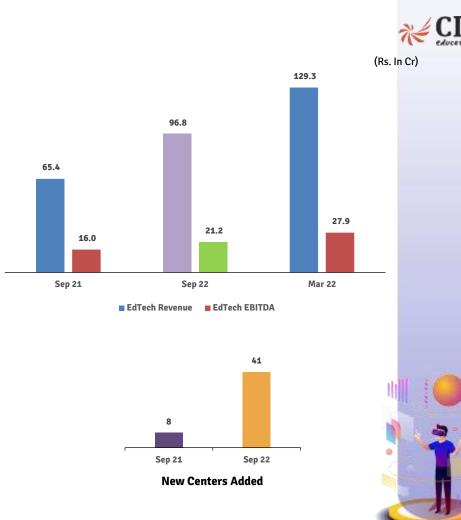
- Test Prep Shows strong growth.
  - ARPU up 30% Y-o-Y; Enrolments up 11%
  - Business Partner Billing up 65%.
  - Change in Law Exam date: seasonality
  - 41 New centers added in H1 FY23

#### Content

- Publishing Vol up 24% Y-o-Y
  - Paper costs high: however, margin has been largely preserved

#### <u>Platform</u>

- Biz up 42% (Y-o-Y): New Clients signed up 23
- Re-Opening of MBA Colleges helping push business
- CUET scenario evolving promising for 2023-24.







### **Business Update: MarTech**



### MarTech

#### **Biz Overview**

- Revenue spike due to Hybrid events. Short term impact on margins.
  - Primary Goal: Pre-covid revenues
- Global Markets US, Singapore, Indonesia, GCC

#### <u>VOSMOS</u>

✓ The DIY of the same will be pushed from Jan onwards


#### Metaverse/Meta-Commerce

- ✓ Focused Industries Real Estate, Hospitality, Retail & E-Commerce and Education. A prominent hotel chain's meta-pilot should be delivered in next few weeks
- Our first Avatar driven store is ready

#### Services Biz

- ✓ Flagship Hybrid events: Dell and AWS executed
- ✓ Digital Marketing / MarComm picking up well







# **Get in Touch !**



 Arjun Wadhwa

 Chief Financial Officer

 CL Educate Ltd.

 Call: +91-98116 17289

 E-mail:
 investors@careerlauncher.com arjun.wadhwa@careerlauncher.com

<b>Amit Kanabar</b> Sr Manager – F	inance & Strategy
CL Educate Ltd Call: +91-88009 E-mail:	
WISDOM IR	<u>ajay@wisdomsmith.com</u>

