







Annual Report

2014-2015



INSIDE THIS REPORT

Corporate Overview / 03 - 09

03 / About CL

- 04 / Historical Financial Performance Standalone
- 05 / Historical Financial Performance Consolidated
- o6 / Board and Committees
- 07 / Results and Financial Highlights
- o8 / Industry Overview and Developments
- 09 / Overview of Our Company

Subsidiaries / 10 - 11

Management Review / 12 - 38

12 / Management's Discussion and Analysis36 / Company's Future Outlook

Various Matters & Disclosures / 38 - 51

- 38 / Dividend
- 38 / Capital and Finance
- 39 / Energy Conservation, Technology Absorption & Foreign Exchange Inflows and Outflows
- 40 / Internal Financial Control Systems
- 40 / Particulars of Employees
- 40 / Directors and Key Managerial Personnel
- 41 / Auditors
- 43 / Internal Auditor
- 43 / Cost Auditors
- 43 / Public Deposit
- 43 / Corporate Social Responsibility

Annexures to Directors' Report / 52 - 84

- 52 / Annexure-I : AOC-1
- 54 / Annexure-II : Particulars of Employees
- 55 / Annexure-III : CSR Policy
- 58 / Annexure-IV : MGT- 9

Financial Statement / 85 - 225

Standalone

- 85 / Independent Auditor's Report
- 90 / Balance Sheet
- 92 / Profit and Loss Account
- 94 / Cash Flow
- 97 / Notes to the Financial Statement

- 44 / Extract of Annual Return
- 44 / Annual Evaluation by the Board
- 44 / Particulars of Loans, Guarantees or Investments
- 44 /Particulars of Contracts or Arrangements with Related Parties
- 44 / Amount carried to Reserve
- 45 / Material Changes
- 45 / Risk Management
- 45 / Vigil Mechanism
- 45 / Sexual Harassment of Women at Workplace
- 45 / Corporate Governance
- 50 / Directors' Responsibility Statement
- 72 / Annexure-V : AOC-2
- 74 / Annexure-VI : Risk Management Policy
- 79 / Annexure-VII : Directors' Remuneration Evaluation
- 82 / Annexure-VIII : Corporate Governance Report

Consolidated

- 148 / Independent Auditor's Report
- 155 / Balance Sheet
- 157 / Profit and Loss Account
- 159 / Cash Flow
- 162 / Notes to the Financial Statement



Overview

CL Educate Ltd is India's leading diversified provider of educational products, services, content and infrastructure. Since the inception in 1995, we have evolved from a one-man MBA test-preparation ("test prep & training") company into one of the most diversified educational service providers in India. The diversity of our business portfolio enables us to touch students across multiple age groups across their educational lifecycles.

At CL Educate we 'enable individuals to realize their potential & achieve their dreams'. In the past 20 years, the CL brand has diversified and effectively established itself as a household name in India. We operate across a broad spectrum of segments in the education industry, including test preparation & Training, publishing & content development, K-12 education, and vocational training.

We have state of the art infrastructure across more than 200 learning centers spread over 22 states in India. We are over 2,000 people strong; with teachers, trainers & academicians making up more than 50% of this workforce, and are committed to delivering path breaking education across the various segments mentioned above to all our students.

Core Ideology

We belive that the only unchanging part of any business entity is the core ideology. Our clarity about our core ideology equips us to effectively keep reinventing ourselves over time of and makes capable us converting every change in the environment into an opportunity for growth and success.

Our core purpose is to "Enable people realize their potential and make their dreams come true" and our core values are summed up in the internal acronym 'ROOHI'

Risk Taking Acting decisively based on sound judgment and intuition.

Ownership Accepting responsibility for action and carrying the team forward in a crisis situation.

Openness Regularly sharing experiences with team members and customers, and encouraging feedback and initiative from them.

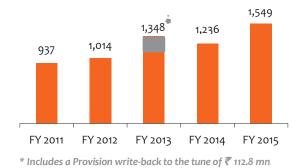
Honesty & commitment to customers Communicating clearly & honestly to customers, the deliverables and expectations from them.

Innovation Creating products, systems and processes with enhanced effectiveness to meet customer needs.

We follow our core values in all aspects of our operating practices and at all our locations. We believe that our adherence to these core values has enabled us to grow our business and our brand and we will continue to adhere to these principles.

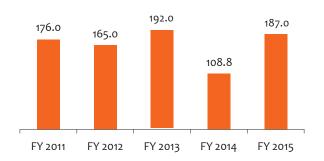
Further, our core values have taken the shape of a core value test that has been designed in consultation with external experts in the realm of psychology and psychometrics. Any new recruit to our Company is required to take this test prior to their meeting for the recruitment process.



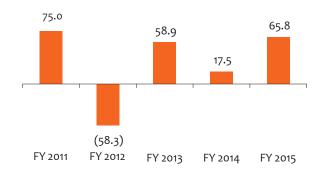


<u>Total Income (in Mn)</u>

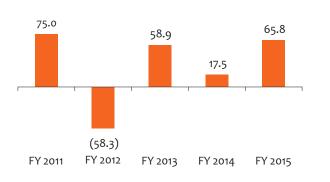
Operating Profit - EBITDA (in Mn)



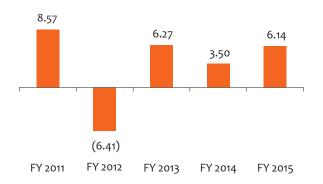
<u>Profit after Tax - PAT (in Mn)</u>



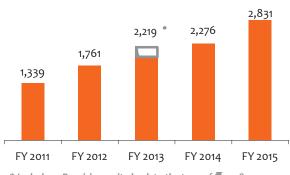
Return on Capital Employed - RoCE



Earnings per Share – EPS







Total Income (in Mn)

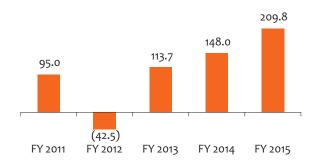
Historical Data for Consolidated CL Group including K-12 (FY 2011 – FY 2015)





* Includes a Provision write-back to the tune of ₹ 112.8 mn

Profit after Tax - PAT (in Mn)



Return on Capital Employed - RoCE



Earnings per Share - EPS





The Board of Directors

Mr. Satya Narayanan. R Chairman of the Board and Whole-Time Director

Mr. Gautam Puri Vice-Chairman & Managing Director

Mr. Nikhil Mahajan Whole Time Director and Chief Financial Officer

Mr. Sridar Iyengar Non-Executive Independent Director

Mr. Safir Anand Non-Executive Independent Director

Mr. Gopal Jain Non-Executive (Nominee) Director

Mr. Viraj Tyagi Non-Executive Independent Director

Mr. Kamil Hasan Non-Executive Independent Director

Ms. Sangeeta Modi Non-Executive Independent Director

Board Committees

Audit Committee

Mr. Sridar Iyengar, Chairman

Mr. Gopal Jain, Member

Mr. Kamil Hasan, Member

Mr. Viraj Tyagi, Member

Mr. Nikhil Mahajan, Permanent Invitee Nomination, Remuneration and Compensation Committee

Mr. Viraj Tyagi, Chairman

Mr. Safir Anand, Member

Mr. Gopal Jain, Member

Mr. Kamil Hasan, Member

Mr. Gautam Puri, Permanent Invitee

CSR Committee

Mr. Safir Anand, Chairman

Mr. Satya Narayanan .R, Member

Mr. Gautam Puri, Member

IPO Committee

Mr. Satya Narayanan .R, Chairman

Mr. Sridar Iyengar, Member

Mr. Nikhil Mahajan, Member

Mr. Gopal Jain, Member

Mr. V. Srinivasa Rangan, Permanent Invitee

Stakeholders Relationship Committee

Mr. Safir Anand, Chairman

Mr. Gautam Puri, Member

Mr. Nikhil Mahajan, Member

Risk Management Committee

Mr. Satya Narayanan .R, Chairman Mr. Gautam Puri, Member Mr. Nikhil Mahajan, Member

Company Secretary Ms. Rachna Sharma

Auditors (2014-15)

Haribhakti & Company,

Chartered Accountant, LLP

Bankers

HDFC Bank Ltd.

ABN AMRO Bank

ICICI Bank

Standard Chartered Bank

Kotak Mahindra Bank

Corporation Bank

Axis Bank

Citibank

State Bank of India

IDBI

Registered & Corporate Office A-41, Espire Building,

Lower Ground Floor,

Mohan Co-operative Industrial Area,

Main Mathura Road,

New Delhi – 110 044, India

Tel: +91 011 4128 1100, Fax: 4128 1101

Email: <u>rachna@careerlauncher.com</u>

Website:



www.cleducate.com

To the Members,

We have the pleasure of presenting the 19th Annual Report of our Company together with the Audited Accounts for the year ended March 31st, 2015.

1. Results of our Operations

1a. CL Educate Standalone

| | | (Figures in ₹ Mn) |
|---|----------|-------------------|
| | FY 2015 | FY 2014 |
| Total Income | 1,549.59 | 1,236.14 |
| Total Expenditure | 1,460.60 | 1,192.93 |
| Profit before tax | 88.99 | 43.21 |
| Exceptional Expenses | - | 15.49 |
| Prior Period Expenses/ (Income) | - | 0.48 |
| Tax Expenses | 23.23 | 9.75 |
| Profit after tax | 65.76 | 17.49 |
| Profits brought forward from previous year | 298.42 | 280.93 |
| Cumulative Surplus carried to Balance sheet | 354.73 | 298.42 |

1b. CL Group Consolidated including K12

| | (Fi | gures in ₹ Mn) | | |
|-------------------|-------------------|----------------|--|--|
| | FY 2015 | FY 2014 | | |
| Total Income | 2,831.45 | 2,276.54 | | |
| Total Expenditure | 2,538.76 2,079.56 | | | |
| Profit before tax | 292.69 196.98 | | | |
| Exceptional items | 22.84 | 13.26 | | |

| Prior Period expen | | 1.9 |
|---|--------|--------|
| Tax Expense/ (Benefit) | 60.22 | 24.49 |
| Profit after tax | 209.85 | 148.00 |
| Profits brought forward from previous year | 453.87 | 385.58 |
| Cumulative Surplus carried to Balance sheet | 70.95 | 453.87 |

2. Financial Highlights

2a. CL Educate Standalone

Our Operating Income increased to ₹ 1496.37 Mn from ₹ 1,183.11 Mn in the previous year, at a growth rate of 26.48%. While our Test Preparation revenues increased to ₹ 1,183.24 Mn reflecting a growth rate of about 15.98% over the previous year 2014, the vocational business revenue grew by over 92.25% to reach ₹ 313.13 Mn.

Our Total Income was at ₹ 1549.59 Mn as against ₹ 1236.14 Mn in the previous year. The Other Income is quite similar this year at ₹ 53.22 Mn vis-à-vis ₹ 53.04 Mn last year.

While the total expenses increased by ₹ 267.67 Mn over the previous year, the overall PBT for FY15 increased from ₹ 27.13 Mn to ₹ 88.99 Mn. Similarly, Earning per share (Basic) rose to ₹ 6.14 this year from an EPS ₹ 3.50 the previous year.

In the Test Prep stream, while the MBA market started improving marginally, the overall Test Prep revenue increased due to our Company's continued efforts to promote non MBA products like LAW and



market acceptance of the products like Civil Services Aptitude Test (CSAT) and Banking Services/ SSC that were introduced the over the last 24 months.

In Kestone Integrated Marketing Services Pvt. Ltd., both Integrated Management Services (IMS) and Manpower Management Services (MMS) streams of business continued to do very well during the year.

In CL Media Pvt. Ltd., there were several new marketing alliances with both institutes as well as corporates. The publishing arm of CL Media also continued to function well with increased demand from both CL Educate and GK Publications in FY15.

GK Publications introduced several new titles in FY15 while continuing to launch titles in Hindi as well.

3. Industry Overview and Developments

In India, Education is the key to the task of nationbuilding. It is also a well-accepted fact that providing the right knowledge and skills to the youth can ensure the overall national progress and economic growth. The Indian education system recognizes the role of education in instilling the values of secularism, egalitarianism, respect for democratic traditions and civil liberties and quest for justice.

There is a huge demand for upgradation of education as India is expected to have a surplus of 47 million people in the working age group by 2020. As a result, both the formal education sector (including K-12 and higher education) as well as informal sector (including coaching institutions, pre-schools and vocational institutions) are witnessing rapid growth.^{*}

The market size of Indian education sector is expected to increase to ₹602,410 crs (US\$ 95.80 billion) by FY 2015 on back of strong demand for quality education, according to a report by India Ratings. Indian education sector's market size in FY 2012 was estimated to be ₹ 341,180 crs (US\$ 54.20 billion). The sector grew at a compounded annual growth rate (CAGR) of 16.5 per cent during FY 2005 – FY 2012. Similarly, India's online education market size is expected to grow to US\$ 40 billion by FY 2017 from the present US\$ 20 billion.^{*}

The private education sector was estimated to reach US\$ 70 billion in 2013 and to US\$ 115 billion by 2018, according the Education sector report by Technopak. Realising the fast growth of education sector in India, many private companies are looking for relevant acquisitions and alliances in this space. Major investments are being seen in the areas of pre-schools, private coaching and tutoring, teacher training, the development and provision of multimedia content, educational software development, skill enhancement, IT training and e-learning.^{*}

3a. Overview of key market segments

The Indian test preparation industry has been through a transitional phase during the past few decades; from a single teacher coaching a handful of students in a small room to the current environment of numerous organised players with strong brand equity providing supplementary teaching to a large pool of students via the latest technology. The Indian test preparation industry was estimated at approximately ₹ 245 billion (as of 2013-14); of which the graduate segment accounts for 68 per cent share while the post-graduate, job based and language proficiency segment account for the balance 32 per of the share in the total market size.

The Test Preparatory industry, which grew at a CAGR of 14 per cent during the last eight years, is estimated to grow at a CAGR of 16 per cent during the period 2014-2019. While there are no key initiatives or



regulations announced by the government, the segment is likely to be driven by the shift of the examination structure from Knowledge based testing to Aptitude based testing leading to higher market concentration and increased ability to rapidly scale up the operations.

The Vocational Training segment is expected to grow at a CAGR of 24% and reach a market size of at least \$ 4 bn. Almost ~8 Mn people were estimated to be trained in FY14 alone under various vocational training schemes. This number is estimated to grow to ~21 Mn in FY19. The key growth drivers for this segment being increase in working population and labour force, high dropout rates, lack of job readiness among graduates, high demand for courses in IT, retail, BFSI, aviation, English and lack of supply capacity to train. The govt. both at the central and state has launched many initiatives and programmes. The Central Govt. has established the National Skill Development Centre (NSDC) with a mandate to skill 150 mn people as a part of the Government's overall plan to train 500 mn people by 2022.

The Indian book publishing industry is estimated to be of a market size of ~\$ 3 bn. in FY14. It is large and fragmented with around 19,000 publishers publishing more than 100,000 titles a year. However, only around 12,500 publishers have ISBNs (International Standard Book Numbers), and the rest publish books without ISBNs. English and Hindi books account for almost 50 per cent of the books published in India while regional languages account for the rest. Infact, India is the third largest English language publisher in the world (after USA and UK). This industry is estimated to 10-11 per cent over the next 5 years to reach \$ 4.8 bn. by 2018-19. Increase in literacy rates and education levels, rising incomes, development of leisure reading habit are the factors that are most likely to drive this growth.

India has the world's largest and growing K-12 education population. The K-12 education segment is estimated to grow at a CAGR of 14% to reach the market size of \$ 34 bn. The Indian K-12 education segment is marred with an inefficient public school system resulting in a parental preference of the more expensive private education. The Govt. has, over the years, introduced many policies and regulations like Right to Education Act (RTE Act) to remove the inequalities in the K-12 segment and provide opportunities to all students. The govt. has already announced the establishment of 6,000 high quality model schools, about 2,500 of these would be through PPP model.

4. Overview of Our Company

We were incorporated in 1996 primarily to provide educational and training services. We are India's leading education provider serving 80,000 plus students annually and operate in four business segments namely: (i) test preparation services; (ii) vocational training; (iii) education content and publishing; and (iv) operating kindergarten to grade 12 ("K-12") schools.

The training and education services are conducted through a network of Company operated and franchisee centers across 200 plus locations spread over 100 plus cities and 22 states in India.

Our Company's key strengths being:

- -A diversified education services company with pan-India presence
- Highly attractive industry with long-term growth drivers
- -Leading courses in aptitude based test preparation in India



- -Strong brand equity built through consistent innovation, superior student outcomes and brand experience
- -Track record of successful inorganic growth
- Professionally qualified, experienced and entrepreneurial management team, quality human capital and Robust Governance Structure

5. Subsidiaries

Our Company has several subsidiaries to carry out activities for various streams of education and other educational training areas. A brief profile of our subsidiaries is given hereunder:

5a. Kestone Integrated Marketing Services Private Limited (Kestone)

Our Company had acquired Kestone on 1st Day of April, 2008 and it has since been a wholly owned subsidiary. Our Company had acquired Kestone to establish a relationship with leading corporates and have been using Kestone's corporate client list as a platform to provide vocational training services. Kestone focuses largely on the IT/ITES and Telecom sectors to provide a variety of manpower and CRM solutions. Kestone offers two types of corporate services:

Integrated Marketing Services ("IMS"): Various marketing services through organizing various marketing events/ product launches throughout the country to help deliver the desired messages to customers, partners (dealers and vendors).

Managed Manpower Services ("MMS"): Kestone recruits manpower and trains them as per the requirements of the corporate clients across a variety of client processes including CRM initiatives. These people are offered jobs from corporates at the start of the training, subject to these people clearing the training. Post training, this manpower is then outsourced to corporate clients.

The business has shown extremely robust growth not only in top line but also in its bottom line. The top line has increased from about ₹ 337.9 Mn in FY11 to about ₹ 1,013.0 Mn in FY15, thus reflecting an almost 200% increase in last five years.

5a.1. Kestone Asia Hub PTE. Ltd., Singapore (previously known as 'Career Launcher Asia Educational Hub PTE. Ltd.', Singapore) - an indirect subsidiary of CL Educate Limited

Kestone Asia Hub Pte. Ltd., a subsidiary company of Kestone, and hence an indirect subsidiary of CL was incorporated in the year 2008. The Company is involved in the same businesses as Kestone ("Holding Company") viz Integrated Marketing Services (IMS) and Managed Manpower Services (MMS) catering to both inland and overseas clients and customers.

5b. CL Media Limited (CLM)

CL Media, as a subsidiary of CL, was incorporated in February 2008. CL holds 100% equity in this company. The company has been incorporated with an object to maximizing monetization of CL IP Assets, developing new products and education pedagogies and experiment to impart education through various digital and electronic media.

The company also has a publishing arm that provides all the study material to be circulated among the test prep students of CL Educate as well as publishes all the titles that are sold in the retail market through our other distribution subsidiary GK Publications.



The total income of CL Media was ₹ 301.08 Mn in FY 2015 as against ₹ 288.97 Mn in FY 2014 thereby increasing by almost 4.2% over the previous year.

5c. Career Launcher Education Infrastructure and Services Limited (CLEIS)

CLEIS is a subsidiary of CL incorporated in the year 2005. CL currently holds about 98% in this company. The company is in the business of promoting educational activities by providing Trade Mark License, and Education soft skills for K-12 schools run under the purview of Nalanda Foundation Trust. This company owns the brand names "Indus World School" and "Ananda".

As on March 2015, CLEIS operates 10 K-12 schools across India under the IWS brand of which two K-12 schools are owned, six schools are operated through an infrastructure partnership model and another two schools are operated using an educational partnership model.

5c.1. Career Launcher Infrastructure Private Limited (CLIP)

CLIP, a wholly owned subsidiary of CLEIS, and hence a subsidiary of CL was incorporated in the year 2008. The company is in the business of promoting educational activities by providing Infrastructure facilities for K-12 schools.

5d. GK Publications Private Limited (GKP)

GK Publications Private Limited became a subsidiary of CL Educate Limited on 12th November, 2011. As on date, CL holds 100% stake in the Company.

5e. CL Higher Educational Services Private Limited (CLHES)

CL Higher Educational Services Private Limited became a 65.76% subsidiary of CL Educate Limited on 10th August, 2011. There being no operations in this company as on 31st March 2015, or before or after this date, the Board of CL Educate Ltd. has, at its meeting held on May 13, 2015, approved of the voluntary winding up of this Company. The Company has taken up the Fast Track Exit Mode (FTE), prescribed by the Ministry of Corporate Affairs under the provisions of Section 560 of the Companies Act, 1956 and necessary follow up actions are being taken.

Changes in the status of subsidiaries:

Pursuant to Section 129(3) of the Companies Act, 2013 read with Rule 5 of the Companies (Accounts) Rules, 2014, the statement containing salient features of the financial statements of the Company's Subsidiaries', Associates' and Joint Ventures (in Form AOC-1) is attached to the financial statements and this report as **Annexure-I**.

6. Equity Investment in Subsidiaries

As on 31st March, 2015 the Company's holding in its various subsidiaries was as follows:

a) 9248053 Equity Shares of ₹ 10 each comprising
 of 97.94% Equity Capital in Career Launcher
 Education Infrastructure and Services Limited;

b) 10,000 Equity Shares of ₹ 10 each comprising of
 100% Equity Capital in CL Media Private Limited;

c) 1,000,000 Equity Shares of ₹ 10 each comprising
 of 100% Equity Capital in Kestone Integrated
 Marketing Services Private Limited;

d) 190,000 Equity Shares of ₹ 10 each comprising of
 100% Equity Capital in GK Publications Private
 Limited;

e) 6,576 Equity Shares of ₹ 10 each comprising of
 65.76% Equity Capital in CL Higher Educational
 Services Private Limited.



7. Management's discussion and analysis

Overview

We are a diversified provider of educational products, services, content and infrastructure in India, with a presence across the education value chain. We commenced operations in 1996 as a provider of MBA test preparation courses and since commencement of operations, we have diversified our operations across four segments across the education value chain: test preparation and training, generally referred to as test prep, conducted under the widely-recognized brand, 'Career Launcher'; publishing and content development, conducted under the brand, 'GK Publications'; K-12 schools operated under the brand, 'Indus World Schools', with 10 schools across India; and vocational training programs implemented by us under Government schemes in various States across India, as well as recruitment, training and event management services for corporates.

Under the umbrella of our Career Launcher test prep courses, we offer leading test prep courses for MBA, Civil Services and Law. For fiscal 2015, we had 78,093 enrolments in our test prep segment across a network of 165 test prep centers in 94 cities throughout India, with 53 owned centers, and 112 centers operated under a partnership model. Our students have established a strong success record for us, across our test prep business. For instance, 67 of our students secured ranks in the top 100 successful candidates in the CLAT examination held in May 2014.

With our acquisition of the GK Publications business in November 2011, we believe that we have an established brand in the publishing and content development business, in particular, a brand that has built a reputation for publishing niche test prep books, guides, and question banks for popular professional and entrance examinations in India. During the year ended March 31, 2015, we had released 1,306 titles and had sold over 1.1 million copies under the brand GK Publications.

We also provide infrastructure, educational services and license our 'Indus World Schools' brand to 10 K-12 schools across India. As on March 31, 2015, almost 3,000 students were enrolled in the Indus World Schools across the States of Punjab, Delhi NCR, Madhya Pradesh, Chhattisgarh, Maharashtra and Haryana.

In the vocational training segment, we had an aggregate of 6,800 enrolments in our training programs under project tenders issued by the Central and various State Governments, during fiscal 2015, across the States of Gujarat, Rajasthan, Jharkhand, Chhattisgarh, Madhya Pradesh and Uttar Pradesh. With the Government of India and other State Governments promoting private participation in their drive for skill development in India, including through the Prime Minister's National Policy of Skill Development seeking to train 500 million people in India by 2022, we believe that there is a significant growth opportunity in the vocational training segment. In addition, we undertake certain recruitment, training and event management services for corporates from time to time, through our Subsidiary, Kestone, which, we believe, enables us to build relationships with corporates and drives our placement programs for enrolments in our vocational training programs.

7a. Industry Overview and Developments

In India, Education is the key to the task of nationbuilding. It is also a well-accepted fact that providing



the right knowledge and skills to the youth can ensure the overall national progress and economic growth. The Indian education system recognizes the role of education in instilling the values of secularism, egalitarianism, respect for democratic traditions and civil liberties and quest for justice.

There is a huge demand for upgradation of education as India is expected to have a surplus of 47 million people in the working age group by 2020. As a result, both the formal education sector (including K-12 and higher education) as well as informal sector (including coaching institutions, pre-schools and vocational institutions) are witnessing rapid growth.*

The market size of Indian education sector is expected to increase to ₹602,410 crs (US\$ 95.80 billion) by FY 2015 on back of strong demand for quality education, according to a report by India Ratings. Indian education sector's market size in FY 2012 was estimated to be ₹341,180 crs (US\$ 54.20 billion). The sector grew at a compounded annual growth rate (CAGR) of 16.5 per cent during FY 2005 – FY 2012. Similarly, India's online education market size is expected to grow to US\$ 40 billion by FY 2017 from the present US\$ 20 billion.*

The private education sector was estimated to reach US\$ 70 billion in 2013 and to US\$ 115 billion by 2018, according the Education sector report by Technopak. Realising the fast growth of education sector in India, many private companies are looking for relevant acquisitions and alliances in this space. Major investments are being seen in the areas of preschools, private coaching and tutoring, teacher training, the development and provision of multimedia content, educational software development, skill enhancement, IT training and e-learning.^{*}

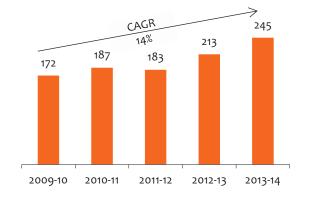
Overview of key market segments

7a.1. Test Preparation

The Indian test preparation industry has been through a transitional phase during the past few decades; from a single teacher coaching a handful of students in a small room to the current environment of numerous organized players with strong brand equity providing supplementary teaching to a large pool of students via the latest technology. The Indian test preparation industry was estimated at approximately ₹ 245 billion (as of 2013-14); of which the graduate segment accounts for 68 per cent share while the post-graduate, job based and language proficiency segment account for the balance 32 per of the share in the total market size.

Indian test preparatory market to grow at a CAGR of 16 per cent till 2018-19

The Test Preparatory industry, which grew at a CAGR of 14% during the last eight years, is estimated to grow at a CAGR of 16% during the period 2014-2019. While there are no key initiatives or regulations announced by the government, the segment is likely to be driven by the shift of the examination structure from Knowledge based testing to Aptitude based testing leading to higher market concentration and increased ability to rapidly scale up the operations.

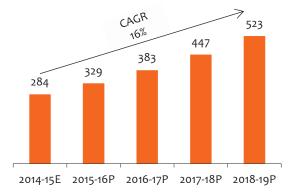


Note: E: Estimated; P: Projected Source: Industry sources and CRISIL Research



Structural changes in Indian economy such as increase in disposable income, increase in number of nuclear families, increase in spend on education along with other factors such as improvement in the Gross Enrolment Ratios (GERs) across schools and peer pressure for high grades in the Indian education system are the major demand drivers of the Indian test preparation industry.

In conjunction to these factors driving growth, the test preparatory industry is a low capital intensive industry and has attracted huge entrepreneurial interest. Several alumni of reputed institutes like IITs and IIMs themselves have ventured into this business segment.



Note: E: Estimated; P: Projected Source: Industry sources and CRISIL Research

Demand drivers of the test preparation market

The major demand drivers for the test preparation industry can be classified under the following parameters:

- Demographic drivers
- Infrastructure Bottlenecks
- Social parameters

Demographic drivers

Over the years, the transition of households
 from lower income to higher income bracket has

also resulted in an increase in per capital spend on education, especially in the urban areas.

 Growing number of nuclear families and the cultural change of both parents being employed has increased the dependence of parents and students on coaching classes for educational guidance and supervision.

 Improving GER (Gross Enrollment Ratio) across schools in the country has expanded the addressable market competing for limited seats in top institutes and universities in the country

Infrastructure bottlenecks

– Limited numbers of good quality educational institutes in the Indian education system have played a key role in the growth of the test preparation industry. While the number of students passing out of the education system has increased exponentially y-o-y, there are still limited institutes offering quality education. This has resulted in increasing number of students chasing limited seats for their undergraduate and post graduate courses.

A bigger issue is the sizeable skill gap between an educated candidate and an employable candidate. Since the Indian formal education system continues to lay stress on theoretical knowledge rather than practical knowledge, more and more students are opting for higher education courses to improve their chances of gainful employment. This has resulted in a growing competition among students to get into premier schools/ colleges leading to an increased dependence on the test preparatory classes.

Social parameters

 An important growth driver is the peer pressure faced by the students when selecting their



under-graduate or post-graduate streams. Lack of proper guidance often results in students pursuing similar courses chosen by their fellow classmates and friends. Also, students start taking help in their studies at an early age which results in a continued dependence even in their graduation and postgraduation courses.

Competitive Market Assessment

Indian test preparatory industry is dominated by private players, both large and small. Typically, the bigger players in this segment enjoy a better brand equity thanks to their vintage and promoter background. Such players are also able to scale up their operations, mostly via the franchising route. Consequently, the number of students coached annually is far higher for the larger players as they have a much stronger penetration across states and cities as compared to the regional or local players.

| Player | Students Trained | No of Centers | Geographical Reach | Sectors Covered |
|--------------------|---------------------|------------------|-----------------------|---|
| Career Launcher | 80,000 | 165 | Pan India | Entrance Test, K-12, Vocational |
| IMS | 50,000 | 75 | Pan India | Entrance Test, Vocational, Higher Education |
| T.I.M.E. | 175,000 | 150 | Pan India | Entrance Test |
| FIITJEE | 55,000 | 61 | Pan India | Entrance Test |
| Aakash | 80,000 | 100 | Pan India | Entrance Test |

7a.2. Vocational Training and Education

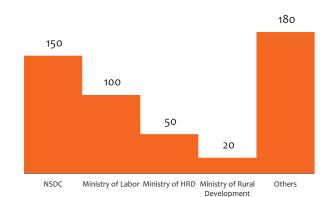
The Vocational Training segment is expected to grow at a CAGR of 24% and reach a market size of at least \$ 4 bn. Almost ~8 Mn people were estimated to be trained in FY14 alone under various vocational training schemes. This number is estimated to grow

to ~21 Mn in FY19. The key growth drivers for this segment being increase in working population and labor force, high dropout rates, lack of job readiness among graduates, high demand for courses in IT, retail, BFSI, aviation, English and lack of supply capacity to train. The govt. both at the central and state has launched many initiatives and programs.

Government targets to skill 500 million people by 2022

The increase in the workforce indicates a rich demographic dividend for India. But in order to reap the benefits of the rich demographic dividend, people need to be equipped with skills that are required by the industry.

Realizing the importance of developing skills, the government adopted the national skill development policy in 2009, aimed at providing skills to 500 million people by 2022.



Break up of Government's 500 million targets by 2022

The Ministry of Rural Development restructured the Swarnjayanti Gram Swarozgar Yojana (SGSY) into the National Rural Livelihoods Mission (NRLM) in June 2011 for the reduction of poverty and to achieve the Millennium Development goals by 2015. The SGSY was the Ministry of Rural Development's flagship program, launched in 1999, with the aim to



provide sustainable income to below poverty line rural households.

The NRLM aims to create platforms for the rural poor in order to help them increase their household incomes via improved access to financial services and vocational training. It has a target of reach out to and support 70 million poor households across 600 districts of the country. The central objective of the Mission is to "establish efficient and effective institutional platforms of the rural poor that enable them to increase household incomes through livelihood enhancements and improved access to financial and public services" (Aajeevika-National Rural Livelihoods Mission Annual report 2012-13).

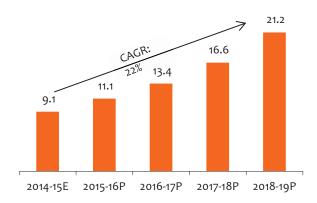
The NRLM works by mobilizing poor rural households into self help groups (SHG). These SHGs are then federated into village level, sub district level and finally district level federations. The NRLM also supports grants to SHGs and their federations to help the rural households to start new livelihoods/skills or improve existing onesparticularly in the agriculture and allied sectors like crops, livestock/dairying and inland fisheries (NRLM trained around 04 million people in 2011).

Market Assessment of Vocational Education

Vocational training programs (volumes) to grow by 22% annually between 2013-14 and 2018-19

Around 7-8 million people are estimated to have been trained under various vocational training schemes in 2013-14. According to CRISIL report, the vocational training market will grow at 22 per cent between 2013-14 and 2018-19 in volume terms from 9.1 million people expected to be trained in 2014-15 to 21.2 million people expected to be trained in 2018-19.

Growth in skilled manpower (2013-14 to 2018-19)



Source: CRISIL Research

Growth Drivers for Vocational Education in India

1. Increase in the working age population and the labor force

According to the census the total population in the country has grown from 1 billion in 2001 to 1.2 billion in 2011, while the share of the workforce in the total population has increased from 59 per cent in 2001 to 62 per cent during the same period.

According to CRISIL report around 11-12 million people will be added to the workforce annually over the next 5 years. After taking into account the proportion of the workforce that will opt for higher education and those who choose not to work, 6-7 million people will join the labor force annually over the next five years, of which, a majority will be unskilled. This presents a huge opportunity for vocational training

2. High drop-out rates in secondary school

More than 25% of students dropped out of school in India in 2010-11. In the same year, nearly 40% of students dropped out of school by the time they reached class IX and nearly 50 per cent of the students had dropped out by the time they reach class XI. These school drop outs add to the unskilled



labor force and have to settle for low paying jobs or no jobs, while the industry faces a shortage of skilled workers. Vocational training can play a major role in bridging the gap between the supply and demand of skilled labor

3. Government focus on the vocational training space

The government has taken several initiatives to promote skill development or vocational training in the country. The ITI/ITCs being run by the Ministry of Labor and Welfare, the polytechnics, NIOS and the Vocationalisation of Secondary Education scheme being run by the Ministry of Human Resource Development are points in the case.

2009 – Government adopted National Skill Development Policy which targets to skill 500million people by 2022

2014 – Government has created a new Ministry of Skill Development and Entrepreneurship to facilitate skilling of 500 million people

2015 – Government launcher National Skill Development mission

4. Formal education systems restricted to theoretical knowledge

A large proportion of schools and colleges focus mainly only on theoretical knowledge. Due to lack of practical training, there is sometimes a mismatch in demand supply for vocationally skilled manpower. Vocational Training will help to bridge this gap to a large extent.

Competitive Landscape of Vocational Education

Although there are many private players in the

vocational training space, in terms of capacities the public sector or the government sector is dominant. Currently, vocational training is mostly imparted via various programs under the Ministry of Labor and Employment and the Ministry of Human Resource Development.

Very few players like NIIT and Aptech have been in the business since a long time. The participation of private players has been increasing since the setting up of NSDC, which provides soft loans and tax holidays to private players for setting up vocational training institutes.

| Player | Students Trained | No of Centers | Geographi cal Reach | Sectors Covered |
|----------------------------|---------------------------|------------------|--------------------------------|---|
| Aptech | 2,00,000 - 2,50,000 | 264 | 25 States | IT-ITeS, Finance & Accounting |
| Aspire Human Capital | 2,000 – 2,500 | 10 | 8 States, Nepal & Bhutan | English, Soft Skills, Robotics |
| Career Launcher | 5,000 – 6,000 | 12-14 | 5 States | IT-ITeS, BFSI, FMCG, ITI |
| Centum Learning | 2,00,000 | 469 | 23 States | Corporate Training, Vocational |
| Pratham Institute | 20,000 – 25,000 | 41 | 16 States | Hospitality, Construction, Automotive, Tailoring, Driving |

Source: CRISIL Research

7a.3. Publishing Industry

The Indian book publishing industry is large and fragmented with around 19,000 publishers publishing more than 100,000 titles a year. However, only around 12,500 publishers have ISBNs (International Standard Book Numbers), and the rest publish books without ISBNs. English and Hindi books account for almost 50% of the books



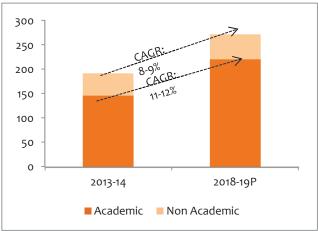
published in India while regional languages account for the rest.

Market Sizing of Publishing Industry

According to CRISIL report, revenues from the publishing industry stood at Rs 174 billion in 2013-14. While the Academic segment is the largest at Rs 135 billion and a share of 78% cent , the Non Academic segment accounts for the remaining at Rs 39 billion.

This industry is estimated to 10-11% over the next 5 years to reach ₹ 287 bn. by 2018-19. Increase in literacy rates and education levels, rising incomes, development of leisure reading habit are the factors that are most likely to drive this growth.

Growth in the book publishing industry (2013-14 to 2018-19)

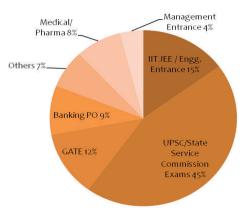


Source: CRISIL Research

Test prep segment to grow strongest at 15%

Driven by the increase in the number of students opting for technical and professional courses on account of better employment prospects, Test Prep segment is expected increase and almost double from Rs 7.7 billion in 2013-14 to Rs 15.6 billion in 2018-19. For instance, after 4 new IITs are expected to commence admissions in AY 2016-17, the demand for JEE coaching has increased substantially. The attraction towards government jobs will continue to pull students to appear for civil service exams (both UPSC and State) and this category will continue to experience strong growth.

Share of segments in test prep book publishing



Source: CRISIL Research

Competitive Landscape of Publishing Industry

Fragmented industry- Intense competition

The publishing industry in India is extremely fragmented with 19,000 publishers. A majority of these publishers are family run businesses with revenues of less than Rs 1 billion. Even key international and national publishers have less than 5% market share. Consequently, competition in this industry is very high.

Presence of Multinational Companies (MNCs)

With 100% FDI being permitted in non- news publishing, most of the top international publishing houses have subsidiaries in India.

Segment-wise competition



School segment: The largest publishers in the school segment are government based text book publishers like NCERT and SCERT. Among private players, this segment is dominated by a few national publishers like S Chand, Ratna Sagar, Orient Blackswan, Navneet etc and a large number of regional publishers. MNCs mainly present books for the CBSE, ICSE, IB and IGSCE board. Key MNCs in the school segment are MacMillan, Wiley, McGraw Hill, Pearson, Cengage Learning etc.

Higher Education segment: The Science and Technology segment is dominated by Indian players like Himalaya, Techmax, CBS and MNCs like McGraw Hill, Wiley, Pearson, Prentice Hall etc. For medical books the key Indian player is Jaypee Brothers, while key MNCs are Elsiever, Wolters Kluwer, Springer etc. The books for general streams (Arts, Science, Commerce) are dominated by regional players.

Test Prep segment: In this segment too, there is a mix of both MNCs like Cengage, Wiley, Pearson, McGraw Hill and Indian national and regional players like Himalaya, GK Publications etc

Threat from digitization of books

While for the academic segment (which accounts for 78% of the industry), the threat of users switching to digital formats like e-books is low. This is on account of the costs associated with procuring hardware (e-book readers) is high as well as the low internet penetration in our country. However, academic publishers are supplementing their book content with multimedia, videos, e-books for elite schools. On the other hand, Non- academic segment faces the threat of slower revenue growth as e-book adoption increases as they are priced cheaper than paper-backs.

Competition from second-hand books

The market for academic books is marked by a significant presence of second hand books in India. Students who get promoted sell their books to small retail book shops, who in turn sell these books at a steep discount to new books. However, when the syllabus gets revised for a particular course, the second hand books market for that segment gets dormant for a few initial years leading to increased demand for new books during that period.

7a.4. K-12 Industry

The K-12 education structure in India can be classified on the basis of

- On the basis of management
- On the basis of level of education
- On the basis of board of affiliation

Market Sizing of K-12 Industry

Student's enrolment likely to reach 285 million students in 2018-19

India has the world's largest and growing K-12 education population. The K-12 education segment is estimated to grow at a CAGR of 14% to reach the market size of ₹ 2,108 bn. Students enrollments were estimated at 263 million for FY15 which are expected to rise to 285 million by FY19.



Students Enrollments (Mn)



Source: CRISIL Research

The gross enrolment ratio (GER) of K 12 in India stood at 75.5% in 11-12. It is expected to reach 90% in 2018-19 driven by factors like government initiatives through various policies (Sarva Shiksha Abhiyan, Mid-Day meal scheme, Rashtriya Madhyamik Shiksha Abhiyan and RTE act), rising demand for education and the entry of new private players in the segment. The govt. has already announced the establishment of 6,000 high quality model schools, about 2,500 of these would be through PPP model.

Over half of K-12 students to be enrolled in private institutions by 2018-19

It is expected that the number of institutions imparting K-12 education to grow to nearly 1.8 million schools in 2018-19 from 1.6 million schools in 2011-12 driven by continued government focus and entry/expansions by private players. Private players are looking at expanding /entering in the K-12 education space to cater to the increase in demand with the rising urbanization, disposable incomes etc

It is expected that the share of private K-12 institutions to gradually rise to 31% in 2018-19 from 25% in 2008-09. This can also be attributed to the higher estimated enrolments per institution in

private schools (255 in 2012-13) as against enrolments in public schools (115 in 2012-13).

Growth Drivers of K-12 Industry

The K-12 segment offers great potential for private players looking to enter the education sector given the rising need for quality education, increasing government spend on elementary education and the adoption of a public-private partnership model to facilitate access to school education across the country

- 1. Rising Urbanization
- 2. Rising disposable incomes

3. Increase in demand for quality education, better infrastructure facilities, contemporary teaching methodologies

4. Government initiatives

Industry Regulations of K-12 Industry

Institutional and Regulatory Framework

K-12 education in the country is regulated entirely at the state level and hence regulation differs at every state. Schools established by or funded by state governments are regulated through state level boards for secondary (and higher secondary) education and the education departments of the respective states. Currently, schools that are fully self-financed (privately owned and fully unaided by central or state government agencies) are relatively less regulated as compared to government schools which are funded by the central or state government.

The state government regulates education through the Board of Secondary and Higher Secondary Education for schools owned by the state or affiliated to the state board. Central government



schools affiliated to Central Board of Secondary Education (CBSE) will be regulated by CBSE and schools affiliated to Indian Certificate of Secondary Education (ICSE) by that board.

Affiliation with a board is a voluntary decision for schools, except when the school is fully or partly aided by the state government; in that case, the school has no choice but to affiliate with the respective state board.

The regulatory body functions are:

- Granting affiliations to new schools
- Administering grade 10 and grade 12 examinations on a state-wide basis
- Framing rules for school administration and ensuring compliance
- Preparation of the curricula and syllabi
- Teacher training and staff development
- Providing grants for educational research

Government policy on education and key initiatives

Sarva Shiksha Abhiyan (SSA) was launched since 2000-01 to promote and provide universal access to elementary education, remove gender and social gaps with regards to imparting school education and improve the quality of learning. The scheme also seeks to facilitate opening of new schools; provide inclusive education to children with special needs; create alternative schooling facilities for outof- school children, among others. The scheme is also key to promoting education of the girl child and computer-aided learning.

Mid-day Meal Schemes - It seeks to incentivize and enhance school attendance and also improve nutritional levels among children (especially in grades I-V) from the economically weaker sections For secondary schooling, the government launched a separate scheme known as the **Rashtriya Madhyamik Shiksha Abhiyan (RMSA)** in 2009 to enhance access to secondary education and also to improve the quality of education imparted. The scheme also compulsorily ensures that all secondary schools follow the prescribed norms on eliminating gender, socio-economic and disability barriers.

Right to Education (RTE) Act: The RTE Act was launched in 2009 to provide free and compulsory education to children aged 6-14 and the right is applicable until the completion of elementary education. The Act also notifies all private - aided and unaided - schools to reserve 25% of the available seats for children from economically weaker sections (EWS) of the society

Competitive Landscape of K-12 Industry

| | No of | | Segmen | ts | |
|-----------------------------|---------|----------------|--------------|--------------|-------|
| Players | Schools | Pre- School | Primary | Secondary | Board |
| Bhartiya Vidya Bhavan | 112 | \checkmark | \checkmark | \checkmark | CBSE |
| Billabong High | 57 | × | \checkmark | \checkmark | ICSE |
| Gadson Elementary | 85 | × | \checkmark | \checkmark | CBSE |
| Indus World School | 10 | \checkmark | \checkmark | \checkmark | CBSE |
| Ryan International | 65 | × | \checkmark | \checkmark | CBSE |
| The Millennium School | 17 | \checkmark | \checkmark | \checkmark | CBSE |

7b. Financial Condition

7b.1. Sources of Funds



1. Share Capital

We have only one class of shares – equity shares of par value of ₹ 10/- each with equal voting rights as against three classes of shares i.e. Equity shares (Class-I), Compulsorily convertible 0.01% noncumulative preference shares (CCPS) (Class -II) and Optionally convertible 0.01% non-cumulative preference shares (OCPS) (Class- III)], having a par value of ₹ 10 per share the previous year.

Our authorized share capital has increased to $\overline{\mathbf{x}}$ 160 Mn from $\overline{\mathbf{x}}$ 130 Mn in the previous year, divided into 16 Mn equity shares of $\overline{\mathbf{x}}$ 10/- each. The issued, subscribed and fully paid-up capital stood at $\overline{\mathbf{x}}$ 116.45 Mn as at March 31, 2015 compared to $\overline{\mathbf{x}}$ 99.18 Mn as at March 31, 2014.

During the year, pursuant to a Share Subscription and Amendment Agreement dated August 12, 2014 between the Company, individual promoters and a shareholder GPE (India) Limited, Mauritius the Company has issued 467,293 equity shares of \gtrless 10 each at a price of \gtrless 590 per share to GPE (India) Limited, Mauritius in two tranches of 230,000 equity shares and 237,293 equity shares on September 05, 2014 and September 16, 2014 respectively.

During the year, pursuant to the Share Subscription Agreement dated September 05, 2014 between the Company, individual promoters and a shareholder Housing Development Finance Corporation Limited (HDFC Limited), the Company has issued 594,233 equity shares of \mathcal{T} 10 each at a price of \mathcal{T} 590 per share to HDFC Limited on September 05, 2014.

The Board of Directors of the Company at its meeting held on August 11, 2014 proposed a scheme wherein eligible domestic shareholders of a subsidiary company Career Launcher Education and Infrastructure Services ("CLEIS Investor") holding equity shares of CLEIS were given a "share swap option" to swap shares of CLEIS with shares of CL Educate Limited at an agreed share swap ratio. This share swap option was proposed with an objective to consolidate company's shareholding in CLEIS.

Pursuant to such share option swap, the Board of Directors of the Company at its meeting held on September 05, 2014 approved to allot 1 equity share of the Company of ₹ 10 each, for 2.10 equity shares of CLEIS held by the eligible CLEIS investors subject to adjustment and rounding up. Such swap ratio has been determined in accordance with the Relative Valuation Report obtained by the Company from a Category-1 Merchant Banker.

Pursuant to the resolutions passed by the Board of directors at its meetings held on August 11 and September 05, 2014 and pursuant to the shareholders' approval to the scheme at the Annual General Meeting of the Company held on September 05, 2014, the Company issued 904,139 equity shares of \gtrless 10 each at an effective price of \gtrless 590 to CLEIS investors in lieu of 1,898,684 shares of CLEIS. Consequent to share swap, the Company now holds 97.99% shares in CLEIS as against 57.55% shares prior to the share swap.

The Company has acquired third and last tranche of shares in GKP by payment of cash consideration and balance consideration amounting ₹ 13,856,863 is settled by issue of 23,486 equity shares at the price of ₹ 590 per share.

2. Reserves and Surplus



Securities Premium Account

On account of the scheme of share swap between CLEIS and our company as well because of the CCPS and OCPS conversion during the year, the amount of share premium on standalone basis increased from ₹ 693.7 million in fiscal 2014 to 1,845.5 million in fiscal 2015 and the amount of share premium on consolidated basis increased from ₹ 913.4 million in fiscal 2014 to 1,845.6 million in fiscal 2015.

Class-II shares-CCPS conversion reserve

On a standalone basis and a consolidated basis, the balance as at March 31, 2015 reduced to Nil given the amount was transferred to share premium on account of CCPS conversion.

Class-III shares-OCPS conversion reserve

On a standalone basis and a consolidated basis, the balance as at March 31, 2015 reduced to Nil given the amount was transferred to share premium on account of OCPS conversion.

Capital Reserve

On a standalone basis and a consolidated basis, the balance as at March 31, 2015 amounted to $\stackrel{?}{\stackrel{?}{\quad}}$ 0.02 million, which is the same as the previous year.

General Reserve

On a standalone basis and a consolidated basis, the balance as at March 31, 2015 amounted to ₹ 5.8 million, which is the same as the previous year.

Surplus

On a standalone basis, the balance retained in the Surplus as at March 31, 2015 is $\stackrel{?}{=}$ 354.4 million after providing for the adjusted depreciation of $\stackrel{?}{=}$ 7.1 million.

On a consolidated basis, the balance retained in the Surplus as at March 31, 2015 is ₹ 70.95 million after providing for adjustment on account of change in minority interest.

Shareholders' Funds - Standalone

The total shareholders' funds increased to ₹ 2,338.5 million as at March 31, 2015 from ₹ 1,112.31 as at March 31, 2014.

Shareholders' Funds - Consolidated

The total shareholders' funds increased to $\stackrel{\textbf{F}}{=}$ 2,078 million as at March 31, 2015 from $\stackrel{\textbf{F}}{=}$ 1,487.5 as at March 31, 2014.

3. Liabilities

Long term Borrowings

On a standalone basis, the borrowings have increased from ₹ 18.88 million as at March 31, 2014 to ₹ 44. 96 million as March 31, 2015 primarily due to the increase in the financial credit limits with Kotak Mahindra bank under various term loans and overdrafts have been availed at different times during the current and previous year.

On a consolidated basis, the borrowings have increased from ₹ 235.02 million as at March 31, 2014 to ₹ 249.0 million as March 31, 2015 primarily due to the increase in the financial credit limits with Kotak Mahindra bank under various term loans and overdrafts have been availed at different times during the current and previous year.

Short term Borrowings



On a standalone basis, the borrowings have decreased from ₹ 240.7 million as at March 31, 2014 to ₹ 236.5 million as March 31, 2015 primarily due to the lower usage of the cash credit limit extended by Kotak Mahindra bank.

On a consolidated basis, the borrowings have decreased from ₹ 340.8 million as at March 31, 2014 to ₹ 309.4 million as March 31, 2015 primarily due to the lower usage of the cash credit limit extended by Kotak Mahindra bank.

Trade Payables

On a standalone basis, the trade payables have increased from ₹ 146.5 million as at March 31, 2014 to ₹ 228.2 million as March 31, 2015.

On a consolidated basis, the trade payables have increased from ₹ 169.9 million as at March 31, 2014 to ₹ 200.2 million as March 31, 2015.

Other Current Liabilities

Other Current liabilities include current maturity of long term borrowings, interest accrued but not due, unearned revenue, advances from customers, payables for expenses, employee related payables, etc.

On a standalone basis, the other current liabilities have increased from ₹ 253.9 million as at March 31, 2014 to ₹ 311.0 million as March 31, 2015.

On a consolidated basis, the other current liabilities have increased from ₹ 405.1 million as at March 31, 2014 to ₹ 478.1 million as March 31, 2015.

Deferred tax assets/ liabilities

| | (Figures in ₹Mn) |
|------------|------------------|
| Standalone | Consolidated |

| | FY 2015 | FY 2014 | FY 2015 | FY 2014 |
|-------------------------------------|---------|---------|---------|------------|
| Deferred Tax assets, net | - | - | 3.3 | 1.6 |
| Deferred Tax liabilities, net | 18.1 | 13.2 | 18.5 | 23.3 |

The deferred tax assets primarily comprise deferred taxes on gratuity, leave benefits, bonus, doubtful supplier advances and unrealised foreign exchange loss. We assess the likelihood that our deferred tax assets will be recovered from the future taxable income.

The deferred tax liabilities primarily comprise deferred taxes on account of depreciation. We assess the likelihood that our deferred tax liabilities will be adjusted from the future taxable income.

Deferred tax assets and deferred tax liabilities have been offset wherever the Company have a legally enforceable right to set off current income tax assets against current income tax liabilities relate to the income taxes levied by the same taxation authority.

Provisions

Provisions include provisions for gratuity and provisions for leave encashment. Such provisions are towards our liability to pay our employees for the unavailed leave.(*Figures in* \mathcal{F} *Mn*)

| | Stand | alone | Consolio | dated |
|------------------|---------|---------|----------|------------|
| | FY 2015 | FY 2014 | FY 2015 | FY 2014 |
| LT Provisions | 19.4 | 13.6 | 29.1 | 20.4 |
| ST Provisions | 0.5 | 0.5 | 25.0 | 25.7 |

7b.2. Application of Funds

1. Fixed Assets



Additions to gross block - standalone

During the year, we capitalized ₹ 76.49 million to our gross block comprising ₹ 36.56 million for investment in computers, ₹ 22.90 million for content development and the balance ₹ 17.04 million for investment in Plant & machinery, Furniture & fixtures and office equipment among others.

During the previous year, we capitalized ₹ 13.03 million to our gross block comprising mainly investment in computers, content development Plant & machinery, Furniture & fixtures and office equipment, among others.

Additions to gross block - consolidated

During the year, we capitalized $\overline{\mathbf{x}}$ 137.02 million to our gross block comprising $\overline{\mathbf{x}}$ 56.86 million for investment in computers, $\overline{\mathbf{x}}$ 20.5 million to content development, $\overline{\mathbf{x}}$ 16.21 million for investment in furniture and fixtures, $\overline{\mathbf{x}}$ 15 million to computer software, $\overline{\mathbf{x}}$ 12.31 million in office equipment and the balance for investment in Plant & machinery, leasehold improvement and vehicles.

During the previous year, we capitalized ₹ 20.88 million to our gross block comprising mainly investment in computers, Plant & machinery, Furniture & fixtures and office equipment.

Deductions to gross block - standalone

During the year, we deducted ₹ 23.42 million from the gross block on disposal of various assets mainly from computers. During the previous year, we deducted ₹ 7.0 million from the gross block on disposal of various assets mainly from leasehold improvements.

Deductions to gross block - consolidated

During the year, we deducted ₹ 29.49 million from the gross block on disposal of various assets mainly from computers. During the previous year, we deducted ₹ 7.41 million from the gross block on disposal of various assets.

Capital expenditure commitments

On a consolidated basis, we continue to commit a capital expenditure of $\overline{\mathbf{e}}$ 6.31 million as at March 31, 2015 same as the amount of commitment as at March 31, 2014.

2. Investments in subsidiaries/ associates

Our investment in our subsidiary Career Launcher Education and Infrastructure Services ("CLEIS") was increased from ₹ 223.99 million as at March 31, 2014 to ₹ 1,296.77 million as at March 31, 2015 bringing up our shareholding in the subsidiary CLEIS from 57.55% as at March 31, 2014 to 97.94% at March 31, 2015.

3. Loans and Advances and other non-current assets

The following tables provide details of our long-term and short-term loans, advances and other noncurrent assets.

Long-term loans & advances and other non-current assets

(Figures in ₹ Mn)

| | Stand | alone | Consol | idated |
|--------------------------------------|---------|---------|---------|---------|
| | FY 2015 | FY 2014 | FY 2015 | FY 2014 |
| Capital advances | 1.1 | 1.3 | 13.4 | 13.6 |
| Security deposits | 11.6 | 8.1 | 16.1 | 12.3 |
| Service tax paid under protest | 21.3 | 21.3 | - | - |



| employees Advance income-tax 31.2 46.4 110.5 117.8 MAT Credit Entitlement 5.1 5.5 52.4 39.8 Balances recoverable from 21.3 21.3 government authorities Others 0.02 0.4 0.4 Interest accrued on non-current - 0.1 - 0.1 deposits Non-current | Total | 182.7 | 217.1 | 328.9 | 339.7 |
|--|-----------------------------------|-------|-------|-------|-------|
| advances to employees0.12.10.12.1employees31.246.4110.5117.8Advance income-tax31.246.4110.5117.8MAT Credit Entitlement5.15.552.439.8Balances recoverable from authorities21.321.3government authorities0.020.020.40.4Interest accrued on non-current deposits-0.1-0.1Non-current bank112.3132.3112.3132.3 | | - | - | 2.5 | 0 |
| advances to employees0.12.10.12.1advance income-tax31.246.4110.5117.8MAT Credit Entitlement5.15.552.439.8Balances recoverable from authorities21.321.3government authorities0.020.40.4Interest accrued on non-current-0.1-0.1 | bank | 112.3 | 132.3 | 112.3 | 132.3 |
| advances to employees0.12.10.12.1employees31.246.4110.5117.8Advance income-tax31.246.4110.5117.8MAT Credit Entitlement5.15.552.439.8Balances recoverable from authorities21.321.3government authorities0.020.40.4 | accrued on non-current | - | 0.1 | - | 0.1 |
| advances to employees0.12.10.12.1employees31.246.4110.5117.8Advance income-tax31.246.4110.5117.8MAT Credit Entitlement5.15.552.439.8Balances | Others | 0.02 | 0.02 | 0.4 | 0.4 |
| advances to 0.1 2.1 0.1 2.1 employees Advance 31.2 46.4 110.5 117.8 MAT Credit 5.1 5.5 52.4 39.8 | recoverable from government | - | - | 21.3 | 21.3 |
| advances to 0.1 2.1 0.1 2.1 employees Advance 31.2 110.5 117.8 | | 5.1 | 5.5 | 52.4 | 39.8 |
| advances to 0.1 2.1 0.1 2.1 | Advance | 31.2 | 46.4 | 110.5 | 117.8 |
| | advances to | 0.1 | 2.1 | 0.1 | 2.1 |

Capital advances represent the amount paid in advance on capital expenditure.

Security deposits represent electricity deposits, telephone deposits, insurance deposits and deposits of similar nature.

Service tax paid under protest is against a demand for service tax aggregating ₹ 160.8 million (previous year ₹ 160.8 million) for the period July 1, 2003 to September 30, 2010 that has been disputed by the Company. We have preferred an appeal with CESTAT against these orders of the Commissioner of Service tax. The Company has paid ₹ 21.3 million (previous year ₹ 21.3 million) against the said demand under protest.

Advance Income Tax (net of provision) represents the domestic corporate tax. Non-current bank balances are balances held under margin money deposits and under lien deposits.

Short-term loans & advances

| | | | (Figures in | n ₹Mn) |
|--|---------|---------|-------------|------------|
| | Stand | alone | Consoli | dated |
| | FY 2015 | FY 2014 | FY 2015 | FY 2014 |
| Security Deposits | 16.0 | 13.1 | 25.9 | 23.9 |
| Loans and advances to related parties | 129.0 | 80.0 | 456.0 | 419.3 |
| Loans and advances to others | 3.4 | 2.2 | - | - |
| Loans and advances to employees | 3.8 | 0.3 | 7.3 | 1.9 |
| Balance with government authorities | 1.3 | 0.4 | 2.4 | 0.4 |
| Prepaid expenses | 94.5 | 105.9 | 97.3 | 109.0 |
| Loan and advances to franchisees | 0.1 | 0.1 | 0.1 | 0.1 |
| Advance to suppliers | 3.0 | 0.1 | 9.9 | 4.3 |
| Receivable from others | 32.0 | 2.8 | 30.9 | 2.7 |
| Intercorpora te Deposits | - | - | - | 0.1 |
| Gratuity Assets | - | - | 0.0 | 0.2 |
| Total | 283.0 | 204.9 | 630.6 | 561.9 |

On a standalone basis, Loans and advances to related parties as at March 31, 2015 comprise ₹ 52.9 million loan to Career Launcher Education Foundation, ₹ 8 million loan to Kestone Asia Educational Hub Pte. Ltd., ₹ 24.8 million loan to Nalanda Foundation, ₹ 30.5 million loan to CL Media and ₹ 14.3 million loan to GK Publications Pvt. Limited.



On consolidated basis, Loans and advances to group entities as at March 31, 2015 comprise \gtrless 132.7 million loan to Career Launcher Education Foundation, \gtrless 308.1 million loan to Nalanda Foundation and \gtrless 16.1 million loan to CLEF - AP.

4. Trade Receivables

On a standalone basis, the trade receivables amounted to ₹ 535.2 million (net of provision for doubtful trade receivable amounting to ₹ 1.2 million) as at March 31, 2015, compared to ₹ 358.9 million (net of provision for doubtful trade receivable amounting to ₹ 1.0 million) as at March 31, 2014. These receivables are considered good and realisable. Debtors are at 35.8% of revenue from operations for the year ended March 31, 2015, compared to 30.3% as at March 31, 2014 representing a Trade receivables period of 131 days this year compared to 111 days the previous year.

On a consolidated basis, the trade receivables amounted to ₹ 866.0 million (net of provision for doubtful trade receivable amounting to ₹ 1.2 million) as at March 31, 2015, compared to ₹ 647.6 million (net of provision for doubtful trade receivable amounting to ₹ 1.4 million) as at March 31, 2014. These receivables are considered good and realisable. Debtors are at 31.6% of revenue from operations for the year ended March 31, 2015, compared to 29.6% as at March 31, 2014 representing a Trade receivables period of 116 days this year compared to 108 days the previous year.

5. Cash and Bank Balances

The bank balances include both the rupee accounts and the foreign currency accounts. The bank balances in the overseas account are maintained to meet the expenditures of the overseas operations. Deposits with original maturity more than 3 months but less than 12 months represent the surplus money deployed.

Money market deposits and under lien deposits represent the deposits with institutions for issuance of guarantees, in favour of purchase of paper and against bank overdraft facility.

6. Other Current Assets

| (Figures | in | ₹ | Mn) |
|----------|----|---|-----|
|----------|----|---|-----|

| | Stand | alone | Consol | idated |
|--|---------|---------|---------|------------|
| | FY 2015 | FY 2014 | FY 2015 | FY 2014 |
| Unbilled revenue | - | - | 48.9 | 44.1 |
| Interest accrued but not due on deposits | 2.1 | 1.5 | 2.1 | 1.5 |
| Interest accrued on deposits | - | - | 1.3 | 1.4 |
| Interest accrued but not due on loans and advances | - | - | 18.1 | 10.7 |
| Fixed assets held for sale | 52.7 | 51.9 | 95.2 | 94.4 |
| Others | - | - | 0.1 | 0.0 |
| Other receivable from related party | 22.8 | - | - | - |
| Total | 77.6 | 53-3 | 166.0 | 152.1 |

Unbilled revenue represents amounts recognised based on services performed in advance of billing in accordance with service terms.

Other receivable from related party include an expense towards ESOP in accordance with guidance



note issued by ICAI in respect of shares of our company to be issued to a director of CLEIS (our subsidiary). All amounts related to issue of such shares on exercise of ESOP shall be reimbursed by CLEIS to us. Accordingly, no expense has been recorded by us and ESOP reserves have been created with a corresponding receivables from CLEIS.

7c. Results of our Operations

The function-wise classification of the Standalone Statement of Profit and Loss as follows:

| | | (Figures in ₹Mn) | | | |
|--|----------|-------------------|----------|----------------|--|
| | FY 2015 | % | FY 2014 | % | |
| Revenue from Operations | 1,496.37 | 96.6 % | 1,183.11 | 95.7% | |
| Other Income | 53.22 | 3.4% | 53.04 | 4.3% | |
| Total Revenue | 1,549.59 | 100.0 % | 1,236.14 | 100.0 % | |
| Operating Expenses | 1,362.59 | 87.9% | 1,111.32 | 89.9 % | |
| EBITDA | 187.00 | 1 2. 1% | 124.82 | 1 0. 1% | |
| Depreciation | 50.84 | 3.3% | 37.48 | 3.0% | |
| EBIT | 136.16 | 8.8% | 87.23 | 7.1% | |
| Finance Cost | 47.17 | 3.0% | 44.13 | 3.6% | |
| PBT before Exceptional & Prior period items | 88.99 | 5.7% | 43.21 | 3.5% | |
| Exceptional & Prior period items | - | 0.0% | 15.97 | 1.3% | |
| Profit Before Tax | 88.99 | 5.7% | 27.24 | 2.2% | |
| Tax Expense | 23.23 | 1.5% | 9.75 | 0.8% | |
| Profit after Tax and Exceptional items | 65.76 | 4.2% | 17.49 | 1.4% | |

The function-wise classification of the Consolidated Statement of Profit and Loss as follows:

| | | (| Figures in ₹ | Mn) |
|--|----------|----------------|--------------|------------|
| | FY 2015 | % | FY 2014 | % |
| Revenue from Operations | 2,736.22 | 96.6 % | 2,186.85 | 96.1 % |
| Other Income | 95.23 | 3.4% | 89.69 | 3.9% |
| Total Revenue | 2,831.45 | 100.0 % | 2,276.54 | 100. 0% |
| Operating Expenses | 2,367.80 | 83.6% | 1,935.15 | 85.0 % |
| EBITDA | 463.65 | 1 6. 4% | 341.39 | 15.0 % |
| Depreciation | 77.39 | 2.7% | 54.70 | 2.4% |
| EBIT | 386.26 | 13.6% | 286.69 | 12.6 % |
| Finance Cost | 93.57 | 3.3% | 89.71 | 3.9% |
| PBT before Exceptional & Prior period items | 292.69 | 10.3% | 196.98 | 8.7% |
| Exceptional & Prior period items | 22.84 | 0.8% | 15.16 | 0.7% |
| Profit Before Tax | 269.85 | 9.5% | 181.83 | 8.0% |
| Tax Expense | 60.22 | 2.1% | 24.49 | 1.1% |
| Profit after Tax before Minority Interest | 209.62 | 7.4% | 157.34 | 6.9% |
| Share of minority | (0.22) | 0.0% | 9.34 | 0.4% |
| Profit after Tax | 209.85 | 7.4% | 148.00 | 6.5% |

/_.

T · · · ·

1. Income

Of the total revenues for the year ended March 31, 2015, on a standalone basis, approx. 96.6% came from Operations while just 3.4% came from Other Income.



The company has identified two reportable business segments as primary segments: Education and training programme (including sale of study material) and Vocational training. The segment have been identified and reported taking into account the nature of products, the differing risks and returns, the organisation structure and the internal financial reporting systems.

Education and training programme (including sale of study material) mainly include coaching for higher education entrances. Vocational training includes specific projects undertaken (including government projects).

Out of the Revenues from operations, approx. 78.6% came from the Test Preparation and training segment (including sale of study material), 20.9% came from the Vocational Training segment and a marginal 0.5% came from other operations.

The segmentation of revenues by business segments on a standalone basis is as follows:

| | | (Figures in ₹Mn) | | |
|--|----------|------------------|------------|-------|
| | FY 2015 | % | FY 2014 | % |
| Education and training programme (including sale of study material) | 1,175.92 | 78.6% | 1,016.46 | 85.9% |
| Vocational Training | 313.13 | 20.9% | 162.87 | 13.8% |
| Others | 7.32 | 0.5% | 3.78 | 0.3% |
| Total Revenue from Operations | 1,496.37 | 100% | 1,183.11 | 100% |

The Company has identified Geographical Segment as Secondary Segment. The segmentation of revenues by geographical segment on a standalone basis is as follows:

| | | | (Figures in | ₹Mn) |
|-------------------------------------|----------|-----------|-------------|------|
| Particulars | FY 2015 | % | FY 2014 | % |
| Within India | 1,480.29 | 98.9 % | 1,183.11 | 100% |
| Overseas | 16.08 | 1.1% | - | - |
| Total Revenue from Operations | 1,496.37 | 100% | 1,183.11 | 100% |

Of the total revenues for the year ended March 31, 2015, on a consolidated basis, approx. 96.6% came from Operations while just 3.4% came from Other Income.

The group has identified six reportable business segments as primary segments: Education & training programme (including sale of study material), Sale of educational books, Managed manpower services, Event management services, K - 12 and vocational trainings. The segments have been identified and reported taking into account the nature of products, the differing risks and returns, the organisation structure and the internal financial reporting system.

Education & training programme (including sale of study material): This mainly includes coaching for higher education entrance exams. Sale of educational books: This mainly includes publishing and sale of educational books to related and third parties. Managed manpower services: The group provides extended skilled manpower services to clients across locations, markets and roles, ranging from managing enterprise customers, to channel relationships, to retail. On the basis of client requirements, group not only provide manpower but also equip, support and manage these skilled teams to meet the business objectives. Event management services: The group



helps its clients to conduct very large conferences combined with exhibitions and trade shows attended by thousands of persons, too much targeted seminars for focused, exclusive audiences, to unique experiential activities. K - 12: The group provided soft skills, infrastructure facilities and other support services to schools involved in kindergarten to senior secondary studies. Vocational training includes specific projects undertaken (including government projects).

The segmentation of revenues by business segments on a consolidated basis is as follows:

| | | | (Figures in | ₹Mn) |
|---|--------------|-------------------|--------------|-------------------|
| | FY 2015 | % | FY 2014 | % |
| Education and training programme (including sale of study material) | 1,175.9 2 | 43.0% | 1,016.4 6 | 46.5% |
| Vocational Training | 313.13 | 11.4% | 162.87 | 7.4% |
| K-12 | 72.59 | 2.7% | 60.85 | 2.8% |
| Sale of educational books | 168.31 | 6.2% | 2.85 | 0.1% |
| Managed Manpower services | 450.04 | 16.4% | 429.95 | 19.7% |
| Event management services | 510.96 | 18.7% | 303.65 | 13.9% |
| Others | 45.28 | 1.7% | 210.21 | 9.6% |
| Total Revenue from Operations | 2,736.2 2 | 100.0 % | 2,186.8 5 | 100.0 % |

The Company has identified Geographical Segment as Secondary Segment. The segmentation of revenues by geographical segment on a consolidated basis is as follows:

(Figures in ₹Mn)

| | FY | % | FY | % |
|-----------------|---------|------|---------|------|
| | 2015 | | 2014 | /o |
| Within India | 2,720.1 | 99.4 | 2,186.8 | 100% |
| vvitilii iliula | 4 | % | 5 | 100% |
| Overseas | 16.08 | 0.6% | - | - |
| Total Revenue | 2,736.2 | 100% | 2,186.8 | 100% |
| from Operations | 2 | 100% | 5 | 100% |

Fiscal 2015 Compared To Fiscal 2014 – On Standalone basis

Revenue from Operations

Our total revenue from operations on standalone basis increased by 26.48% from ₹ 1,183.11 million in fiscal 2014 to ₹ 1,496.37 million in fiscal 2015, primarily on account of an increase in both sale of products and sale of services.

Income from Sale of Products

Income from sale of products increased by 35.01% from ₹ 186.52 million in fiscal 2014 to ₹ 251.83 million in fiscal 2015, primarily on account of increase in sale of study material given the increase in the number of enrollments across our Test Preparation and Training course offerings over the previous year.

Income from Sale of Services

Income from sale of services increased by 21.28% from ₹ 910.61 million in fiscal 2014 to ₹ 1,104.37 million in fiscal 2015, primarily on account of a 10.34% increase in education and training programs income from ₹ 812.62 million in fiscal 2014 to ₹ 896.63 million in fiscal 2015 – the growth in our education and training programs income during this period was primarily due to increase in enrolments in, and income from, our civil services and other test prep courses, as enrolments in, and income from, our MBA test prep courses saw a decline during this period



due to challenging macroeconomic conditions and the lingering effects of the global financial crisis in the Indian economy. In addition, there was a 112.0% increase in our vocational training services income, from ₹ 97.99 million in fiscal 2014 to ₹ 207.75 million in fiscal 2015.

Other Operating Revenue

Our other operating revenue increased from ₹ 85.97 million in fiscal 2014 to ₹ 140.16 million in fiscal 2015 showing a 63.03% increase over the previous year, primarily on account of high grant income from the government vocational training segment.

Other Income

Our other income remained almost constant with a marginal increase of 0.35% over the previous year. It rose from ₹ 53.04 million in fiscal 2014 to ₹ 53.22 million in fiscal 2015.

Fiscal 2015 Compared To Fiscal 2014 – On Consolidated basis

Revenue from Operations

Our total revenue from operations increased by 25.12% from ₹ 2,186.85 million in fiscal 2014 to ₹ 2,736.22 million in fiscal 2015, primarily on account of an increase in both sale of products and sale of services.

Income from Sale of Products

Income from sale of products increased by 14.01% from ₹ 367.46 million in fiscal 2014 to ₹ 418.95 million in fiscal 2015, primarily on account of a 35.01% increase in sale of study material, from ₹ 186.52 million in fiscal 2014 to ₹ 251.83 million in fiscal 2015.

Income from Sale of Services

Income from sale of services increased by 26.27% from ₹ 1,671.07 million in fiscal 2014 to ₹ 2,110.07 million in fiscal 2015, primarily on account of a 10.34% increase in education and training programs income from ₹ 812.62 million in fiscal 2014 to ₹ 896.63 million in fiscal 2015 - the growth in our education and training programs income during this period was primarily due to increase in enrolments in, and income from, our civil services and other test prep courses, as enrolments in, and income from, our MBA test prep courses saw a decline during this period due to challenging macroeconomic conditions and the lingering effects of the global financial crisis in the Indian economy. In addition, there was a 112.0% increase in our vocational training services income, from ₹ 97.99 million in fiscal 2014 to ₹ 207.75 million in fiscal 2015, as well as a 68.27% increase in our event management services income, from ₹ 303.65 million in fiscal 2014 to ₹ 510.96 million in fiscal 2015, due to an increase in average revenue earned per event. There was also a 4.67% increase in manpower services income from ₹ 429.95 million in fiscal 2014 to ₹ 450.04 million in fiscal 2015. Additionally, there was a significant increase in the School Tuition fee collected at our K12 schools which increased from ₹ 5.44 million in fiscal 2014 to ₹ 19.12 million in fiscal 2015.

Other Operating Revenue

Our other operating revenue increased by over 39.70% from ₹ 148.32 million in fiscal 2014 to ₹ 207.21 million in fiscal 2015 mainly due to significant increases in the bus fee collected at our K12 schools and in the miscellaneous operating income.



Other Income

Our other income increased by 6.17% from ₹ 89.69 million in fiscal 2014 to ₹ 95.23 million in fiscal 2015, primarily due to higher liability no longer required written back, increased rent income from investment property as well as higher interest income on income tax and loans and advances.

2. Expenditure

The summary of our expenses on a standalone basis is as follows:

| | | (Fi | gures in ₹ | Mn) |
|---|----------|----------------|--------------|-------|
| Particulars | FY 2015 | | FY 2014 | % |
| Total Revenue | 1,549.59 | 100% | 1,236.0 3 | 100% |
| Purchases of traded goods | 145.72 | 9.4% | 117.41 | 9.5% |
| (Increase) in inventory of traded goods | -11.68 | -0.8% | -9.36 | -0.8% |
| Cost of services | 587.38 | 37•9% | 477.07 | 38.6% |
| Employee benefits expense | 245.75 | 15.9% | 220.58 | 17.8% |
| Finance costs | 47.17 | 3.0% | 44.13 | 3.6% |
| Depreciation and amortisation expenses | 50.84 | 3.3% | 37.48 | 3.0% |
| Other expenses | 395.42 | 25.5% | 305.62 | 24.7% |
| Total Expenses | 1,460.60 | 94 . 3% | 1,192.93 | 96.5% |

The summary of our expenses on a consolidated basis is as follows:

| | | (1 | igures in ₹ | ⁼Mn) |
|---|--------------|------------|-------------|------------|
| | FY 2015 | | FY 2014 | % |
| Total Revenue | 2,831.4 5 | 100.0 % | 2,276.54 | 100.0 % |
| Cost of raw material and components consumed | 62.16 | 2.2% | 93.66 | 4.1% |

| Cost of services | 634.47 | 22.4% | 519.44 | 22.8% |
|--|--------------|-------|--------------|-------|
| Purchases of traded goods | 19.81 | 0.7% | 16.31 | 0.7% |
| Decrease/(increa se) in inventories of finished goods, work-in- progress and traded goods | 23.43 | 0.8% | -39.91 | -1.8% |
| Employee benefit expenses | 749.69 | 26.5% | 686.57 | 30.2% |
| Finance costs | 93.57 | 3.3% | 89.71 | 3.9% |
| Depreciation and amortisation expense | 77.39 | 2.7% | 54.70 | 2.4% |
| Other expenses | 878.23 | 31.0% | 659.08 | 29.0% |
| Total Expenses | 2,538.7 6 | 89.7% | 2,079.5 6 | 91.3% |

Fiscal 2015 Compared To Fiscal 2014 – On Standalone basis

Our total expenditure including interest and finance charges and depreciation/amortization increased by 22.3% from ₹ 1,192.93 million in fiscal 2014 to ₹ 1,460.60 million in fiscal 2015.

Purchases of traded goods

Our purchases of traded goods increased by 24.1% from ₹ 117.41 million in fiscal 2014 to ₹ 145.72 million in fiscal 2015, primarily due to increase in purchases of text books from our Subsidiary, CL Media, for circulation as study material to the students enrolled under the Test Preparation and Training courses as well as the Government Vocational Training schemes.



Increase in Inventories of Finished Goods, Work-In-Progress and Traded Goods

Our closing inventory increased by 34.7% from ₹ 33.65 million as on March 31, 2014 to ₹ 45.33 million as on March 31, 2015.

Cost of Services

Our cost of services increased by 23.1% from ₹ 477.07 million in fiscal 2014 to ₹ 587.38 million in fiscal 2015, primarily on account of 21.43% increase in payments made to the test prep franchise partners and as well as over 250% increase in the hostel expenses of the students enrolled under Government vocational training schemes.

Employee Benefit Expenses

Our employee benefit expenses increased by 11.4% from $\stackrel{?}{\stackrel{?}{\sim}}$ 220.58 million in fiscal 2014 to $\stackrel{?}{\stackrel{?}{\sim}}$ 245.75 million in fiscal 2015, primarily due to a 6.2% increase in the salary, wages, bonus and other benefits component, 63.1% increase in the contribution to PF and a significant increase in the expenses on ESOP schemes.

Finance Costs

Our finance costs increased by 6.9% from ₹ 44.13 million in fiscal 2014 to ₹ 47.17 million in fiscal 2015, primarily due to a 58.7% increase in loan processing charges, from ₹ 1.5 million in fiscal 2014 to ₹ 2.45 million in fiscal 2015 and interest on overdraft increased by 9.1% from ₹ 30.18 million in fiscal 2014 to ₹ 32.92 million in fiscal 2015 given that we increased the credit limit utilization to meet the growing working capital funding needs from the increased scale of operations.

Depreciation/Amortization Expense

Our depreciation/amortization expense increased by 35.6% from ₹ 37.48 million in fiscal 2014 to ₹ 50.84 million in fiscal 2015, primarily due to increase in the gross block of tangible assets by ₹ 46.87 million during fiscal 2015 as well as due to increase in gross block of intangible assets by ₹ 29.63 million during fiscal 2015.

Other Expenses

Our other expenses increased by 29.9% from \mathfrak{T} 305.62 million in fiscal 2014 to \mathfrak{T} 395.42 million in fiscal 2015, primarily on account of a 566% increase in material development and printing expenses from \mathfrak{T} 3.62 million in fiscal 2014 to \mathfrak{T} 24.16 million in fiscal 2015, and a 108% increase in sales incentive and a 20.1% in the rent expenses. This was offset by a 14.3% decrease in office expenses.

Fiscal 2015 Compared To Fiscal 2014 – On Consolidated basis

Our total expenditure including interest and finance charges and depreciation/amortization increased by 22.08% from ₹ 2,079.64 million in fiscal 2014 to ₹ 2,538.76 million in fiscal 2015, due to the reasons described below.

Cost of Raw Material and Components Consumed

Our cost of raw material and components consumed decreased by 33.62% from ₹ 93.65 million in fiscal 2014 to ₹ 62.16 million in fiscal 2015, primarily due to decreased purchases of raw material for increased printing of study material and text books by our Subsidiary, CL Media, in connection with our publishing and content development business, as well as an decrease in the average cost of paper during this period.



Cost of Services

Our cost of services increased by 22.15% from ₹ 519.44 million in fiscal 2014 to ₹ 634.47 million in fiscal 2015, primarily on account of a 21.43% increase in business partner expenses from ₹ 327.60 million in fiscal 2014 to ₹ 397.81 million in fiscal 2015. During fiscal 2015, the business done by centers operated by our business partners increased to ₹ 635.55 million, from ₹ 515.76 million in fiscal 2014, as 32 new centers were opened by our business partners & 2 of our own centers were taken over by our business partner during fiscal 2014, The cost of printing decreased substantially by 38.13% from ₹ 49.19 million to ₹ 30.44 million during the fiscal 2015. The cost of content development also increased substantially by 220% given that huge amount of content was purchased from outside as well as developed inhouse to meet the growing demands of the business given that many Test Prep course offerings were introduced and many new book titles were also introduced in the market via our subsidiary GK Publications.

Purchases of Stock-In-Trade

Our expenses on account of purchases of stock in trade increased by 21.45% from ₹ 16.31 million in fiscal 2014 to ₹ 19.81 million in fiscal 2015, primarily due to increase in purchase of study material given to students enrolled in our test prep courses, on account of increased enrolments in our test prep courses during fiscal 2014.

Decrease in Inventories of Finished Goods, Work-In-Progress and Traded Goods

Our closing inventory decreased by 22.87% from ₹ 102.48 million as on March 31, 2014 to ₹ 79.05 million as on March 31, 2015, primarily due a 83.49% decrease in inventory of work in progress, from $\stackrel{\texttt{T}}{\stackrel{\texttt{T}}{=}}$ 16.33 million in fiscal 2014 to $\stackrel{\texttt{T}}{\stackrel{\texttt{T}}{=}}$ 2.70 million in fiscal 2015 as we have been consciously trying the reduce the inventory levels.

Employee Benefit Expenses

Our employee benefit expenses increased by 9.19% from ₹ 686.57 million in fiscal 2014 to ₹ 749.69 million in fiscal 2015, primarily due to a 6.97% increase in the salary, wages, bonus and other benefits component, from ₹ 637.02 million in fiscal 2014 to ₹ 681.40 million in fiscal 2015.

Finance Costs

Our finance costs increased by 4.31% from ₹ 89.70 million in fiscal 2014 to ₹ 93.57 million in fiscal 2015, primarily due to a 23.19% increase in loan processing charges, from ₹ 2.67 million in fiscal 2014 to ₹ 3.29 million in fiscal 2015 and interest on short term borrowings increased by 6.98% from ₹ 68.62 million in fiscal 2014 to ₹ 73.41 million in fiscal 2015.

Depreciation/Amortization Expense

Our depreciation/amortization expense increased by 41.52% from ₹ 54.69 million in fiscal 2014 to ₹ 77.39 million in fiscal 2015, primarily due to net increase in the gross block of tangible assets by ₹ 65.24 million during the fiscal 2015 and net additions to the gross block of intangible assets by ₹ 42.29 million in fiscal 2015.

Other Expenses

Our other expenses increased by 33.23% from ₹ 659.19 million in fiscal 2014 to ₹ 878.23 million in fiscal 2015, primarily on account of a 303.91% increase in office expenses from ₹ 36.73 million in fiscal 2014 to ₹ 148.35 million in fiscal 2015, and a 58.81%



increase in legal and professional expenses, from ₹ 60.78 million in fiscal 2014 to ₹ 96.52 million in fiscal 2015. This was offset by a 50.43% decrease in banquet and event material expenses, from ₹ 117.16 million in fiscal 2014 to ₹ 58.07 million in fiscal 2015.

Exceptional items

On a consolidated basis, our company recorded an exceptional expense to the tune of ₹ 22.84 million in fiscal 2015 on account of recording an expense on ESOP scheme.

Pursuant to the Career Launcher Employee Stock Options Plan 2008, in the financial year 2008-09 CL Educate Limited, had granted 142,857 options of CL Educate Limited to Mr. Shantanu Prakash, director in our subsidiary, CLEIS. These options were to be settled in equity in four tranches commencing from financial year 2013-14.

Mr. Shantanu Prakash in earlier years had communicated his unwillingness to exercise the options to the Board of CL Educate Limited. However, at the board meeting of CL Educate Limited held on September 22, 2014, Mr. Shantanu Prakash expressed his willingness to exercise the options granted to him and requested the Board to extend the exercise period.

Accordingly, during the year ending on March 31, 2015 CLEIS has made a provision of ₹ 22,841,122 against the said options using the fair value method to account for the said stock-based employee compensation costs. Compensation cost is measured using independent valuation by a firm of Chartered Accountants using Black-Scholes model in accordance with the guidance note issued by the Institute of Chartered Accountants of India.

Net Profit after tax and exceptional items

On standalone basis, our net profit increased by over 275% from ₹ 17.49 million in fiscal 2014 to ₹ 65.76 million in fiscal 2015 reflecting a net profit margin of 4.2% of total revenue as against a net profit margin of 1.4% of total revenue in the previous fiscal 2014.

On consolidated basis, our net profit increased by 41.8% from ₹ 148 million in fiscal 2014 to ₹ 209.85 million in fiscal 2015 reflecting a net profit margin of 7.4% of total revenue as against a net profit margin of 6.5% of total revenue in the previous fiscal 2014.

Earnings Per share (EPS)

On standalone basis, our basic EPS before exceptional item increased by 75.9% during the year to ₹6.14 per share from ₹3.40 per share in the previous year. The outstanding shares used in computing the basic EPS were 10,708,949 and 9,417,810 for the year ending March 31, 2015 and March 31, 2014 respectively.

On consolidated basis, our basic EPS before exceptional item increased by 26.9% during the year to ₹ 21.73 per share from ₹ 17.12 per share in the previous year. The outstanding shares used in computing the basic EPS were 10,708,949 and 9,417,810 for the year ending March 31, 2015 and March 31, 2014 respectively.



8. Company's Future Outlook

It is our continued endeavor to strengthen our role as a diversified provider of educational services. We plan to expand our geographical reach, increase our product offerings across our business segments and also grow our business through appropriate acquisitions in the test preparation and in the vocational training business.

8a. Test Preparation and Training Services

Expand our presence and geographical footprint across India.

We seek to continue extending our Test Prep Centre network and revenue generating opportunities across India especially in the southern and western regions of India primarily through the scalable and less capital-intensive franchisee and partnership driven model. In this relation, we may also continue to explore other strategic organic and inorganic growth opportunities that may arise for us in the future.

Leadership in Aptitude-based Testing:

We believe that a shift from knowledge-based to aptitude-based testing is leading to market consolidation, providing us with a unique growth opportunity to capitalize on favorable demographics throughout the growing education services industry in India. We believe that aptitude-based test preparation is a scalable business, compared to knowledge-based test preparation, which is generally more individual-driven, which offers us a unique growth opportunity in this segment, across a wide array of course offerings.

We believe we can leverage the large content-base and the delivery expertise that we have built over the years for aptitude-based testing to capture a significant market share in new exams as they move from knowledge-based to aptitude-based testing. This has been demonstrated in our Company's rapidly growing presence in LAW, Civil Services and Banking exam. We are likely to expand our product offerings as new exams opt for aptitude-based testing methodology.

Market-Ready with New Media Solutions:

We are one of the few players using online product suite for test prep in anticipation of exams going online. Our company currently delivers more than 30% of its test prep content in MBA and Law through online platform. We have also actively implemented distance learning solutions (through VOIP and Webex) for students that are not reachable via our center network. It also enables us to deliver content to students in colleges directly and to bring "star" professors to students across the country.

We also seek to extend our customer base and revenue-generation capabilities through exploring a variety of innovative and technology-enhanced platforms, to target the growing and increasingly mobile Indian middle class with rising household incomes and accordingly, to cross-leverage our online and offline delivery modes. For instance, we are continuing to develop our online testing modules as well as mobile and tablet applications in relation to our 'test prep' courses, which we believe provides us with a cost-effective and flexible means of extending our visibility and market reach beyond our physical 'test prep' network, and facilitates our students in interacting with, and receiving instruction from, our 'test prep' instructors through the Internet and mobile platforms.

Leverage the existing distribution network:



Our Company has a pioneering experience in using a franchisee-driven strategy to build presence across the country. We aim to have a total of more than 300 centers in the coming years; out of which most of which are expected to be franchisees. We also hope to drive utilization of existing centers by increasing number of test-prep product offerings as we are currently offering only 2-3 products per center. Furthermore, introduction of more non-MBA products at existing centers is expected to drive improved capacity utilization and profitability.

8b. Vocational Training

Partnership with private players and the Central & State Government.

With respect to our vocational training and skills education business, our strategy is to partner with both private enterprises and with the Central and State governments.

The annual graduate output from the Indian educational system is expected to exceed 5 million graduates annually by 2015. The Government of India has set a goal of providing skills training to 500 million persons by 2022. We have partnered with the state governments of Rajasthan, UP, MP, Jharkhand, Chattisgarh and Gujarat in the past for providing vocational training. Our Company has also recently signed more projects under the Ajeevika Scheme. We plan to continue to partner with the central and state governments to provide vocational training services. We also plan to pursue acquisition opportunities to augment our capabilities, broaden our service offerings and increase our geographical presence.

We have partnered with private players in the banking financial services and insurance ("**BFSI**") sector including ICICI Bank, ICICI Prudential and Kotak Mahindra Bank in the past. Also we are currently providing recruitment, training and event management services to corporates like Nokia through our Subsidiary, Kestone, which we believe has been instrumental in our developing strong relationships with corporate clients across India. Towards this objective, we seek to continue to explore and develop relationships with new corporate clients, as well as launching new training projects with corporate clients.

8c. Education Content and Publishing:

Acquiring New Lifecycle Customers:

We plan to use expanding range of titles as a means to expose new customers to CL's offerings. We are exploring opportunities for the introduction of bilingual and multilingual titles within our content library with the objective of foraying into and deepening our presence in regional markets. Hence, enabling us to acquire large captive audience at negligible cost. It also creates opportunity to potentially sell other services in CL's platform.

Tap Cross-selling Opportunities

As part of our ongoing larger strategy of diversification, we seek to continue to develop and derive synergies from our publishing and content development business, including in terms of extending our point-of-sale network and expanding our content library, through our in-house content development team as well as otherwise.

Our Company hopes to use the wide distribution network of the Publishing business for the Test Prep purposes, , allowing us to, among other things, reach out to what we believe to be a significant student population currently relying on self-study instead of classroom training and tutorials. For instance: all publications to include references and discount



coupons to CL's online test prep content, to help drive new students to CL's online and offline testprep offerings. We also plan to introduce new testprep titles using the "CL" brand, thereby leveraging both on the brand name as well as content developed by CL over the past 18+ years.

8d. K-12 Schools

Continue to consolidate and grow our K-12 schools business.

We are seeking to explore opportunities for better capacity utilization at our existing IWS schools, particularly our owned schools, including through increasing the intake capacity for each grade as well as the total number of grades offered at such schools, accompanied by expansion of the infrastructure offered at such schools, including libraries, laboratories and other facilities and amenities required in relation to the increased number of students enrolled. In the future, we may also explore other opportunities for organic and inorganic growth in the K-12 schools segment.

Expansion using the Asset Light K-12 Strategy

Our Own K-12 Schools have served their purpose of helping establish the "Indus World School" brand over the past few years. Currently, out of 10 operational K-12 schools, two are owned by us, two schools are run on educational partnerships with other entities (where we license the brand to such entities) and six schools are run through infrastructure partnership model. In the coming years, we expect the major growth to come from the Education Partner and the Infrastructure Partner franchisee models that are relatively capital light. These models also ensure higher returns than Own model and are faster to scale across India. Our Company receives number of requests from individuals / schools to franchise the "Indus World School" brand on a monthly basis.

9. Dividend

Your Directors do not recommend any dividend for the year 2014-15.

10. Capital and Finance

1. During the financial year 2014-15, the Company converted the 411,045 numbers of 0.01% Non-Cumulative Compulsorily Convertible Preference Shares (CCPS) and 88,955 numbers of 0.01% Non-Cumulative Optionally Convertible Preference Shares (OCPS) into equity shares in accordance with the predetermined terms and conditions contained in the respective shareholders agreement and has in pursuance of the same, allotted 235,294 equity Shares on July 22, 2014 at a conversion price of Rs. 425/- per equity share.

2. On September 5, 2014, the Company issued and allotted 23,486 nos. of equity shares to the promoter shareholders of G K Publications Private Limited as part consideration against acquisition of the r_{S} and final tranche of the shares of GK Publications Private Limited.

3. During the year under review, the Company carried out a share swap transaction with the shareholders of CLEIS, whereby each existing domestic eligible* shareholder of CLEIS was entitled to receive 1 equity share of the Company in exchange for 2.10 equity shares held by such shareholder in CLEIS ("Share Swap"). This ratio was arrived at based on a valuation report prepared by a SEBI registered Category I Merchant Banker. Pursuant to such share swap exercise, the Company issued and



allotted 904,139 nos. of equity shares of face value Rs. 10 each of the Company (for consideration other than cash, consideration being CLEIS shares of equivalent value)

* The offering of shares in the Company pursuant to the swap was conducted through a private placement, as required under the Companies Act, 2013 ("Companies Act, 2013"), and rules thereunder, as amended. Specifically, Rule 14 of the Companies (Prospectus and Allotment of Securities) Rules, 2014, provides, *inter alia*, that in case of a private placement, the value of the offer or invitation per person shall be with an investment size of not less than ₹ 20,000 of face value of the securities. Thus, this offer could only be made to persons holding at least 4,200 shares of CLEIS, which would entitle such persons to receive at least 2,000 shares of the Company as part of the swap.

4. On 05.09.2014, the Company issued and allotted 230,000 nos. of equity shares on a preferential basis, to GPE (India) Ltd. and 594,233 nos. of equity shares to HDFC Limited at Fair Market Value (of Rs. 590/- per share) derived from the Share Valuation Report obtained from an Independent Category I Merchant Banker.

5. On 16.09.2014, the Company issued and allotted 237,293 nos. of equity shares on a preferential basis, to GPE (India) Ltd. at a Fair Market Value (of Rs. 590/per share) derived from the Share Valuation Report obtained from an Independent Category I Merchant Banker.

6. On 05.09.2014, the Company issued and allotted 2,900 nos. of equity shares pursuant to exercise of options by certain option-holders under the CL ESOP Plan 2008.

11. Disclosure of Particulars

Information as per the Rule 8 of the Companies (Accounts) Rules, 2014, relating to Conservation of Energy, Technology Absorption and Foreign Exchange Earnings and Outgo, Internal financial control systems etc.

Information to be included in Board's Report are provided hereunder:

a) Conservation of Energy –The planning and installation of equipment of the Company are done in a manner such that maximum energy is conserved. To the extent possible, energy efficient equipment and instruments are used.

b) Technology absorption – Since your Company does not carry out any manufacturing activity, the particulars regarding technology absorption and other particulars as required by the Companies Act, 2013 and rules made thereunder are not applicable.

c) The foreign exchange earnings and outflows are detailed below:-

Earnings in Foreign Exchange (on accrual basis)

| | | (Figures in ₹Mn) |
|---------------------------------------|---------|------------------|
| | FY 2015 | FY 2014 |
| Test Preparation Training Services | 10.26 | - |
| Sale of Study Material | 5.82 | - |
| Total | 16.08 | - |

Expenditure in Foreign Currency (on accrual basis):

| | (Figures in ₹Mn) |
|---------|------------------|
| FY 2015 | FY 2014 |



| Total | 18.34 | 2.72 |
|----------------------------|-------|------|
| Others | 3.53 | 0.07 |
| Salary and Wages | 1.56 | 2.20 |
| Rent | 1.43 | 0.41 |
| Faculty expenses | 10.60 | - |
| Bank Charges | 0.08 | 0.05 |
| Travelling & Conveyance | 1.13 | - |

12. Internal Financial Control Systems

The Company has a set of robust Internal Financial Control Systems in place, some of which are as under:

- All accounting entries are passed through a fully integrated and robust ERP system, through which real time reports can be generated anytime;
- There is an appropriate maker-checker system in place, whereby there is complete manpower segregation while making the accounting entries, and while posting the same into the ERP system.
- 3. All the bank accounts are maintained and operated under joint signatories.
- 4. Internal Audit is performed regularly. Apart from the Internal Audit Firm that has been appointed for the purpose of Internal Audit, there is an internal audit team from the Company which conducts regular audit on the Company Centres.
- A whistle blower mechanism is also in place and all such matters are received by internal auditors and escalated to Chairman of the Audit Committee.

13. Employees

People are our most valuable asset and your Company places the engagement, development and retention of talent as its highest priority, to enable achievement of organisational vision.

14. Particulars of Employees and Related disclosures

In terms of the provisions of Section 197(12) of the Companies Act, 2013 read with Rules 5(2) and 5(3) of the Companies (Appointment and Remuneration of Managerial Personnel) Rules, 2014, a statement showing the names and other particulars of the Employees/whole time directors drawing remuneration in excess of the limits set out in the said Rules are provided in the **Annexure-II** forming part of the Annual Report.

Having regard to the provisions of Section 136(1) read with its relevant proviso (of the Companies Act, 2013), the Annual Report excluding the aforesaid information is being sent to the members of the Company. The said information is available for inspection at the Registered Office of the Company during working hours and any member interested in obtaining such information may write to the Company Secretary and the same will be furnished free of cost.

15. Directors and Key Managerial Personnel

15a. Appointments & Resignations:

During the year under review, Ms. Sangeeta Modi was appointed as an Independent Director by the Board of Directors at its meeting held on 11.08.2014. Her appointment was regularized by the members of



the Company at the Annual General Meeting held on 05.09.2014.

On 16.09.2014, Ms. Madhumita Ganguli, was appointed as a Nominee Director (nominee of Housing Development Finance Corporation Limited (HDFC)) by the Board of Directors of the Company. She resigned from the Board on and with effect from 07.04.2015.

The Board wishes to place on record its deep sense of appreciation for the valuable contribution made by Ms. Madhumita Ganguli to the Board and to the Company during her tenure as Director.

The Independent Directors of the Company have declared that they meet the criteria of Independence in terms of Section 149(6) of the Companies Act, 2013 and that there is no change in their status of Independence.

At the Board Meeting held on 13.05.2015, Mr. Satya Narayanan .R, Chairman and Executive Director, and Mr. Gautam Puri, Vice Chairman & Executive Director were designated as "Key Managerial Personnel" of the Company pursuant to Sections 2(51) and 203 of the Companies Act, 2013 read with the Companies (Appointment and Remuneration of Managerial Personnel) Rules, 2014.

At the Board Meeting held on May 13, 2015, Mr. Satya Narayanan .R, Chairman and Executive Director, Mr. Gautam Puri, Vice Chairman & Managing Director, Mr. Nikhil Mahajan, Executive Director and CFO, and Ms. Rachna Sharma, Company Secretary and Compliance Officer, were designated as "Key Managerial Personnel" of the Company pursuant to Sections 2(51) and 203 of the Companies Act, 2013 read with the Companies (Appointment and Remuneration of Managerial Personnel) Rules, 2014.

15b. Retirement by Rotation:

Mr. Gautam Puri retires by rotation at the ensuing Annual General Meeting, and being eligible, offers himself for re-appointment. The notice convening the Annual General Meeting includes the proposal for re-appointment of Mr. Gautam Puri.

16. Auditors

At their respective meetings held on July 22, 2014, the Audit Committee as well as the Board of Directors of the Company had approved of the appointment of M/s. Haribhakti & Co., LLP, Chartered Accountants., for an initial term of 5 years. At the Annual General Meeting of the Company held on September 5, 2014, the members of the Company confirmed the Board's recommendation by appointing M/s. Haribhakti & Co., LLP, Chartered Accountants., for an initial term of 5 years.

In terms of the first proviso to Section 139 of the Companies Act, 2013, the appointment of the auditors has to be placed for ratification at every Annual General Meeting. Accordingly, the appointment of M/s. Haribhakti & Co., LLP, Chartered Accountants, as the statutory auditors of the Company, is placed for ratification by the shareholders.

The Company has received confirmation from the firm regarding its consent for such appointment, and eligibility under Sections 139 and 141 of the Companies Act, 2013 read with the Companies (Audit and Auditors) Rules, 2014 for appointment as the Auditor of the Company.

The Auditors have also confirmed that they hold a valid certificate issued by the Peer Review Board of the Institute of Chartered Accountants of India. The members are requested to ratify the appointment of the Auditors as well as to authorize the Board to fix the Auditor's remuneration.

In this connection, the attention of the members is invited to item no. 3 of the Notice convening the Annual General Meeting.

Auditors' Report

Your Directors' reply to the reservations and views of the auditors expressed in the Statutory Auditor's report are as under:

1. Clause No. (iii) (a) contained in the Annexure to the Auditors' Report

Auditor's Observation: The Company has granted unsecured loans to two companies and one other party covered in the register maintained under Section 189 of the Act. In our opinion and according to the information and explanations given to us, the rate of interest, wherever charged, and the other terms and conditions of loans granted to three companies and one other party are not, prima facie, prejudicial to the interest of the Company. Terms and conditions related to loans granted to two companies and one other party are, prima facie, prejudicial to the interest of the Company.

Directors' Reply:

(a) Kestone Asia Hub Pte. Ltd., is the wholly owned subsidiary Company of Kestone (wholly owned subsidiary Company of CL), hence not charging of interest amount will not impact the overall viability of CL Group. And as the Kestone Asia just started its business in Singapore, CL hopes that Foreign Subsidiary will be able to repay the outstanding amount in near future.

- (b) The CLHES has discontinued its business operation due to adverse business conditions in the Financial Year 2012 and the Loan given to CLHES is irrecoverable, hence, has been written off.
- (c) In view of the Business operations of CLEF (other Party), the loan amount remained dormant during this Financial Year and, for the interest of CL, the outstanding loan amount has been guaranteed by Bilakes Consulting Private Limited, a promoter controlled entity.

2. Clause No. (vii) (a) contained in the Annexure to the Auditors' Report

Auditor's Observation: The Company is generally regular in depositing with appropriate authorities, undisputed statutory dues including provident fund, employees' state insurance, income tax, sales tax, wealth tax, service tax, value added tax, customs duty, excise duty, cess and any other material statutory dues applicable to it.

According to the information and explanations given to us, undisputed dues in respect of provident fund, employees' state insurance, income tax, sales tax, wealth tax, service tax, value added tax, customs duty, excise duty, cess and any other material statutory dues applicable to it, which were outstanding, at the yearend for a period of more than six months from the date they became payable are as follows:



| Name of the statute | Nature of the dues | Amount (Rs) In Mn | Period to which the amount relates | Due Date | Date of Payment |
|---------------------------|--------------------------|-------------------------|---|-------------|--------------------|
| Income | Advance | 6.46 | Apr'14 to | Sep | Not Yet |
| Tax Act, 1961 | Tax | Tax | Sep'14 | 15, | Paid |
| | | | | 2014 | |

Directors' Reply: Due to slight unpredictability of business, it is slightly difficult to estimate the net tax liability to be deposited so early in the year and hence generally the company waits till March when its liability estimates is much better to deposit advance tax with appropriate interest.

There is no instance of fraud reported by auditors under sub section (12) of section 143.

17. Internal Auditor

Pursuant to section 138 of the Companies Act, 2013 read with The Companies (Accounts) Rules, 2014, on 27.10.2014, the Company has appointed Axis Risk Consulting Services Private Limited as the Internal Auditor for the period December 2014 to November 2015 and has set out the scope and timing of services and the fee arrangement of its work.

18. Cost Auditor

Pursuant to Section 148 of the Companies Act, 2013 read with The Companies (Cost Records and Audit) Rules, 2014 and Notification issued by Ministry of Corporate Affairs dated 31st December, 2014, the Companies in Education Sector are required to get their cost records audited, on and from the financial year commencing 1st day of April, 2014. On February 16, 2015, the Company appointed M/s Sunny Chhabra & Co., Cost Accountants as the Cost Auditor of the Company for the Financial Year 2014-15.

19. Public Deposits

During the year under review, your Company has not accepted any public deposits under any relevant applicable provisions contained in the Companies Act, 2013, and/or rules thereunder.

20. Corporate Social Responsibility

Pursuant to Section 135 of the Companies Act, 2013 read with the Companies (Corporate Social Responsibility Policy) Rules, 2014, your Company at the Board Meeting held on February 16, 2015 approved of a Policy on CSR and the Policy was hosted on the website of the Company.

As part of CSR initiatives, your Company during the financial year 2014-15 has, amongst other activities, earmarked the funds to be invested in the CSR activities/ projects. It intends to spend the said amount in one of the below mentioned projects/activities:(a) technology incubators located within academic institutions which are approved by the Central Government, and/or (b) training to promote rural sports, nationally recognized sports, Paralympic sports and Olympic Sports; and/or (c) protection of national heritage, art and culture including restoration of buildings and sites of historical importance and works of art, setting up public libraries, promotion and development of traditional arts and handicrafts. These projects are as prescribed under the Schedule VII of the Companies Act, 2013.

CSR activities in General

The Company, being in education sector, has been undertaking CSR activities in various forms since its



inception. The Company, through its subsidiaries, and trusts implements the Right to Education strictly in our schools to provide the basic right of education to the children of economically weaker section of the society.

CSR activities as per the Companies Act 2013

Even after earmarking the funds for a specific CSR activity, as well as determining the target activity/ project to be undertaken, the Company could not spend the funds on the said activity during the FY 14-15. The applicability of CSR provisions upon your Company was known only after the determination of the Net Profits of the Company. The Company did not find enough time to undertake the proposed activity/ programme/ project from the financial year end till the date of this report. The Company will spend on the CSR project in the FY2015-16.

The CSR Policy of the Company is attached as **Annexure-III** to this Report.

21. Extract of the Annual Return

Pursuant to Section 92 of the Companies Act, 2013 read with the Rule 12 of the Companies (Management and Administration) Rules, 2014, the extract of the Annual Return in prescribed form MGT-9 is attached as **Annexure-IV.**

22. Annual Evaluation by the Board

Pursuant to the provisions of the Companies Act, 2013 Independent Directors at their meeting without the participation of the Non-independent Directors and Management, considered the methodology to be adopted for evaluating Boards' performance, Performance of the Chairman and other Nonindependent Directors.

The Board subsequently has adopted the said methodology for evaluating its own performance, the working of its Committees and Independent Directors (without participation of the relevant Director), which will be undertaken in the Financial Year 2015-16.

23. Particulars of Loans, Guarantees or Investments

Details of loans, Guarantees and Investments covered under the provisions of Section 186 of the Companies Act, 2013 are given in the notes to the Financial Statements.

24. Particulars of Contracts or Arrangements with Related Parties

All transactions entered by the Company with Related Parties were in the Ordinary Course of Business and at Arm's Length pricing basis. The Audit Committee granted omnibus approval for the transactions (which were all routine and repetitive in nature) and the same was reviewed and approved by the Board of Directors. There were no materially significant transactions with Related Parties during the financial year 2014-15 which were in conflict with the interest of the Company. Suitable disclosures as required under AS-18 have been made in the Notes to the financial statements.

The particulars of contracts or arrangements with related parties in prescribed form AOC-II is annexed as **Annexure-V**.

25. Amount proposed to be carried to any reserves Pursuant to section 134(3)(j), there is no amount which Company proposes to carry to any reserve in the Balance Sheet.



26. Material changes and commitments affecting the financial position of the Company which have occurred between March 31, 2015 & August 3, 2015 (date of the Report)

There have been no material changes and commitments affecting the financial position of the Company between the end of financial year (March 31, 2015) and the date of the Report (August 3, 2015), except as a part of the overall restructuring programme, the Board of the Company has granted its in-principle approval to certain business acquisitions (routine and non-material in nature), and the winding up of one of its subsidiary companies.

27. Risk Management Policy

Your Company has a robust Risk Management policy. The Company through a steering Committee oversees the Risk Management process including risk identification, impact assessment, effective implementation of the mitigation plans and risk reporting.

The policy forms part of the Board Report is given in **Annexure-VI**.

28. Vigil Mechanism/Whistle Blower Policy

Your Company has established a Vigil Mechanism/ Whistle Blower Policy to enable stakeholders (including Directors, Employees, retainers, franchisees) to report unethical behavior, actual or suspected fraud or violation of the Company's Code of Conduct. The Policy provides adequate safeguards against victimization of Director(s)/ employee(s) and direct access to the Chairman of the Audit Committee in exceptional cases. The Protected Disclosures, if any reported under this Policy will be appropriately and expeditiously investigated by the Ethics Committee. Your Company hereby affirms that no Director/ employee has been denied access to the Chairman of the Audit Committee and that no complaints were received during the year. The Whistle Blower Policy has been disclosed on the Company's website under the web link http://www.cleducate.com/policies.html

29. Disclosure under Sexual Harassment of Women& Workplace (Prevention, Prohibition & Redressal)Act, 2013

Your Company has during the year under review, formally constituted a committee to look into complaints related to sexual harassment at the workplace.

During the year, there has been no case of sexual harassment filed by or against any employee of the Company.

The policy against Sexual Harassment is made available to employees on the Company's intranet (CL Zone).

30. Corporate Governance

A) Detail of all the elements of remuneration package including commission, perquisites and other variable component paid to Executive Directors pertaining to the Financial Year 2014-15



| (Figures in₹ lacs) | | | | |
|-------------------------|--------------------------|----------------|-------------------|--|
| Components of Salary | Satya Narayanan .R | Gautam Puri | Nikhil Mahajan | |
| Total Fixed Salary | 59.50 | 59.50 | 57.79* | |
| Provident Fund | 0.22 | 0.22 | 0.22 | |
| Incentive | 24.24 | 24.24 | 23.52 | |
| Total | 83.95 | 83.95 | 81.53 | |

* Mr. Nikhil Mahajan is entitled to a remuneration of 10,000 AED per month, from the Company's Dubai Operations, by virtue of his involvement in Dubai business operation and the same is included in above remuneration.

Commission paid to Non-Executive Directors for the year 2014-15

| | (Figures in₹ lacs) |
|--------------------|--------------------|
| Commission Paid | Amount |
| Mr. Sridar Iyengar | 1.71 |
| Mr. Safir Anand | 1.03 |
| Mr. Viraj Tyagi | 1.03 |
| Mr. Kamil Hasan | 1.03 |

B) Stock options details

Three of the Independent Directors of the Company, namely Mr. Sridar Iyengar, Mr. Viraj Tyagi, and Mr. Safir Anand have been granted 4,000 ESOPs each, under the CL Employee Stock Option Plan 2008, vesting at 5 different dates. Mr. Safir Anand, Mr. Viraj Tyagi and Mr. Sridar Iyengar have exercised the 2nd and 3væsted options, and have accordingly been issued and allotted 800 shares each on 05.09.2014 and 13.05.2015 respectively.

C) Details of Board Meetings held during FY 2014-15

During the Financial Year ended 31st March, 2015, Ten (10) physical meetings of the Board were held, and One (1) meeting was held by way of circulation. Details of the Board as well as Committee meetings held during the year are as follows:

| S No. | Date of Board Meeting | Board Strength | No. of Directors Present |
|-------|--|-------------------|--------------------------------|
| 1 | 29.04.2014 (Physical Meeting) | 8 | 8 |
| 2 | 02.07.2014 (Physical Meeting) | 8 | 6 |
| 3 | 22.07.2014 (Physical Meeting) | 8 | 8 |
| 4 | 11.08.2014 (Physical Meeting) | 8 | 3 |
| 5 | 05.09.2014 (Physical Meeting) | 9 | 4 |
| 6 | 16.09.2014 (Physical Meeting) | 9 | 5 |
| 7 | 22.09.2014 (Physical Meeting) | 10 | 5 |
| 8 | 27.10.2014 (Physical Meeting) | 10 | 9 |
| 9 | 16.02.2015 (Physical Meeting) | 10 | 7 |
| 10 | 09.03.2015 (Physical Meeting) | 10 | 7 |
| 11 | 25.11.2014 (by way of circulation) | 10 | 10# |

[#] (all the directors participated)



D) Member's attendance in meetings of Board Committees

| Board Committees | Audit Committee | Nomination, Remuneration & Compensation Committee | CSR Committee | Stakeholder Committee | Risk Mgt. Committee | IPO Committee |
|------------------------------|--------------------|--|------------------|--------------------------|------------------------|------------------|
| Meeting held | 5 | 4 | 4 | 3 | 2 | 3 |
| Directors' Attendance | | | | | | |
| Satya Narayanan .R | N.A. | N.A. | 4 | N.A. | 2 | 3 |
| Gautam Puri# | N.A. | 4 | 4 | 3 | 2 | N.A. |
| Nikhil Mahajan# Kamil | 5 | N.A. | N.A. | 3 | 2 | 3 |
| Hasan | 3* | 2 | N.A. | N.A. | N.A. | N.A. |
| Safir Anand | N.A. | 3 | 3 | 3 | N.A. | N.A. |
| Sridar Iyengar | 5* | N.A. | N.A. | N.A. | N.A. | 1 |
| Viraj Tyagi | 3 | 3 | N.A. | N.A. | N.A. | N.A. |
| Gopal Jain | 3 | 4 | N.A. | N.A. | N.A. | - |

Mr. Gautam Puri is Permanent Invitee in Nomination, Remuneration & Compensation Committee meetings and Mr. Nikhil Mahajan is Permanent Invitee in Audit Committee meetings.

* Present by way of Con call in the Audit Committee meeting held on 9 March, 2015.

E) Details of Committee Meetings held during FY 2014-15

| S No. | Name of Committee | Quarter | Date of Meeting |
|-------|----------------------|---------|--------------------|
| 1 | Audit Committee | Q1 | 29.04.2014 |
| | | Q2 | 22.07.2014 |
| | | Q3 | 27.10.2014 |
| | | Q4 | 16.02.2015 |
| | | Q4 | 09.03.2015 |
| 2 | Nomination, | Q1 | 29.04.2014 |
| | Remuneration & | Q2 | 22.07.2014 |
| | Compensation | Q3 | 27.10.2014 |
| | Committee | Q4 | 16.02.2015 |
| 3 | CSR Committee | Q1 | 29.04.2014 |
| | | Q2 | 22.07.2014 |
| | | Q3 | 27.10.2014 |
| | | Q4 | 16.02.2015 |
| 4 | Stakeholder | Q3 | 27.10.2014 |
| | Committee | Q4 | 16.02.2015 |
| | | | 09.03.2015 |
| 5 | Risk Mgt. Committee | Q3 | 27.10.2014 |
| | | | |

| | | | Q4 | 16.02.2015 |
|--|-----------------|----|------------|------------|
| | 6 IPO Committee | Q2 | 05.09.2014 | |
| | | | 26.09.2014 | |
| | | Q4 | 03.03.2015 | |
| | | | | |

F) Declaration of Independence from Independent Directors

Pursuant to sub-section (7) of section 149 of the Companies Act, 2013, the Company has received the declaration of Independence from all the Independent Directors of the Company at its Board Meeting held on 13th May, 2015.

Earlier, pursuant to sub-section (10) & (11) of section 149 of the Companies Act, 2013, the board had, at its Meeting held on $_{22}$ nd July, 2014, formalized the appointment of all Independent Directors for an initial period of 5 years w.e.f 1st April, 2014.

G) Directors' Nomination and Remuneration Policy

The initiation of the process of determining the Remuneration of the Directors is done by the general



body of shareholders by approving the overall maximum managerial remuneration that may be made payable to the Directors. Within this overall limit, the actual payout is decided by the Board, on the specific recommendation of the Nomination, Remuneration and Compensation Committee (comprising of all non-executive Directors, with majority of them being independent).

The document evidencing the process of determination of remuneration of Directors, i.e the latest Recommendation Report issued by the NRC Committee is attached as **Annexure-VII** to this Report.

Recommended Salary for WTD for FY 2014-15

| | | (0 | ····/ |
|----------------------|-------|--------------|-------|
| Whole Time | Fixed | Variable | Total |
| Directors | C | Compensation | |
| Satya Narayanan R | 64.40 | 30.30 | 94.70 |
| Gautam Puri | 64.40 | 30.30 | 94.70 |
| Nikhil Mahajan | 62.68 | 29.33 | 92.00 |

(Figures in₹ lacs)

Recommendation for commission payable for the Non-Executive directors FY 2014-15

| Non-Executive | Commission Payable for |
|--------------------|--------------------------|
| Directors Name | FY 2014-15 |
| Mr. Sridar Iyengar | 0.25% of the net profits |
| Mr. Safir Anand | 0.15% of the net profits |
| Mr. Viraj Tyagi | 0.15% of the net profits |
| Mr. Kamil Hasan | 0.15% of the net profits |

H) Details of CL ESOP 2008 Scheme

Continued on next page



| Name of the | Category of the | No. of | No. of | No. of | Total no. of | No. of | Exercise | Variation of terms of | Money realized by | Total no. |
|--------------------|---------------------------------------|---|---------|-----------|-------------------------|--------|-------------|---|---------------------|---------------------|
| Grantee | Grantee | Options | Options | Options | shares after | Option | price | options | exercise of options | of |
| | | Granted | Vested | Exercised | exercising of option | lapsed | (in₹ Per | | (amount in₹) | options in force |
| | | | | | option | | option) | | | intorce |
| Mr. Sridar | Independent Non- | 4,000 | 1,600 | 2400 | 2400 | 0 | 300 | Exercise Period was | 720,000 | 1,600 |
| lyengar | Executive Director | | | | | | | increased from 36 months | | |
| | | | | | | | | to 60 months in Jan, 2013 | | |
| | | | | | | | | | | |
| Mr | Non- Executive | 142,857 | 142,857 | 0 | 0 | 0 | 350 | Exercise Period was | 0 | 142,857 |
| Shantanu | Director of | | | | | | | increased from 36 months | | |
| Prakash | SubsidiaryCompany | | | | | | | to 60 months in Sep, 2014 | | |
| | | | | | | | | | | |
| Mr. Safir | Independent Non- | 4,000 | 1,600 | 2400 | 2400 | 0 | 300 | Exercise Period was | 720,000 | 1,600 |
| Anand | Executive Director | | | | | | | increased from 36 months to 60 months in Jan, 2013 | | |
| | | | | | | | | 10 00 1101111311341, 2013 | | |
| | | | | | | | | | | |
| Mr. Viraj Tvogi | Independent Non- executiveDirector | 4,000 | 1,600 | 2400 | 2400 | 0 | 300 | Exercise Period was increased from 36 months | 720,000 | 1,600 |
| Туаді | executiveDirector | | | | | | | to 60 months in Jan, 2013 | | |
| | | | | | | | | | | |
| AjitKumar | Employee | 6,500 | 0 | 1,000 | 1,000 | 3,000 | 175/430 | None | 0 | 2500 |
| Ајнкита | Linpioyee | 0,500 | 0 | 1,000 | 1,000 | 5,000 | 1/5/450 | None | 0 | 2500 |
| | | | | | | | | | | |
| | | | | | | | | | | |
| Johnson KV | Employee | 1,000 | 0 | 0 | 0 | 1,000 | 175 | None | 0 | 0 |
| | | | | | | | | | | |
| | | | | | | | | | | |
| | | | | | | | | | | |
| Akash Goel | Employee | 1,000 | 0 | 250 | 250 | 750 | 175 | None | 0 | 0 |
| | | | | | | | | | | |
| | | | | | | | | | | |
| | | | | | | | | | | |
| Rachna Sharma | Employee | 3,000 | 0 | 250 | 250 | 750 | 175/430 | None | 0 | 2000 |
| Sharma | | | | | | | | | | |
| | | | | | | | | | | |
| Vinod Bhan | Employee | 1,000 | 0 | 0 | 0 | 1,000 | 175 | None | 0 | 0 |
| Three brian | z.npiojec | ,,,,,,,,,,,,,,,,,,,,,,,,,,,,,,,,,,,,,,, | Ŭ | Ū | Ū | 1,000 | 175 | | | Ū |
| | | | | | | | | | | |
| | | | | | | | | | | |
| Pawan | Employee | 1,500 | 0 | 0 | 0 | 1,500 | 175 | None | 0 | 0 |
| Sharma | | | | | | | | | | |
| | | | | | | | | | | |
| | | | | | | | | | | |
| Piyush | Employee of | 11,500 | 6,750 | 0 | 0 | 0 | 210/430 | None | 0 | 11,500 |
| Gupta | SubsidiaryCo. | | | | | | | | | |
| | | | | | | | | | | |



| Name of the Grantee | Category of the Grantee | No. of Options Granted | No. of Options Vested | No. of Options Exercised | Total no. of sharesafter exercising of option | No. of Option lapsed | Exercise price (in₹ Per option) | Variation of terms of options | Money realized by exercise of options (amount in₹) | Total no. of options in force |
|------------------------|----------------------------|------------------------------|-----------------------------|--------------------------------|--|----------------------------|---|----------------------------------|--|--|
| Sanjeev Srivastava | Employee | 25,000 | 15,000 | 0 | 0 | 0 | 210/430 | None | 0 | 25,000 |
| Vivek Garg | Employee | 7,000 | 2,500 | 0 | 0 | 0 | 262/430 | None | 0 | 7,500 |
| Himanshu Jain | Employee | 2,500 | | 0 | o | 0 | 430 | None | 0 | 2,500 |
| Niharika Mittal | Employee | 2,500 | | 0 | 0 | 0 | 430 | None | 0 | 2,500 |
| Ruchika Govila | Employee | 2,500 | | 0 | 0 | 0 | 430 | None | 0 | 2,500 |

The Corporate Governance report is attached as **Annexure-VIII** to this Report.

31. Directors' Responsibility Statement

To the best of our knowledge and belief and according to the information and explanations obtained by us, your Directors make the following statements in terms of Section 134(3)(c) of the Companies Act, 2013:

a) in the preparation of the Annual Accounts, the applicable Accounting Standards have been followed and no material departures have been made from the same;

b)appropriate Accounting Policies have been selected and applied consistently and they have made judgments and estimates that are reasonable and prudent so as to give a true and fair view of the state of affairs of the Company on 31st March, 2015 and of the Profit and Loss of the Company for the year ended on that date;

c) proper and sufficient care has been taken for the maintenance of adequate accounting records in accordance with the provisions of the Companies Act, 2013 for safeguarding the assets of the Company and for preventing and detecting fraud and other irregularities;

d) the Annual Accounts have been prepared on a going concern basis.



e) that proper internal financial controls were in place and that the financial controls were adequate and were operating effectively.

f) that systems to ensure compliance with the provisions of all applicable laws were in place and were adequate and operating effectively.

Acknowledgement

Your Directors take this opportunity to thank the Company's customers, shareholders, vendors and bankers for their support and look forward to their continued support in the future.

Your Directors also place on record their appreciation for the excellent contribution made by all employees who are committed to strong work ethics, excellence in performance and commendable teamwork and have thrived in a challenging environment.

For and on behalf of the Board of Directors

New Delhi

August 03, 2015

Sd/-Gautam Puri Sd/-Nikhil Mahajan

Vice Chairman & MD DIN: 00033548 Whole Time Director & CFO DIN: 00033404



Annexure-I

Form AOC-1

(Pursuant to first proviso to sub-section (3) of section 129 read with rule 5 of Companies (Accounts) Rules, 2014)

Statement containing salient features of the financial statement of subsidiaries/ associate companies/ joint ventures

PART "A": Subsidiaries

(Amount in ₹ Mn)

| S. No. | Name of the Subsidiary | Financial Period Ended | Reporting Currency and Exchange Rate | Share Capital (Nos. of Equity shares) | Reserves & Surplus | Total Assets | Total Liabilities | Invest ments | Turnover | Profit / (Loss) Before Taxation (PBT) | Provisions for Taxation | Profit / (Loss) After Taxation (PAT) | % of share holding |
|-----------|---|------------------------------|--|---|--------------------------|-----------------|----------------------|-----------------|----------|---|-------------------------------|--|--------------------------|
| 1 | Career Launcher Education Infrastructure and Services Limited | 31.03.2015 | N/A | 9248053 | 680.31 | 827.47 | 827.47 | 337.26 | 87.70 | 8.77 | 8.49 | 0.31 | 97.94 |
| 2 | Career Launcher Infrastructure Private Limited* | 31.03.2015 | N/A | 248468 | 220.64 | 538.97 | 538.97 | - | 27.35 | -21.02 | - | -11.07 | 100% |
| 3 | CL Media Private Limited | 31.03.2015 | N/A | 10000 | 245.96 | 383.57 | 383.57 | - | 301.69 | 107.03 | 22.04 | 99.89 | 100% |
| 4 | CL Higher Educational Services Private Limited | 31.03.2015 | N/A | 6576 | -0.10 | - | - | - | 0.35 | 0.22 | - | 0.22 | 65.76 |
| 5 | G K Publications Private Limited | 31.03.2015 | N/A | 190000 | 16.50 | 239.14 | 239.14 | - | 169.40 | -2.71 | - | -1.90 | 100% |
| 6 | Kestone Integrated Marketing Services Private Limited | 31.03.2015 | N/A | 1000000 | 179.61 | 443.88 | 443.88 | 0.67 | 1,013.01 | 98.98 | 32.34 | 66.83 | 100% |
| 7 | Kestone Asia Hub Pte Ltd., | 31.03.2015 | SGD | 14001 | -0.22 | 0.02 | 0.02 | - | 0.00 | -0.01 | 0.00 | -0.01 | 100% |
| | Singapore# | | INR | 14001 | -8.66 | 0.19 | 0.19 | - | 0.55 | 0.22 | 0.00 | 0.22 | 100% |

*Wholly owned Subsidiary of Career Launcher Education Infrastructure & Services Limited

99.99% Subsidiary of Kestone Integrated Marketing Services Private Limited

Notes:

- 1. Names of subsidiaries which are yet to commence operations : None
- 2. 2. Names of subsidiaries which have been liquidated or sold during the year : None



Part "B": Associates and Joint Ventures

Statement pursuant to Section 129 (3) of the Companies Act, 2013 related to Associate Companies and Joint Ventures

| Nar | ne of the Associates/Joint Ventures | |
|-----|--|------|
| | | |
| | | |
| 1. | Latest audited Balance Sheet Date | N.A. |
| | | |
| 2. | Shares of Associate / Joint Ventures held by the | |
| Con | npany on the year end | |
| | | |
| No. | | N.A. |
| Am | ount of Investment in Associate/Joint Venture | |
| | | |
| Ext | end of Holding % | |
| 3. | Description of how there is significant influence | N.A. |
| | | |
| | | |
| | | |
| 4. | Reason why the associate/joint Venture is not | N.A. |
| con | solidated | |
| 5. | Net worth attributable to Shareholding as per latest | N.A. |
| aud | ited Balance Sheet | |
| 6. | Profit / Loss for the year | N.A. |
| i. | Considered in Consolidation | |
| ii. | Not Considered in Consolidation | |

(Amountin Mn)

Notes:

- 1. Names of associates or joint ventures which are yet to commence operations: None
- 2. Names of associates or joint ventures which have been liquidated or sold during the year: None

For Haribhakti & Co. LLPFor and on behalf of Board of Directors of
Chartered AccountantsICAI Firm Registration No.:103523WCL Educate Limited

Sd/-Raj Kumar Agarwal Partner

ICAI Membership No.:074715

Place: New Delhi Date : 23 June, 2015 Sd/-Gautam Puri Vice Chiarman & Managing Director

DIN: 00033548

Place: New Delhi Date : 23 June, 2015 Sd/-Nikhil Mahajan Director & CFO

DIN: 00033404

Sd/-Rachna Sharma Company Secretary ICSI Membership No.: A17780



Annexure-II

Particulars of Employees and Related disclosure

Pursuant to Section 197(12) of the Companies Act, 2013 read with Rules 5(2) and 5(3) of the Companies (Appointment and Remuneration of Managerial Personnel) Rules, 2014

| S. No. | Name of the Employee | Designation | Gross Remuneration paid (Rs in Lacs) | Nature of employment | Educational Qualification | Experience (in years) | Date of Joining | Age | Previous employment the | Equity holding in Company |
|-----------|-------------------------|--|---|--------------------------------|---|--------------------------|--|-----|--|---------------------------------|
| 1 | Satya Narayanan .R | Chairman and Whole-Time Director | 83.95 | Whole Time Employee | PGDM, IIM (Banglore), B.Sc (C.S.) | 19 | 25.04.1996 (Since Incorporation) | 45 | Marketing Executive, Ranbaxy Laboratories Ltd (1993-95) | 22.00% |
| 2 | Gautam Puri | Vice Chairman and Managing Director | 83.95 | Whole Time Employee | PGDB, IIM (Banglore), B.E. (Chem.) | 19 | 25.04.1996 (Since Incorporation) | 50 | Vam Organics Chemicals Limited | 22.00% |
| 3 | Nikhil Mahajan | Chief Financial Officer and Whole-Time Director | 81.53 | Whole Time Employee | PGDM, IIM (Banglore), B.Tech (Elect.) | 18 | 28.12.1998 | 44 | Executive Assistant, Modipon Fibers Company(1996-98) | 0.60% |



Annexure-III

CORPORATE SOCIAL RESPONSIBILITY (CSR) POLICY:

With the advent of the Companies Act, 2013 constitution of a Corporate Social Responsibility Committee of the Board and formulation of a Corporate Social Responsibility Policy became a mandatory requirement. Therefore, the Company seeks to formulate a robust CSR Policy which encompasses its philosophy and guides its sustained efforts for undertaking and supporting socially useful programs for the welfare & sustainable development of the society.

A. CSR Vision:

To accomplish passionate commitment to the social obligation towards social, financial and educational upliftment of people belonging to economically weaker sections of the society.

B. Constitution of CSR Committee:

Pursuant to Section 135 (1) of the Companies Act, 2013, and the Companies (Corporate Social Responsibility Policy) Rules, 2014, both of which came into force on 1st day of April 2014, every company having net worth of rupees five hundred crore or more, or turnover of rupees one thousand crore or more or a net profit of rupees five crore or more during any financial year shall constitute a Corporate Social Responsibility Committee of the Board consisting of three or more directors, out of which at least one director shall be an independent director.

In compliance with the above provisions, the Corporate Social Responsibility (CSR) Committee of the Company was constituted on April 29 2014, to comprise of:

- 1. Mr. Safir Anand, Chairman
- 2. Mr. Satya Narayanan .R, Member, and
- 3. Mr. Gautam Puri, Member

C. Duties and responsibilities of the CSR Committee:

The Corporate Social Responsibility Committee shall:

(i) formulate and recommend to the Board, a Corporate Social Responsibility Policy which shall indicate the activities to be undertaken by the company as specified in Schedule VII;

(ii) recommend the amount of expenditure to be incurred on the activities referred to in clause (*a*); and

(iii) monitor the Corporate Social Responsibility Policy of the company from time to time.

(iv) The CSR Committee shall monitor the implementation of the CSR Policy and CSR Plan. For this purpose, the CSR Committee shall meet at such intervals, as it may deem necessary.

(v) In discharge of CSR functions of the Company, the CSR Committee shall be directly responsible to the Board for any act that may be required to be done by the CSR Committee in furtherance of its statutory obligations, or as required by the Board.

D. Duties and responsibilities of the Board of Directors:

The Board of Directors of the Company shall:

(i) after taking into account the recommendations made by the CSR Committee, approve the CSR Policy for the Company and disclose the contents of such policy in its Board Report and also place it on the Company's website.

(ii) ensure that the activities as are included in CSR Policy of the Company are undertaken by the Company.

(iii) ensure that the Company spends, in every financial year, at least 2% of the average net profits of the Company made during the three immediately preceding financial years in pursuance of its CSR Policy.

The Board shall include in its Report the annual report on CSR Projects as per the format prescribed from time to time.

E. Key Areas of Corporate Social Responsibility:



The Company is eligible to undertake any of the following suitable/rightful activity as specified in Schedule VII to the Act and also amended from time to time:

(i) eradicating hunger, poverty and malnutrition, promoting health care including preventive health care and sanitation and making available safe drinking water;

(ii) promoting education, including special education and employment enhancing vocation skills especially among children, women, elderly, and the differently abled and livelihood enhancement projects;

(iii) promoting gender equality, empowering women, setting up homes and hostels for women and orphans; setting up old age homes, day care centres and such other facilities for senior citizens and measures for reducing inequalities faced by socially and economically backward groups;

(iv) ensuring environmental sustainability, ecological balance, protection of flora and fauna, animal welfare, agro-forestry, conservation of natural resources and maintaining quality of soil, air and water;

(v) protection of national heritage, art and culture including restoration of buildings and sites of historical importance and works of art; setting up public libraries; promotion and development of traditional art and handicrafts;

(vi) measures for the benefit of armed forces veterans, war widows and their dependents;

(vii) training to promote rural sports, nationally recognised sports, paralympic sports and Olympic sports;

(viii) contribution to the Prime Minister's National Relief Fund or any other fund set up by the Central Government for socio-economic development and relief and welfare of the Scheduled Castes, the Scheduled Tribes, other backward classes, minorities and women;

(ix) contributions or funds provided to technology incubators located within academic institutions which are approved by the Central Government (x) rural development projects.

(xi) slum area development."

F. Identification of CSR Projects:

(i) CSR Projects need to be identified and planned for approval of the CSR Committee, with estimated expenditure and phase wise implementation schedules.

(ii) The Company shall ensure that in identifying its CSR Projects, preference shall be given to the local area and areas around which the Company (including its Units) operates. However, this shall not bar the Company from pursuing its CSR objects in other areas.

(iii) As a cardinal principle, the CSR Projects shall be identified on the basis of a detailed assessment survey. Every year, the CSR Budget, along with its implementation schedule shall be presented to the Board, by the CSR Committee, for its approval.

(iv) The Chairman and the Managing Director of the Company are authorized severally to decide the Projects to be implemented as approved by the CSR Committee.

(v) The CSR Committee may engage external professionals/firms/agencies if required for the purpose of identification of CSR Projects.

G. Implementation of CSR Projects

(i). The Company may itself undertake the CSR activities, as per its CSR Policy, as projects, or programs, or activities (either new or outgoing);

(ii). The Board of the Company may decide to undertake its CSR activities, approved by the CSR Committee, through a Registered Trust, or a Registered Society, or a Company established by the Company, or its Holding or subsidiary or associate company under Section 8 of the Act, or otherwise;

(iii). The Company may also collaborate with other companies, including its Group Companies, for undertaking projects or programs or CSR activities in such a manner that the CSR Committees of respective Companies are in a position to report



separately on such projects or programs in accordance with the CSR Rules.

(iv). The CSR Committee may engage external professionals/firms/agencies if required, for the purpose of implementation of its CSR Projects.

(v). The Company may implement the identified CSR Projects through Agencies, subject to the condition that:

(a) The activities pursued by the Agency are covered within the scope and ambit of Schedule VII to the Act;

(b) The Agency has an established track record of at least three years in undertaking similar programs or projects;

Provided that such expenditure shall not exceed 5% of the total CSR expenditure of the Company in one Financial Year, and the Company shall specify the Project to be undertaken through the Agency, the modalities of utilization of funds on such Projects and the monitoring and reporting mechanism.

(vi). The Company may collaborate with other companies, including its holding and subsidiary Companies and Group Companies if required, for fulfilling its CSR objects through the Implementing Agency, provided that the CSR Committees of respective companies are in a position to monitor separately such Projects.

H. Monitoring Mechanism:

The CSR Committee will review and monitor the progress of CSR Project periodically and report to the Board at regular interval.

I. Fund allocation and Others :

CSR Funds

The corpus for the purpose of carrying on the aforesaid activities would include the followings:

(i) 2% of the average Net Profits of the Company made during the three immediately preceding Financial Years (calculated in accordance with the provisions of Section 198, excluding any profit arising from any overseas branch or branches of the Company, whether operated as a separate Company or otherwise)

(ii) any income arising there from.

(iii) surplus arising out of CSR activities carried out by the company and such surplus shall not form a part of business profit of the company.

CSR Expenditure

CSR Expenditure shall include all expenditure including contribution to corpus, for projects or programs relating to CSR activities approved by the Board on the recommendation of its CSR Committee, but will not include any expenditure on an item not in conformity or not in line with activities which fall within the purview of Schedule VII of the Act.

Others

The CSR Committee shall ensure that major portion of the CSR expenditure in the Annual Plan shall be for the Projects as per CSR objectives. However, there shall not be any preference given to any particular projects for budgetary allocation and it shall be made purely as per the identified CSR Projects on need basis.

J. Review Periodicity and amendment:

(i) CSR Policy may be revised/modified/amended by the CSR Committee as it may deem fit.

(ii) The CSR Committee shall review the Policy every two years unless such revision is necessitated earlier.



Annexure IV

FORM NO. MGT 9

EXTRACT OF ANNUAL RETURN

As on the financial year ended on 31.03.2015

Pursuant to Section 92 (3) of the Companies Act, 2013 and rule 12(1) of the Companies (Management & Administration) Rules, 2014.

I. REGISTRATION & OTHER DETAILS:

| S. No. | Particulars | Details |
|--------|--|---|
| 1. | CIN | U74899DL1996PLC078481 |
| 2. | Registration Date | 25.04.1996 |
| 3. | Name of the Company | CL Educate Limited |
| 4. | Category/Sub-category of the Company | Unlisted Public Limited Company / Limited by Shares |
| 5. | Address of the Registered office & contact details | A-41, Espire Building, Lower Ground Floor, Mohan Co-operative Industrial Area, Main Mathura Road, New Delhi – 110 044 Tel. No.: +91 11 – 4128 0800 / 1100, Fax No.: +91 11 - 4128 1101 |
| 6. | Whether listed company | No |
| 7. | Name, Address & contact details of the Registrar & Transfer Agent, if any. | Karvy Computershare Private Limited Karvy Selenium Tower B, Plot 31-32, Gachibowli, Financial District, Nanakramguda, Hyderabad – 500 032, Telangana State Tel. No.: +91 40 33211500 Email Id: <u>support@karvy.com</u> |

II. PRINCIPAL BUSINESS ACTIVITIES OF THE COMPANY (All the business activities contributing 10 % or more of the total turnover of the company shall be stated)

| S. No. | Name and Description of main products / services | NIC Code of the Product/service* | % (approx.) to total turnover of the Company |
|-----------|---|--|---|
| 1 | Education | 855 - Educational Support Services | 77.00 |
| 2 | Education | 8522- Technical and vocational secondary education | 20.00 |

*As per National Industrial Classification 2008



III. PARTICULARS OF HOLDING /SUBSIDIARY AND ASSOCIATE COMPANIES (As on 31st March, 2015)

| S.No. | Name and Address of the Company | CIN/GLN | Holding /Subsidiary/ Associate | % of shares held | Applicable Section |
|-------|---|-----------------------|--------------------------------------|---------------------|--------------------|
| 1 | Career Launcher Education Infrastructure and Services Limited (CLEIS) | U70101DL2005PLC137699 | Subsidiary | 97.94 | 2(87)(ii) |
| 2 | Career Launcher Infrastructure Private Limited | U45200DL2008PTC174240 | Indirect Subsidiary | 100.00 by CLEIS | 2(87)(ii) |
| 3 | CL Media Private Limited | U74300DL2008PTC173449 | Subsidiary | 100.00 | 2(87)(ii) |
| 4 | CL Higher Educational Services Private Limited | U80302DL2011PTC222963 | Subsidiary | 65.76 | 2(87)(ii) |
| 5 | Kestone Integrated Marketing Services Private Limited | U73100DL1997PTC186183 | Subsidiary | 100.00 | 2(87)(ii) |
| 6 | G K Publications Private Limited | U22110DL2001PTC111015 | Subsidiary | 100.00 | 2(87)(ii) |
| 7 | Kestone Asia Hub Pte. Ltd. (Singapore) | U51102DL1996PTC081329 | Indirect Subsidiary | 99.99 by Kestone | 2(87)(ii) |

IV. SHARE HOLDING PATTERN (Equity & Preference Share Capital Breakup as percentage of Total Equity & Preference)

(i) Category –wise Share Holding

| Category of Shareholders | | Shares held e year[As or | | | No. of Sl | % Change during | | | |
|-----------------------------|-------|-----------------------------|-------|-------------------------|-----------|--------------------|-------|----------------------|----------|
| | Demat | Physical | Total | % of Total Shares | Demat | Physical | Total | % of Total Shares | the year |

A. Promoters

| (1) Indian | | | | | | | | | |
|-----------------------|---|---------|---------|-------|---------|------|---------|-------|--------|
| a) Individual/ HUF | | 6459181 | 6459181 | 68.58 | 6478653 | 7134 | 6485967 | 55.70 | -12.88 |
| b)Central Govt | - | - | - | | - | - | - | - | - |



| Category of Shareholders | | Shares held a e year[As on | | | No. of Sha | | he end of th rch-2015] | ne year[As on | % Change during |
|-----------------------------|-------|-------------------------------|---------|-------------------------|------------|----------|---------------------------|----------------------|--------------------|
| | Demat | Physical | Total | % of Total Shares | Demat | Physical | Total | % of Total Shares | the year |
| c) State | - | - | - | | - | - | - | - | - |
| Govt(s) | | | | | | | | | |
| d) Bodies | - | 786859 | 786859 | 8.36 | 1152453 | 92740 | 1245193 | 10.69 | 2.33 |
| Corp. | | | | | | | | | |
| e) Banks / FI | - | - | - | | - | - | - | - | - |
| f) Any other | - | 7760 | 7760 | 0.08 | - | 9760 | 9760 | 0.08 | |
| Society | | | | | | | | | |
| (Careeer | | | | | | | | | |
| Launcher | | | | | | | | | |
| Employee | | | | | | | | | |
| Welfare | | | | | | | | | |
| Society | | | | | | | | | |
| (CLEWS) | | | | | | | | | |
| Sub- Total (A) | - | 7253800 | 7258300 | 77.02 | 7631106 | 109814 | 7740920 | 66.47 | -10.55 |
| (1) | | | | | | | | | |
| (2) Foreign | | | | | | | | | |
| a) NRIs – | - | - | - | - | - | - | - | - | - |
| Individuals | | | | | | | | | |
| b)Other- | - | - | - | - | - | - | - | - | - |
| Individuals | | | | | | | | | |
| c) Bodies | - | - | - | - | - | - | - | - | - |
| Corp. | | | | | | | | | |



| Category of Shareholders | No. of Shares held at the beginning of No. of Shares held at the end of the year[As on the year[As on 31-March-2014] 31-March-2015] | | | | | | % Change during | | |
|--|---|----------|---------|-------------------------|---------|----------|--------------------|----------------------|----------|
| | Demat | Physical | Total | % of Total Shares | Demat | Physical | Total | % of Total Shares | the year |
| d) Banks/FI | - | - | - | - | - | - | - | - | - |
| e) Any other | - | - | - | - | - | - | - | - | - |
| Sub-Total (A) (2) | | - | - | | - | - | - | - | - |
| Total Shareholding of Promoter (A) = (A) (1) + (A) (2) | - | 7253800 | 7258300 | 77.02 | 7631106 | 109814 | 7740920 | 66.47 | -10.55 |
| B. Public Shareholding | | | | | | | | | |
| 1. Institutions | | | | | | | | | |
| a) Mutual Funds | | | | - | | | | - | |
| b) Banks / FI | - | - | - | - | 594233 | | 594233 | 5.10 | 5.10 |
| c) Central Govt | - | - | - | - | - | - | - | - | - |
| d) State Govt(s) | - | - | - | - | - | - | - | - | - |
| e) Venture Capital Funds | - | 225758 | 225758 | 2.40 | 108790 | 267619 | 376409 | 3.23 | 0.83 |
| f) Insurance Companies | - | - | - | - | - | - | - | - | - |

| Category of Shareholders | | | at the begin 31-March-20 | | No. of Sha | | he end of th arch-2015] | ne year [As on | % Change during the year |
|--|-------|----------|-----------------------------|-------------------------|------------|----------|----------------------------|----------------------|--------------------------------|
| | Demat | Physical | Total | % of Total Shares | Demat | Physical | Total | % of Total Shares | |
| g) FIIs | - | - | - | - | - | - | - | | - |
| h) Foreign Venture Capital Funds | - | 59952 | 59952 | 0.63 | | 59952 | 59952 | 0.51 | -0.12 |
| i) Others (specify) | - | - | - | - | - | - | - | - | |
| Sub-total (B)(1):- | - | 285710 | 285710 | 3.03 | 703023 | 327571 | 1030594 | 8.84 | 5.81 |
| 2. Non- Institutions | | | | | | | | | |
| a) Bodies Corp. | | | | | | | | | |
| i) Indian | - | 211272 | 211272 | 2.24 | 83868 | 179678 | 263546 | 2.30 | 0.06 |
| ii) Overseas | - | - | - | - | - | - | - | - | - |
| b) Individuals | | | | | | | | | |
| i) Individual shareholders holding nominal share capital up to Rs. 1 lakh | - | 129295 | 129295 | 1.38 | 29893 | 133605 | 163498 | 1.38 | - |
| ii) Individual shareholders holding nominal share capital in excess of Rs 1 lakh | - | 746828 | 746828 | 7.93 | 210386 | 220867 | 431253 | 3.70 | -4.23 |



| Category of Shareholders | | | at the begini 31-March-20 | | No. of Sha | | he end of th arch-2015] | e year [As on | % Change during |
|---|-------|----------|------------------------------|-------------------------|------------|----------|----------------------------|----------------------|--------------------|
| | Demat | Physical | Total | % of Total Shares | Demat | Physical | Total | % of Total Shares | the year |
| c) Others (specify) | - | - | - | - | - | - | - | - | - |
| Non Resident Indians | - | 20433 | 20433 | 0.22 | - | 21233 | 21233 | 0.18 | -0.04 |
| Overseas Corporate Bodies | - | 765747 | 765747 | 8.13 | 467293 | 959180 | 1426473 | 12.25 | 4.12 |
| Foreign Nationals | - | - | - | - | - | - | - | - | |
| Clearing Members | - | - | - | - | - | - | - | - | |
| Trusts/HUF | - | 4725 | 4725 | 0.05 | - | 567638 | 567638 | 4.88 | 4.83 |
| Foreign Bodies - D R | - | | | - | - | | | - | - |
| Sub-total (B)(2):- | - | 1878300 | 1878300 | 19.95 | 791440 | 2082201 | 2873641 | 24.69 | 4.74 |
| Total Public Shareholding (B)=(B)(1)+ (B)(2) | | 2164010 | 2164010 | 22.98 | 1494463 | 2409772 | 3904235 | 33.53 | 10.55 |
| C. Shares held by Custodian for GDRs & ADRs | - | - | - | - | - | - | - | - | - |
| Grand Total (A+B+C) | | 9417810 | 9417810 | 100.00 | 9125569 | 2519586 | 11645155 | 100.00 | 0.00 |



(i)(b). Details of **Preference Share Holding** as on March 31, 2014 and March 31, 2015 is mentioned below:

| Category of Shareholders | No. of Shares held at the beginning of the year[As on 31-March- 2014] | % of Total Shares | No. of Shares held at the end of the year[As on 31- March-2015] | % of Total Shares |
|--|--|-------------------|--|-------------------|
| Venture Capital Funds (Institutions-Public Shareholding) | 88955 | 17.79 | Nil | Nil |
| Overseas Body Corporate (Non-Institutions-Public Shareholding) | 411045 | 82.21 | Nil | Nil |
| Total | 500000 | 100.00 | - | - |

Note: On July 22, 2014, the 88955 and 411045 nos. of pref. shares were converted into 41861 and 193433 eq. shares respectively.

(ii) Shareholding of Promoter-

| S.No | Shareholder's Name | Shareholding at the beginning of the year (01.04.2014) | | | Sharehold (31.03.2015 | ling at the end of) | the year | % change in sharehol |
|------|---------------------------------|--|---|--|--------------------------|--|--|----------------------------|
| | | No. of Shares | % of total Shares of the company | %of Shares Pledged / encumbered to total shares | No. of Shares | % of total Shares of the company | %of Shares Pledged / encumbered to total shares | ding during the year |
| 1 | Mr. Satya Narayanan .R | 2549186 | 27.07 | 0.00 | 2562579 | 22.00 | 0.00 | -5.07 |
| 2 | Mr. Gautam Puri | 2549186 | 27.07 | 0.00 | 2562579 | 22.00 | 0.00 | -5.07 |
| 3 | Mr. Sreenivasan .R | 449698 | 4.77 | 0.00 | 449698 | 3.86 | 0.00 | -0.91 |
| 4 | Mr. Shiva Kumar Ramachandran | 449698 | 4.77 | 0.00 | 449698 | 3.86 | 0.00 | -0.91 |
| 5 | Mr. Sujit Bhattacharyya | 303062 | 3.22 | 0.00 | 303062 | 2.60 | 0.00 | -0.62 |
| 6 | Mr. Nikhil Mahajan | 69817 | 0.74 | 0.00 | 69817 | 0.60 | 0.00 | -0.14 |
| 7 | Bilakes Consulting | 786859 | 8.36 | 0.00 | 1245193 | 10.69 | 0.00 | 2.33 |



Private Limited

(iii) Change in Promoters' Shareholding (please specify, if there is no change)

| S. No. | Particulars | Shareholdin of the year (| g at the beginning 01.04.2014) | Cumulative Shareholding during the year (31.03.2015) | | |
|-----------|---|------------------------------|--|---|--|--|
| | | No. of shares | % of total shares of the company | No. of shares | % of total shares of the company | |
| 1 | At the beginning of the year 01.04.2014 Date wise Increase / Decrease in Promoters Shareholding during the year specifying the reasons for increase / decrease (e.g. allotment /transfer / bonus/ sweat equity etc.): | 7157506 # | 76.00 | # | | |
| 2 | At the end of the year 31.03.2015 | 7642626 | 65.63 | | | |

Allotment pursuant to share swap / Transfers among Promoters

| S. No. | Name of the Promoter | Shareholding | | Date | Increase/ Decrease In share Holding | Reason | Cumulative S during the ye (01-04-14 to g | |
|-----------|---------------------------------|--|--|------------|--|---|---|----------------------|
| | | No. of shares at the beginning 01.04.14/ End of the year 31.03.15 | % of total shares of the Company | | | | No. of Shares | % of total shares |
| 1 | Mr. Satya Narayanan .R | 2549186/ 2562579 | 27.07/22.00 | 05.09.2014 | 13393 | Allotment pursuant to Share Swap | 2562579 | 22.01 |
| 2 | Mr. Gautam Puri | 2549186/ 2562579 | 27.07/22.00 | 05.09.2014 | 13393 | Allotment pursuant to Share Swap | 2562579 | 22.01 |
| 3 | Mr. Sreenivasan .R | 449698/ 449698 | 4.77/3.86 | N.A. | N.A. | Change in % due to Increase in PUC* | 449698 | 3.86 |
| 4 | Mr. Shiva Kumar Ramachandran | 449698/ 449698 | 4.77/3.86 | N.A. | N.A. | Change in % due to Increase in PUC | 449698 | 3.86 |
| 5 | Mr. Sujit Bhattacharyya | 303062/ 303062 | 3.22/2.60 | N.A. | N.A. | Change in % due to Increase in | 303062 | 2.60 |



| 6 | Mr. Nikhil Mahajan | 69817/ 69817 | 0.74/0.60 | N.A. | N.A. | Change in % due to Increase in PUC | 69817 | 0.60 |
|---|---------------------------------------|--------------------|------------|------------|--------|---|---------|-------|
| 7 | Bilakes Consulting Private Limited | 786859/ 1245193 | 8.36/10.69 | 05.09.2014 | 458334 | Allotment pursuant to Share Swap | 1245193 | 10.69 |

(iv) Shareholding Pattern of top ten Shareholders: (Other than Directors, Promoters and Holders of GDRs and ADRs):

| S. N | Name of the Shareholder | Shareholding | | Date | Increase/ Decrease in share holding | Reason | Cumulative Sh during the yea 31-03-2015) | |
|------|---|---|---|------------|--|---|--|----------------------|
| | | No. of shares at the beginning 01.04.14/End of the year 31.03.15 | % of total shares of the Company | | norang | | No. of Shares | % of total Shares |
| 1 | GPE (India) Ltd. | 765747/ 1426473 | 8.13/ 12.25 | 22.07.2014 | 193433 | Conversion of CCPS | 959180 | 9.93 |
| | | | | 05.09.2014 | 230000 | Preferential Allotment | 1189180 | 10.42 |
| | | | | 16.09.2014 | 237293 | Preferential Allotment | 1426473 | 12.25 |
| 2 | Housing Development Finance Corporation Limited | Nil (at the beginning)/ 594233 | Nil/ 5.10 | - | Nil | Preferential Allotment of Shares | 594233 | 5.10 |
| 3 | SP Family Trust (Shares transferred by Mr. Shantanu Prakash) | 334903/ 562913 | 3.55/ 4.83 | 05.09.2014 | 228010 | Allotment pursuant to Share Swap | 562913 | 4.83 |
| 4 | Gaja Trustee Company Private Limited | 225758/ 376409 | 2.40/ 3.23 | 22.07.2014 | 41861 | Conversion of CCPS | 267619 | 2.77 |
| | | | | 05.09.2014 | 108790 | Allotment pursuant to Share Swap | 376409 | 3.23 |
| 5 | Edelweiss Finance & Investments Limited | 119904/ 119904 | 1.27/ 1.03 | - | Nil | Change in % due to Increase in | 119904 | 1.03 |



PUC

PUC

| 6 | M/s Mauritius | GHIOF | 59952/ 59952 | 0.64/ 0.51 | - | Nil | Change in % due to Increase in PUC | 59952 | 0.51 |
|----|---------------------------------------|--------------------|-------------------------------------|---------------|------------|-------|---|-------|------|
| 7 | Dhandaai Investment Private Lim | | NIL (at the beginning)/ 59524 | NIL/ 0.51 | - | Nil | Allotment pursuant to Share Swap | 59524 | 0.51 |
| 8 | Mr. Rakesh | Mittal | 45707/ 58624 | 0.49/ 0.50 | 05.09.2014 | 12917 | Preferential Allotment | 58624 | 0.50 |
| 9 | Mr. N. Narayanan | Lakshmi | 47961/ 47961 | 0.51/ 0.41 | - | Nil | Change in % due to Increase in PUC | 47961 | 0.41 |
| 10 | Cipher Advisors Limited | Capital Private | 47284/ 47284 | 0.50/ 0.41 | | Nil | Change in % due to Increase in PUC | 47284 | 0.41 |

(iv) Shareholding of Directors and Key Managerial Personnel:

| S No. | Name of the Director/ Key Managerial Personnel | Shareholding | | Date | Increase/ Decrease In share holding | Reason | Cumulative during the ye 31-03-2015) | Shareholding ear (01-04-14 to |
|----------|---|---|---|------------|--|---|--|----------------------------------|
| | Personner | No. of shares at the beginning 01.04.14/End of the year 31.03.15 | % of total shares of the Company | | nording | | No. of Shares | % of total Shares |
| 1 | Mr. Satya Narayanan .R | 2549186/ 2562579 | 27.07/ 22.00 | 05.09.2014 | 13393 | Allotment pursuant to Share Swap | 2562579 | 22.01 |
| 2 | Mr. Gautam Puri | 2549186/ 2562579 | 27.07/ 22.00 | 05.09.2014 | 13393 | Allotment pursuant to Share Swap | 2562579 | 22.01 |
| 3 | Mr Nikhil Mahajan | 69817/ 69817 | 0.74/ 0.60 | N.A. | N.A. | Change in % due to Increase in PUC | 69817 | 0.60 |



| 4 | Mr. Sridar Iyengar | 800/ 1600 | 0.01/ 0.01 | 05.09.2014 | 800 | Allotment under ESOP | 1600 | 0.01 |
|----|---|--------------|---------------|------------|-----|-------------------------|------|------|
| 5 | Mr. Kamil Hasan | 0 | 0.00 | - | 0 | NIL | 0 | 0.00 |
| 6 | Mr. Viraj Tyagi | 800/ 1600 | 0.01/ 0.01 | 05.09.2014 | 800 | Allotment under ESOP | 1600 | 0.01 |
| 7 | Mr. Safir Anand | 800/ 1600 | 0.01/ 0.01 | 05.09.2014 | 800 | Allotment under ESOP | 1600 | 0.01 |
| 8 | Mr. Gopal Jain | 0 | 0.00 | - | 0 | NIL | 0 | 0.00 |
| 9 | Ms. Sangeeta Modi | 0 | 0.00 | - | 0 | NIL | 0 | 0.00 |
| 10 | Ms. Madhumita Ganguli | 0 | 0.00 | - | 0 | NIL | 0 | 0.00 |
| 11 | Ms. Rachna Sharma, Company Secretary, KMP | Nil/ 250 | 0.00/ 0.00 | 05.09.2014 | 250 | Allotment under ESOP | 250 | 0.00 |

V. INDEBTEDNESS - Indebtedness of the Company including interest outstanding/accrued but not due for payment.

| | | | | | (Figutres in ₹ Mn) |
|-----------|--|---|--------------------|----------|-------------------------|
| S. No. | Particulars | Secured Loans excluding deposits | Unsecured Loans | Deposits | Total Indebtedness |
| 1 | Indebtedness at the beginning of the financial year (01.04.2014) | | | | |
| | i) Principal Amount ii) Interest due but not paid | 67.45 Nil | - | - | 67.45 Nil |
| | iii) Interest accrued but not due | 0.29 | - | - | 0.29 |
| 2 | Total (i+ii+iii) Change in Indebtedness during the financial year | 67.45 | | | 67.45 |
| | * Addition * Reduction Net Change | 94.00 63.79 30.21 | - | - - | 94.00 63.79 30.21 |
| 3 | Indebtedness at the end of the financial year (31.03.2015) | | | | |
| | i) Principal Amount ii) Interest due but not paid | 97.66 Nil | - | - | 97.66 Nil |
| | iii) Interest accrued but not due Total (i+ii+iii) | 6.61 98.32 | - | - | 6.61 98.32 |

Note: The above details does not include the OD limit of Rs. 34.10 Crores



VI. REMUNERATION OF DIRECTORS AND KEY MANAGERIAL PERSONNEL-

A. Remuneration to Managing Director, Whole-time Directors and/or Manager:

| | | | | | (Rs. In Lacs) |
|--------|---|--|--------------------|-----------------------|---------------|
| S. No. | Particulars of Remuneration | Name of MD/WTD/ Manager | | | Total Amount |
| | | Mr. Satya Narayanan .R | Mr. Gautam Puri | Mr. Nikhil Mahajan | |
| 1 | Gross salary* | | | | |
| | (a) Salary as per provisions contained in section 17(1) of the Income-tax Act, 1961 | 67.31 | 67.31 | 57.24 | 191.86 |
| | (b) Value of perquisites u/s 17(2) Income- tax Act, 1961 | 0.39 | 0.39 | 0.39 | 1.17 |
| | (c) Profits in lieu of salary under section 17(3) Income- tax Act, 1961 | - | - | - | - |
| 2 | Stock Option | - | - | - | - |
| 3 | Sweat Equity | | - | - | - |
| 4 | Commission - as % of profit - others, specify | - | - | - | - |
| 5 | Others # | - | - | - | - |
| | Total (A) | 67.70 | 67.70 | 57.63 | 193.03 |
| | Ceiling as per the Act | Rs. 263.48 Lakhs in case of inadequacy of profits, and Rs. 68.38 Lakhs in case of adequacy of profits (As re-commended by the Nomination, Remuneration and Compensation Committee and subsequently approved. | | | |

* Also includes the Provident Fund

w.e.f. 01.11.2014, the total compensation payable to Mr. Nikhil Mahajan is split into 2 parts, whereby an amount equivalent to 10,000 AED per month (Exchange rate @ 16.50/-) is paid to him as salary from Dubai operations in his capacity as General Manager, Dubai operations and the balance amount is paid in India in his capacity as an Executive Director & CFO. The foreign income is not included in the above salary.



B. Remuneration/Commission to other directors (Independent Directors)

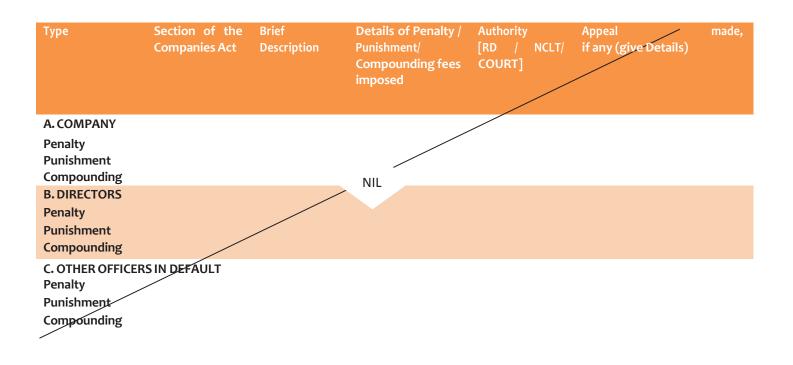
| S.No. | Particulars of Remuneration | ars of Remuneration Name of Directors | | | | (Rs, in Lacs) Total Amount |
|--------|---|---|--------------------|--------------------|-----------------|-------------------------------|
| 2.110. | | Mr. Sridar lyengar | Mr. Viraj Tyagi | Mr. Safir Anand | Mr. Kamil Hasan | Total Amount |
| 1 | Independent Directors | | | | | |
| | Fee for attending board committee meetings | - | - | - | - | - |
| | Commission | 1.70 | 1.03 | 1.03 | 1.03 | 4.79 |
| | Others, please specify | - | - | - | - | - |
| | Total (1) | | | | | |
| 2 | Other Non-Executive Directors | | | | | |
| | Fee for attending board committee meetings | - | - | - | - | - |
| | Commission | - | - | - | - | - |
| | Others, please specify | - | - | - | - | - |
| | Total (2) | - | - | - | - | - |
| | Total (B)=(1+2) | 1.70 | 1.03 | 1.03 | 1.03 | 4.79 |
| | Total Managerial Remuneration (A+B) | | | | | 197.82 |
| | Overall Ceiling as per the Act | 6.83 lakhs (being 1% of the net profits of the Company calculated 198 of the Companies Act, 2013) | | | | lculated as per sec |

C. REMUNERATION TO KEY MANAGERIAL PERSONNEL OTHER THAN MD/MANAGER/WTD

(Rs. In Lacs)

| S. | Particulars of Remuneration | Key Managerial Personnel | | |
|-----|--|--------------------------|------------------------|-------|
| No. | | CEO | CS (Ms. Rachna Sharma) | Total |
| 1 | Gross salary | | | |
| | (a) Salary as per provisions contained in section 17(1) of the Income-tax Act, 1961 | | 14.51 | 14.51 |
| | (b) Value of perquisites u/s 17(2) Income-tax Act, 1961 | | .02 | .02 |
| | (c) Profits in lieu of salary under section 17(3) Income-tax Act, 1961 | Not Applicable | - | - |
| 2 | Stock Option | | 0.44 | 0.44 |
| 3 | Sweat Equity | | - | - |
| 4 | Commission | | | |
| | - as % of profit | | - | - |
| | others, specify | | - | - |
| 5 | Others* | | | - |
| | Total | | 14.97 | 14.97 |

VII. PENALTIES / PUNISHMENT / COMPOUNDING OF OFFENCES:





Annexure-V

Particulars of Contracts / arrangements made with related parties

[Pursuant to clause (h) of sub-section (3) of section 134 of the Act and Rule 8 (2) of the Companies (Accounts) Rules, 2014 - AOC-2

Form for disclosure of particulars of contracts/arrangements entered into by the company with related parties referred to in sub-section (1) of section 188 of the Companies Act, 2013 including certain arm's length transactions under third proviso thereto.

- 1. Details of contract or arrangements of transactions not at arm's length basis: There were no contracts or arrangements or transactions entered into by the Company with any of its Related Parties during the year ended March 31, 2015, which were not at arm's length basis.
- 2. Details of Material contracts or arrangement or transactions at arm's length basis.

| S No. | Name(s) of the related party and nature of | Nature of Contracts/arrangement /transactions | Duration of the contracts / arrangements/ transactions | Salient terms of the contracts or arrangements or transactions including the value, if any | Date(s) of approval by the Board of CL Educate Ltd. | Amount paid as advance , if any: |
|----------|--|--|---|--|---|---|
| | relationship | | From To | | | |
| | A | b | C | d | e | f |
| 1 | CL Media Pvt. Ltd. (CLM), Wholly owned Subsidiary Co. of CL | Content Development by CLM for CL and monetization of academic Assets | These are routine and Regular Intra-Group Transactions, which are carried out on a continuing Basis. The contracts are also renewed accordingly. This particular contract was active throughout 2014-15. | CL licenses its entire content and allows CLM to monetize it. CL pays Rs 4 Lakh per month for the content management/ up gradation and charges 40% of the revenue as revenue share so earned from monetization. | 22.07.2014 | NIL |
| 2 | CL Media Pvt. Ltd. (CLM), Wholly owned Subsidiary Co. of CL | Material Purchase and Sale. Sale of books by CL Media to CL | These are routine and Regular Intra-Group Transactions, which are carried out on a continuing Basis. The contracts are also renewed accordingly. This particular contract was active throughout 2014-15. | CLM publishes all the course books for CL and sells to CL at a 60% discount to the MRP as is a standard industry practice. This also enables CLM to take significant benefit of the tax exemption of its unit in Uttarakhand. | 22.07.2014 | NIL |
| 3 | Ms. Sapna Puri, Spouse of Mr. Gautam Puri (Vice Chairman/MD of CL) | Office or place of Profit | Contract not expiring in 2014- 15 | Salary is equivalent to people in the industry with similar educational background and similar experience | 22.07.2014 | NIL |
| 4 | G K Publications Pvt. Ltd. (GKP), Wholly Owned Subsidiary Co. of CL | Material Purchase and Sale of books by GKP to CL. | These are routine and Regular Intra-Group Transactions, which are carried out on a continuing Basis. The contracts are also renewed accordingly. This particular contract was active throughout 2014-15. | CL purchases some books directly from GKP and provides these as additional support for its students. These books are purchased at 15-40% discount to the MRP which are more or less on the same terms at which GKP sells to outside distributors or dealers. | 22.07.2014 | NIL |

The details of material contracts or arrangements or transactions at arm's length basis for the year ended March 31, 2015 are as follows:



| S | Name(s) of the | Nature of | Duration of the contracts / | Salient terms of the contracts or | Date(s) of | Amount |
|-----|---|--|---|---|----------------------------|----------------------|
| No. | related party and | Contracts/arrangement | arrangements/ transactions | arrangements or transactions including | approval by | paid as |
| | nature of relationship | /transactions | | the value, if any | the Board of CL Educate | advance , if any: |
| | | | From To | | Ltd. | , |
| | а | b | c | d | e | f |
| 5 | Mr. Satya Narayanan .R, Chairman & Whole Time Director, CL | Managerial Remuneration | 01.04.2014 to 31.03.2017 | Salary is equivalent to people with similar background and similar experience. And is determined and recommended by the Compensation Committee, consisting of majority of Independent Directors | 28.01.2014 | NIL |
| 6 | Mr. Gautam Puri, Vice Chairman & Managing Director, CL | Managerial Remuneration | 01.04.2014 to 31.03.2017 | Salary is equivalent to people with similar background and similar experience. And is determined and recommended by the Compensation Committee, consisting of majority of Independent Directors | 28.01.2014 | NIL |
| 7 | Mr. Nikhil Mahajan, CFO & Whole Time Director, CL | Managerial Remuneration | 01.04.2014 to 31.03.2017 | Salary is equivalent to people with similar background and similar experience. And is determined and recommended by the Compensation Committee, consisting of majority of Independent Directors | 28.01.2014 | NIL |
| 8 | CL Media Pvt. Ltd. & G K Publications Pvt. Ltd, Both Wholly Owned Subsidiary Companies of CL | Material Purchase | These are routine and Regular Intra-Group Transactions, which are carried out on a continuing Basis. The contracts are also renewed accordingly. This particular contract was active throughout 2014-15. | CLM publishes all the course books for GKP and sells to GKP at a 60% discount to the MRP as is a standard industry practice. This also enables CLM to take significant benefit of the tax exemption of its unit in Uttarakhand | 22.07.2014 | NIL |
| 9 | Career Launcher Education Infrastructure and Services Limited (CLEIS), Subsidiary Co. of CL and R Shiva Kumar (Brother in Law of Satya Narayanan .R) | Payment of Salary | 01.04.2015 to 31.03.2015 | Mr. Shiva Kumar is a Whole Time Director in CLEIS, and draws salary from CLEIS. The salary paid to him is equivalent to people in industry with similar background and similar experience. | 28.01.2014 | NIL |
| 10 | CL Media Pvt. Ltd. & Mr. Sreenivasan .R (Brother of Mr. Satya Narayanan .R) | Payment of Salary | Employment Contract (Appointment Letter dated 01.04.2014) | Mr. Sreenivasan .R is a Whole Time Employee in CLM, and draws salary from CLM. The salary paid to him is equivalent to people in industry with similar background and similar experience. | 22.07.2014 | NIL |
| 11 | Kestone Integrated Marketing Services Pvt. Ltd., Subsidiary Co. of the CL | Infrastructure servicing/ Leasing by Kestone for some of CL centres | These are routine and Regular Intra-Group Transactions, which are carried out on a continuing Basis. The contracts are also renewed accordingly. This particular contract was active throughout 2014-15. | For All Government projects in which purchase of fixed assets is prohibited by the Government, CL leases the same from Kestone. | 22.07.2014 | NIL |
| 12 | Kestone Integrated Marketing Services Pvt. Ltd., a Wholly Owned Subsidiary Co. of CL | Payrolling | These are routine and Regular Intra-Group Transactions, which are carried out on a continuing Basis. The contracts are also renewed accordingly. This particular contract was active throughout 2014-15. | Since CL group was outsourcing the payrolling to an outside consultant and Kestone was willing to do it, it was decided to outsource the same to Kestone at 65% of the earlier cost | 22.07.2014 | NIL |
| | | | | | 101 | |



| S No. | Name(s) of the related party and nature of relationship | Nature of Contracts/arrangement /transactions | Duration of the contracts / arrangements/ transactions From To | Salient terms of the contracts or arrangements or transactions including the value, if any | Date(s) of approval by the Board o CLEducate Ltd. | of advance | Amo paid adva , if a |
|----------|---|---|---|---|---|------------|-------------------------------|
| 13 | A Career Launcher Education Infrastructure and Services Limited, Subsidiary Co. of the CL | b Cost Sharing for shared infrastructure and various common administrative expenses by CLEIS | c Earlier contract wrt Greater Noida premises has been mutually terminated by the parties and both the parties entered into a new agreement wrt Mohan Estate premises on 01.04.2015. | d The infrastructure at Greater Noida is co shared with CLEIS and since the same is owned by CL it was agreed that CLEIS will pay an amount proportionate to the usage by it. CLEIS agree to pay the administrative expenses for the shared infrastructure. | e 22.07.2014 | f NIL | |
| 14 | Career Launcher Education Infrastructure and Services Limited, Subsidiary Co. of CL | Other Cost sharing arrangements. A vehicle leased out by CL to CLEIS against a monthly rental of Rs. 15,000/ | Original Car Lease Agreement dated 01.04.2012 is extended for further period of 2 years by executing an addendum dated 01.04.2014 | CL shall grant the vehicle on lease at a monthly rental of Rs. 15,000/- to its Subsidiary Company i.e. CLEIS. CLEIS shall make the payment to the CL towards the abovesaid Car lease. | 22.07.2014 | NIL | |
| 15 | Kestone Integrated Marketing Services Pvt. Ltd. and G K Publications Pvt. Ltd, both Wholly Owned Subsidiary Companies of CL | Corporate guarantee | These are routine and Regular Intra-Group Transactions, which are carried out on a continuing Basis. The contracts are also renewed accordingly. | Kestone has provided Corporate guarantee in favor of IndusInd Bank to provide various credit facilities to GK Publications Private Limited | 28.01.2014 | NIL | |
| 16 | Career Launcher Education Infrastructure and Services Limited, Subsidiary Co. of CL & Nalanda Foundation (NF) | Leasing of Brand Name & Educational Soft Skills for Indus World Schools Interest payable on outstanding Ioan | These are routine and Regular Intra-Group Transactions, which are carried out on a continuing Basis. The contracts are also renewed accordingly. This particular contract was active throughout 2014-15. | CLEIS has licensed IWS brand, academic and technological backend and various other support services to schools at Nalanda. CLEIS charges the revenue share as the same % of fee collected as it charges the other IP schools which also is charged by similar players in the industry. Additionally NF pays to CLEIS interest at 5 BP higher than rate at which CLIP/ CLEIS have borrowed money on outstanding loan | 22.07.2014 | NIL | |
| 17 | Career Launcher Infrastructure Private Limited, Subsidiary Co. of CL & Nalanda Foundation (NF) | Leasing out of infrastructure facilities for Indus World Schools. Interest Payable on outstanding loan | These are routine and Regular Intra-Group Transactions, which are carried out on a continuing Basis. The contracts are also renewed accordingly. This particular contract was in force throughout 2014-15. | CLIP has given infrastructure to Nalanda foundation for running the schools. In return NF pays a certain % of revenue to CLIP and this % Is almost similar or in range to what NF pays to outside infrastructure providers. Additionally NF pays CLIP interest at 5 BP higher than the rate CLIP has borrowed money from lenders for amount outstanding | 22.07.2014 | NIL | |
| 18 | 361 Degreeminds Consulting Pvt. Ltd., related party as per section 2(76)(iv) | Availing of services | This is a Regular Inter-Group Transactions, which is carried out on a continuing Basis. The contracts are also renewed accordingly. This particular contract was in force throughout 2014-15. | | .2.07.2014 | NIL | |
| 19 | M/s Anand & Anand, Law Firm | Most of the Intellectual Property related legal matters of CL are handled by Anand & Anand | Being our Trade Mark Agent, Anand & Anand is given job work, as and when required. | Not a Related party transaction since the transactions between CL and Anand & Anand do not exceed 2% or 50 Lakh whichever is higher limit. | 22.07.2014 | NIL | |

Annexure-VI

RISK MANAGEMENT POLICY

BACKGROUND

This document lays down the framework of Risk Management at CL Educate Limited (hereinafter referred to as the **'Company' or 'CL'**) and defines the policy for the same. This document shall be under the authority of the Board of Directors of the Company. It seeks to identify risks inherent in any business operations of the Company and provides guidelines to define, measure, report, control and mitigate the identified risks.

OBJECTIVES

The objective of Risk Management at CL Educate Limited is to minimize the adverse impact of these risks on our key business objectives and to enable the company leverage market opportunities effectively

REGULATORY FRAMEWORK

Risk Management Policy is framed as per the following regulatory requirements:

A. COMPANIES ACT, 2013

1. Provisions of the Section 134(3)

There shall be attached to financial statements laid before a company in general meeting, a report by its Board of Directors, which shall include

(n) a statement indicating development and implementation of a risk management policy for the company including identification therein of elements of risk, if any, which in the opinion of the Board may threaten the existence of the company.

2. Section 177(4) stipulates:

Every Audit Committee shall act in accordance with the terms of reference specified in writing by the Board which shall, inter alia, include,—

(vii) evaluation of internal financial controls and risk management systems.

3. SCHEDULE IV [Section 149(8)]

CODE FOR INDEPENDENT DIRECTORS

II. Role and functions:

The independent directors shall:

(1) help in bringing an independent judgment to bear on the Board's deliberations especially on issues of strategy, performance, **risk management**, resources, key appointments and standards of conduct;

(4) satisfy themselves on the integrity of financial information and that financial control and **the** *systems of risk management* are robust and defensible;

B. CLAUSE 49

Key functions of the Board

The board should fulfil certain key functions, including:

a. Reviewing and guiding corporate strategy, major plans of action, **risk policy**, annual budgets and business plans; setting performance objectives; monitoring implementation and corporate performance; and overseeing major capital expenditures, acquisitions and divestments.

g. Ensuring the integrity of the company's accounting and financial reporting systems, including the independent audit, and that appropriate systems of control are in place, in particular, **systems for risk management,** financial and operational control, and compliance with the law and relevant standards.

The company shall constitute a Risk Management Committee. The Board shall define the roles and responsibilities of the Risk Management Committee and may delegate monitoring and



reviewing of the risk management plan to the committee and such other functions as it may deem fit.

D. Role of Audit Committee

The role of the Audit Committee shall include the following:

11. Evaluation of internal financial controls and risk management systems;

VI. Risk Management

A. The company shall lay down procedures to inform Board members about the risk assessment and minimization procedures.

B. The Board shall be responsible for framing, implementing and monitoring the risk Management plan for the company.

 Information to be placed before Board of Directors

14. Quarterly details of foreign exchange exposures and the steps taken by management to limit the risks of adverse exchange rate movement, if material.

CL Educate Limited being an Un listed company is required to adhere to the regulations made by the Companies Act, 2013 but in order to achieve highest level of Corporate governance CL also follows the provisions of Clause 49 of the Listing Agreement governed by the Securities and Exchange Board of India (SEBI) up to the possible extent.

APPLICABILITY

This Policy shall come into force with effect from 16^{th} February, 2015.

DEFINITIONS

"Risk Management Committee or Committee" means Committee of Board of Directors of the Company constituted under the provisions of Companies Act, 2013 and Listing agreement. **"Board of Directors" or "Board"** in relation to a Company, means the collective body of Directors of the Company. (Section 2(10) of the Companies Act, 2013)

"Policy" means Risk Management Policy.

ROLE OF BOARD AND COMMITTEES

Before proceeding to the policy, attention is drawn to the roles that the Board, Audit Committee and the Risk Management Committee are required to play under the above regulations governing Risk Management:

The Risk Management Committee's role is to review annually and recommend to the Board the Corporate Risk Management Policy

The Board's role under both the regulations is to ensure framing, implementing and monitoring risk management plan, having in place systems for risk management as part of internal controls with duty being cast upon Independent Directors to bring unbiased angle to the Board's deliberations on making risk management systems more robust.

Audit Committee's role is evaluation of the risk management systems.

Broad Principles

The Board has to review the business plan at regular intervals and develop the Risk Management Strategy which shall encompass laying down guiding principles on proactive planning for identifying, monitoring and mitigating all the material risks, in all the key Risk categories viz. Strategy, Industry, Operations, Competition & Market, Resources and Regulatory Environment at various levels of management for effective implementation of business plans.





RISKS FACED BY CL UNDER KEY RISK CATEGORIES

Strategic Risks

Significant operating revenues from particular business segment and consequently, any failure to sustain, expand and scale the revenues in that segment

Limited operating history to new businesses/ products and lack of experience to address risks frequently encountered in these businesses

Seasonality of different products/ businesses

➢ Brands are important in our business and dilution of the same

Industry related Risks

 Significant changes in test-patterns of competitive exams

Significant changes in delivery mechanism due to technology changes or Innovations

Significant change in Raw material cost in Publishing

Market & Competition

> Entry of new player with substantial financial muscles in Test Prep & competition from other existing players may lead to market share loss & lowered prices

> IPR plagiarizing / Conflicts could result in loss of business

> Creation of significant over capacity in K-12 segment in cities where IWS is present

Resources

Loss of or competition from any key member of our management team

- Ability to attract / hire and retain new talent
- Failure to raise additional capital in the future

Success of technology driven products , dependent on student acceptability as well as our ability to prevent any disruption of the equipment or systems required to deliver

Operations

➢ Inability to effectively advertise & market and attract & enroll students

Difficulty in introducing new courses , expanding network, continuing partnerships

Inability to obtain statutory & regulatory licenses and permits required to operate

Cost overruns and payment delays in case of fixed price contracts

Inability to explain new distribution channels in the Publishing Industry

> Operations primarily concentrated in North India and the inability to retain and grow subscribers in the region

Regulatory Environment

> Changes in Central or State govt. policies or legislation

Increases in interest rate & Raw material costs may adversely impact our results of operations

> Volatility in political, economic and social developments in India

Instability in Indian financial markets

> Civil disturbances, regional conflicts and other violent acts in India and abroad may disrupt or otherwise adversely affect the Indian economy



RISK MANAGEMENT PRACTICES FOLLOWED BY CL

Risk Identification & Impact Assessment

✓ Includes risk surveys, business risk environment scanning & focused discussion in RMC

✓ Annual risk survey of executives across units, functions & subsidiaries to seek inputs on key risks

✓ Periodic scenario based risk assessment to identify risks to achieving business objectives & prioritizing risk of action

- ✓ Operational risks to be assessed on 3 levels:
- ✓ Strength of underlying control
- ✓ Compliance to policies & procedures
- ✓ Business process effectiveness

Risk Monitoring & Mitigation

 $\checkmark\,$ Dash boards to be created that track relevant internal & external risk indicators

 $\checkmark\,$ Trend line assessment of top risk, analysis of exposure & potential impact to be carried out

✓ Mitigation plans to be finalized, owners to be identified & progress to be monitored & reviewed regularly

✓ Periodic reviews to be conducted for risk adverse business objectives to deploy action

RISK REPORTING

 \checkmark Risks to achievement of objectives, trend line of risk level, impact & mitigation to be discussed in RMC on periodic basis.

✓ Key external and internal incidents with impact to b reported & reviewed at appropriate forums

 \checkmark Risks related to client project execution to be reported & discussed at appropriate levels within company.

 \checkmark Periodic updates to be given to Board highlighting risks, impact & mitigation actions

INTEGRATION

Identified risks in short, medium & long term are to be used as one of the key inputs for development of strategy and annual business plan.

PENALTIES

The penalties are prescribed under the Companies Act, 2013 (**the Act**) under various sections which stipulate having a Risk Management Framework in place and its disclosure.

Section 134 (8) (dealing with disclosure by way of attachment to the Board Report): If a company contravenes the provisions of this section, the company shall be punishable with fine which shall not be less than fifty thousand rupees but which may extend to twenty-five lakh rupees and every officer of the company who is in default shall be punishable with imprisonment for a term which may extend to three years or with fine which shall not be less than fifty thousand rupees but which may extend to three years or with fine which shall not be less than fifty thousand rupees but which may extend to five lakh rupees, or with both.

There are other provisions of the Act as well as SEBI Act which stipulate stiff penalties. Therefore, this Policy prescribes that violation of the provisions applicable to Risk Management Framework is something the Company cannot afford to **risk.**

REVIEW

This policy shall be reviewed by the Risk Management Committee, Audit Committee and the Board from time to time as may be necessary.

This Policy will be communicated to all vertical/functional heads and other concerned persons of the Company.



Annexure- VII THE PROCESS OF DETERMINATION OF DIRECTORS' REMUNERATION

Note on the Salaries of Directors at CL Educate Ltd

Background & Objectives

During the board meeting of CL Educate on Oct 27th 2014, there was a discussion on the compensation of the directors of the company. The compensation committee has been asked to submit a recommendation for the total compensation of the Directors.

The compensation committee has been asked to do the following:

- 1. Key Considerations for setting the compensation
- 2. Recommend the split between fixed and variable salaries
- 3. Make specific recommendation for the fiscal 2014-15

The purpose of this note is to cover the above four areas and recommend the compensation for 2014-15.

Key Considerations for setting the whole time director (WTD) compensation

The committee in its recommendation in Oct 2011 had laid down the following three considerations for setting the whole time directors' compensation:

i) The compensation needs to be in line with the provisions of companies act

ii) The compensation need to take into account market factors both for the directors and their direct reports. Given that the directors have significant shareholding the company we believe that director's salaries do not need to be at the market level. However, as professionals, directors need to be paid a fair compensation for the executive and operational responsibilities they carry out for CL Educate. Therefore their compensation still needs to be pegged to the market salary; this will ensure that directors receive a fair compensation and more importantly there is "headroom" to pay competitive salaries to the directors' direct reports and for attracting new talent in the company.

iii) Compensation trends for the last three years for the WTD.

The table below summarizes the total compensation for the whole time directors (WTDs)

| Financial | Compensa- | Satya | Gautam | Nikhil |
|-----------|-----------|--------------|--------|---------|
| Year | tion | Narayanan .R | Puri | Mahajan |
| 2011-12 | Fixed | 50.86 | 50.86 | 50.86 |
| | Variable | 0 | 0 | 0 |
| | Fixed | 50.86 | 50.86 | 50.86 |
| 2012-13 | Variable | 0 | 0 | 0 |
| | Fixed | 50.86 | 50.86 | 50.86 |
| | Variable | 0 | 0 | 0 |
| 2013-14 | Fixed | 56 | 56 | 56 |
| | Variable | 0 | 0 | 0 |
| | Total | 56 | 56 | 56 |

Table 1 Salary trends for the ETD 2011-12 to 2013-14(all figures in Rs. Lacs)

Note: The recommended variable compensation for Mr Satya Narayanan and Mr. Gautam Puri was Rs. 13 L for the years 11-12 and 12-13. It was Rs. 11 L for Mr. Mahajan

The recommended variable compensation for Mr Satya Narayanan and Mr. Gautam Puri was Rs. 26.35 L for the year 13-14. It was Rs. 25.5 L for Mr. Mahajan

Specific Recommendation for Fiscal 2014-15

Increase fixed as well as variable compensation by 15% (over the last year compensation) to partially compensate for inflation and create framework for achieving significantly higher variable compensation

Considering the inflation (CPI) in the years 2012 (average CPI 9.3%) and 2013 (average CPI 10.8%), a 20% increase in fixed salary would have nullified its impact. We recommend that the fixed Salary as well



as the variable component is to be increased by 15% over the last year compensation.

Keeping in mind above mentioned factors, the committee recommends the following Total compensation for the directors:

Table 2 Recommended Salary for WTD for 2014-15 (all figures in Rs. Lacs)

| Whole Time | Fixed | Variable | Total |
|-----------------------|-------|-----------|-------|
| Directors | | Compensat | ion |
| Satya Narayanan R. | 64.40 | 30.30 | 94.70 |
| Gautam Puri | 64.40 | 30.30 | 94.70 |
| Nikhil Mahajan | 62.68 | 29.33 | 92.00 |

In view of the committee the variable part of the compensation needs to be based on the following performance parameters:

- a. Meeting the budgeted income growth and margin targets
- b. Overall Business Growth of Company as measured by market factors like market share
- c. Over HR Satisfaction index in the Organization

Recommendation for commission payable for the non-executive directors

The committee has already laid down its recommendation for the commission payable to the non-executive directors at its meeting held on July 22, 2014 as under.

Table 2 commission for non-executive directors2014-15

| Non-Executive | Commission Payable for |
|--------------------|--------------------------|
| Director Name | FY 2014-15 |
| Mr. Sridar Iyengar | 0.25% of the net profits |
| Mr. Safir Anand | 0.15% of the net profits |
| Mr. Viraj Tyagi | 0.15% of the net profits |
| Mr. Kamil Hasan | 0.15% of the net profits |

Appendix - I

Current Roles and Responsibilities of Executive Directors:

Mr. Satya Narayanan .R, Chairman CL Group:

- Handles the entire K-12 business;
- Handles the Business and Sales responsibilities of GKP and CL Media;
- Manages the Corporate affairs, as well as Marketing functions across the entire group;
- Drives structured goal setting, strategy formulation, organizational structuring and management & corporate affairs including fund raising and ensures steps to drive overall profitability of the organization.

Mr. Gautam Puri, Vice-Chairman, MD:

- Handles the Business and delivery responsibility of entire test prep Business;
- Ensures that profitability, market share and revenue objectives of the Test prep division are achieved;
- Heads the entire group's HR, which involves recruitment, training & development, evaluation of reward system, and core values orientation among others;
- Involved in setting organizational goals for the CL group and ensuring that the vision for the designated future stays on course;

Mr. Nikhil Mahajan, Executive Director:

- Handles the Business responsibility including sales and profitability for GVET and Kestone businesses;
- Handles the Production and Commercial operations of GKP;
- Engaged in Backend content production and operations support for Test Prep businesses;
- Manages Finance and Corporate affairs across all Group Companies;
- Engaged in investors related activities including fund raising activities.



Appendix-II

Available data on Salaries of Key Managerial Personnel in same/similar industry, as contained in public documents filed with ROC:

| Name of KMP | Remuneration (₹ in Lacs) | Source of Information |
|--------------------------|-----------------------------|-------------------------------------|
| Mr. Anuj Kacker | 310.45 | Aptech AR – 2015 |
| Mr. Sanjay Jain(CEO)* | 77.95 | Educomp AR - 2014 |
| Mr. Shantanu Prakash | 150.00 | Educomp AR - 2014 |
| Mr. Pramod Kr. Bansal | 129.00 | Bansal Classes Pvt Ltc AR - 2014 |
| Mr. Mahesh Shetty | 129.00 | MT Educare AR – 2014 |
| Mr. Pramod Maheshwari | 21.78 | Career Point AR – 2014 |
| Mr. N Karpe | 218.37 | Aptech AR – 2015 |

* Resined during the FY 2013-14.

June 2, 2015

Recommendation for the Variable Compensation of WTD for FY2014-15

Background & Objectives

As per the recommendation of the Compensation Committee dated Nov 14, 2014, the variable compensation of the WTD needs to determined based on business performance for the FY 14-15.

The purpose of this note is to make a specific recommendation on the methodology for calculating the variable compensation for WTD.

Key Considerations for setting the whole time director (WTD) compensation

The committee considered the following factors in determining the methodology for arriving at the variable compensation:

- I) Use metrics which are clearly measurable and auditable
- ii) The metrics used should have clear performance benchmark as part of the 2014-15 budget
- iii) The metrics should reflect the strategic priorities of the company

The committee has reviewed (on a limited basis) methodologies used by some listed companies and also taken inputs from HR fraternity on an informal basis. Most listed companies use audited results as the baseline for the variable compensation calculation; most commonly used metric is achievement vs target (budget) on measures like Revenue, EBIDTA, PAT, RoE etc.. In most cases combination of these measures is used, relative weights are assigned based on strategic objectives.

Specific Recommendation for Fiscal 2013-14 Total compensation

Our recommendation is to use the % achievement vs. budget for 2014-15 on following two metrics:

- Total Revenue - Total EBIDTA

We propose equal weightage (50% each) to the two metrics.

In addition the committee proposes the following calculation grid for arriving at the variable compensation amount

Table 1.1 Variable Compensation Calculation Grid forWTD 2014-15

| % Achievement vs Budget | Revenue Based Var Comp | EBIDTA Based Var Comp |
|-------------------------------|---------------------------|--------------------------|
| | % of target bonus | % of target bonus |
| <80% | 70% | 70% |
| 80-90% | 80% | 80% |
| 90-95% | 90% | 90% |
| 95-100% | 100% | 100% |
| 100-105% | 110% | 110% |
| 105-110% | 120% | 120% |
| 110%+ | 125% | 125% |

As an illustration if the company performance vs. budget is 93% achievement on revenue and 98% achievement on EBIDIA then the variable compensation will be calculated as below:

Revenue Component (90% * 50%) + EBIDTAComponent (100%*50%) = 95% of Var Comp Audited results should be used for all actual performance metrics. If audited results are not available than latest interim results should be used.



Annexure-VIII CORPORATE GOVERNANCE REPORT

Board of Directors

As on March 31, 2015, our Board consisted of 10 directors out of which 5 directors were Non-Executive independent Directors, 2 were Non-Executive Nominee Directors and 3 were Executive Directors. Of these 2 were women directors (one of them being a nominee director, who has since resigned). The chairman of the Board of Directors of the Company, Mr. Satya Narayanan .R is an Executive Director. The list of directors on the Board as on March 31, 2015 is given below:

| S. No | Name of Director | Designation |
|-------|------------------------|---------------------------|
| 1. | Mr. Satya Narayanan .R | Chairman & |
| | | Whole Time Director |
| 2. | Mr. Gautam Puri | Vice Chairman & |
| | | Managing Director |
| 3. | Mr. Nikhil Mahajan | Chief Financial Officer & |
| | | Whole Time Director |
| 4. | Mr. Sridar Iyengar | Non-Executive & |
| | | Independent Director |
| 5. | Mr. Gopal Jain | Non-Executive & |
| | | Nominee Director |
| 6. | Mr. Viraj Tiyagi | Non-Executive & |
| | | Independent Director |
| 7. | Mr. Safir Anand | Non-Executive & |
| | | Independent Director |
| 8. | Mr. Kamil Hasan | Non-Executive & |
| | | Independent Director |
| 9. | Ms. Sangeeta Modi | Non-Executive & |
| | | Independent Director |
| 10. | Ms. Madhumita | Non-Executive & |
| | Ganguli* | Nominee Director |

* Ms. Madhumita Ganguli has resigned from the Board on and with effect from April 7, 2015. Her Resignation Letter has been annexed as a part of this Report.

All the fees/compensation paid to the non-executive directors for the FY 14-15, including independent directors, has been approved by the shareholders in general meeting dated February 24, 2014.

Board Procedures & Disclosures:

(a) The Board met 10 (Ten) times during the financial year 2014-15 and there has not been a time gap of more than 120 days between any two meetings of the Board.

(b) Not less than one-half of the board of directors of the Company comprise of non-executive directors;

(c) None of the independent directors of the Company serve as independent directors in more than seven companies listed in India;

(d) None of the independent directors of the Company who also serve as whole time directors in any other listed company, serve as an independent director in more than three companies listed in India;

(e) None of the directors of the Company, is a member of more than ten committees, across all public limited companies in which he/she is a director; and

(f) None of the directors of the Company is a chairman of more than five committees across all public limited companies in which he/she is a director.

For the purpose of sub-paragraphs (e) and (f), chairmanship/ membership of only the audit committee and/or the stakeholders' relationship committee has been considered.

Independent Directors

The Company has 5 independent directors on its Board. In relation to such independent directors, it is hereby confirmed that:



(a) All of the independent directors of the Company hold office for a term of up to 5 consecutive years, and are eligible for reappointment for another term of up to 5 consecutive years on passing of a special resolution by the Company.

(b) The Company has issued a formal letter of appointment to all independent directors in a manner provided under the Companies Act, 2013.

(c) The Nomination, Remuneration and Compensation Committee of the Board has laid down the evaluation criteria for performance evaluation of the independent directors.

(d) During the year, the independent directors of the Company held meeting without the attendance of non-independent directors of the Company or members of its management on August 11, 2014 as well as on February 16, 2015.

Audit Committee of the Board

The Company has re-constituted the Audit Committee at its meeting, held on September 05, 2014 of the Board ("Audit Committee") and it consists of the following directors:

| S.No. | Name of Director | Designation |
|-------|---------------------------|-------------------------------------|
| 1. | Mr. Sridar Iyengar, | Non-Executive & |
| | Chairman | Independent Director |
| 2. | Mr. Gopal Jain, Member | Non-Executive & Nominee Director |
| 3. | Mr. Viraj Tyagi, | Non-Executive & |
| | Member | Independent Director |
| 4. | Mr. Kamil Hasan, | Non-Executive & |
| | Member | Independent Director |

All the members of Audit Committee are professionally qualified. Mr. Sridar Iyengar is a fellow member of the Institute of Chartered Accountants in England and Wales.

The terms of powers, role and terms of reference of the Audit Committee are in accordance with the provisions contained in the Companies Act 2013.

Company secretary of the Company Ms. Rachna Sharma acts as the secretary to the Audit Committee. The Audit Committee has met 5 (five) times during the financial year 2014-15 and there has not been a time gap of more than 4 months between any two meetings of the Audit Committee.

Stakeholders Relationship Committee

The Company has constituted the Stakeholders' Relationship Committee of the Board ("Stakeholders' Relationship Committee") and its constitution is as under:

| S.Nc | Name of Director | Designation |
|------|-------------------------------|-------------------------|
| 1. | Mr. Safir Anand, Chairman | Independent Director |
| 2. | Mr. Gautam Puri, Member | Managing Director |
| 3. | Mr. Nikhil Mahajan, Member | Whole time director |

The Board of Directors has, at its meeting, held on July 22, 2014 approved the powers of the Stakeholders Relationship Committee as per Section 178 of the Companies Act, 2013.

The chairman of the Stakeholders Relationship Committee is a non-executive & independent director of the Company.

Nomination, Remuneration and Compensation Committee of the Board

The Company has constituted the Nomination, Remuneration and Compensation Committee of the Board ("Nomination, Remuneration & Compensation Committee") and its constitution is as under:

| S.No | . Name of Director | Designation |
|------|----------------------------|---|
| 1. | Mr. Viraj Tiyagi, | Non-Executive & |
| | Chairman | Independent Director |
| 2. | Mr. Gopal Jain, Member | Non-Executive & Nominee Director |
| 3. | Mr. Safir Anand, Member | Non-Executive & Independent Director |
| 4. | Mr. Kamil Hasan, Member | Non-Executive & Independent Director |



The Board of Directors has, at its meeting, held on August 11, 2014 approved the powers of the Nomination, Remuneration and Compensation Committee as per clause 49 of the Listing Agreement and Section 178 of the Companies Act, 2013.

The chairman of the Nomination, Remuneration and Compensation Committee is a non-executive & independent director of the Company.

Risk Management Committee of the Board

The Company has constituted the Risk Management Committee of the Board ("Risk Management Committee") and its constitution is as under:

| S.No. | Name of Director | Designation |
|-------|------------------------|---------------------------|
| 1. | Mr. Satya Narayanan .R | Chairman and |
| | Chairman | Whole time director |
| 2. | Mr. Gautam Puri, | Vice Chairman & |
| | Member | Managing Director |
| 3. | Mr. Nikhil Mahajan, | Chief Financial Officer & |
| | Member | Whole time director |

The Board of Directors has, at its meeting, held on August 11, 2014 approved the powers of the Risk Management Committee as per clause 49 of the Listing Agreement.

The chairman of the Risk Management Committee is an Executive Director of the Company.

Material Subsidiaries

Career Launcher Education Infrastructure and Services Limited and Kestone Integrated Marketing Services Private Limited are 'material subsidiaries' of the Company, (considering the criteria laid down in the Clause 49 of the Listing Agreement). As a good Corporate Governance measure, Mr. Safir Anand, independent director on the Board of the Company has been inducted as a director on the Boards of these material subsidiaries, Career Launcher Education Infrastructure and Services Limited and Kestone Integrated Marketing Services Private Limited.

Corporate Social Responsibility (CSR) Committee of the Board

The Company has constituted the Corporate Social Responsibility Committee of the Board ("CSR Committee") and its constitution is as under:

| S.No | . Name of Director | Designation | |
|------|-------------------------------|---------------------|--|
| 1. | Mr. Safir Anand, | Non-Executive & | |
| | Chairman | ndependent Director | |
| 2. | Mr.Satya Narayanan,Chairman & | | |
| | Member | Whole time director | |
| 3. | Mr. Gautam Pu | ri, Vice Chairman & | |
| | Member | Managing Director | |

The Board of Directors has, at its meeting, held on April 29, 2014 approved the powers of the CSR Committee as per Section 135 of the Companies Act, 2013.

The Chairman of the CSR Committee is a nonexecutive & independent director of the Company.

IPO Committee

The Company had constituted the Exit Committee of the Board in its Board meeting held on April 29, 2014 and in its Board meeting held on September 05, 2014, the Board has renamed the name of the Committee to IPO Committee ("IPO Committee") and its constitution is as under:

| S.No. | Name of Director | Designation | |
|-------|-----------------------------------|---|--|
| 1. | Mr. Satya Narayanan .R Chairman & | | |
| | Chairman | Whole time Director | |
| 2. | Mr. Sridar Iyengar, Member | Non-Executive & Independent Director | |
| 3. | Mr. Gopal Jain, Member | Non- Executive & Nominee Director | |
| 4. | Mr. Nikhil Mahajan, Member | Chief Financial Officer & Whole time Director | |

The Board of Directors has, at its meeting, held on September 05, 2014 approved the powers of the IPO Committee.

The chairman of the IPO Committee is an Executive Director of the Company.



CL Educate Financials - Standalone

Independent Auditors' Report

To the Members of CL Educate Limited

Report on the Standalone Financial Statements

We have audited the accompanying standalone financial statements of CL Educate Limited ("the Company"), which comprise the Balance Sheet as at March 31, 2015, the Statement of Profit and Loss, the Cash Flow Statement for the year then ended and a summary of significant accounting policies and other explanatory information.

Management's Responsibility for the Standalone Financial Statements

The Company's Board of Directors is responsible for the matters stated in Section 134(5) of the Companies Act, 2013 ("the Act") with respect to the preparation of these standalone financial statements that give a true and fair view of the financial position, financial performance and cash flows of the Company in accordance with the accounting principles generally accepted in India, including the Accounting Standards specified under Section 133 of the Act, read with Rule 7 of the Companies (Accounts) Rules, 2014. This responsibility also includes maintenance of adequate accounting records in accordance with the provisions of the Act for safeguarding of the assets of the Company and for preventing and detecting frauds and other irregularities; selection and application of appropriate accounting policies; making judgments and estimates that are reasonable and prudent; and design, implementation and maintenance of adequate internal financial controls and ensuring their operating effectiveness and the accuracy and completeness of the accounting records, relevant to the preparation and presentation of the standalone financial statements that give a true and fair view and are free from material misstatement, whether due to fraud or error.

Auditor's Responsibility

Our responsibility is to express an opinion on these standalone financial statements based on our audit.

We have taken into account the provisions of the Act, the accounting and auditing standards and matters which are required to be included in the audit report under the provisions of the Act and the Rules made thereunder.

We conducted our audit in accordance with the Standards on Auditing specified under Section 143(10) of the Act. Those Standards require that we comply with ethical requirements and plan and perform the audit to obtain reasonable assurance about whether the standalone financial statements are free from material misstatement.

An audit involves performing procedures to obtain audit evidence about the amounts and disclosures in the standalone financial statements. The procedures selected depend on the auditors' judgment, including the assessment of the risks of material misstatement of the standalone financial statements, whether due to fraud or error. In making those risk assessments, the auditor considers internal financial control relevant to the Company's preparation of the standalone financial statements that give a true and fair view in order to design audit procedures that are appropriate in the circumstances, but not for the purpose of expressing an opinion on whether the Company has in place an adequate internal financial controls system over financial reporting and the operating effectiveness of such controls. An audit also includes evaluating the appropriateness of accounting policies used and the reasonableness of the accounting estimates made by the Company's Directors, as well as evaluating the overall presentation of the standalone financial statements.

We believe that the audit evidence we have obtained is sufficient and appropriate to provide a basis for our audit opinion on the standalone financial statements.

Opinion



In our opinion and to the best of our information and according to the explanations given to us, the aforesaid standalone financial statements give the information required by the Act in the manner so required and give a true and fair view in conformity with the accounting principles generally accepted in India, of the state of affairs of the Company as at March 31, 2015, its profit and its cash flows for the year ended on that date.

Report on Other Legal and Regulatory Requirements

(1) As required by the Companies (Auditors' Report) Order, 2015 ("the Order") issued by the Central Government of India in terms of sub-section (11) of Section 143 of the Act, we give in the Annexure, a statement on the matters specified in paragraphs 3 and 4 of the Order, to the extent applicable.

- (2) As required by Section 143(3) of the Act, we report that:
 - a. We have sought and obtained all the information and explanations which to the best of our knowledge and belief were necessary for the purposes of our audit;
 - b. In our opinion, proper books of account as required by law have been kept by the Company so far as it appears from our examination of those books;
 - c. The Balance Sheet, the Statement of Profit and Loss, and the Cash Flow Statement dealt with by this Report are in agreement with the books of account;
 - d. In our opinion, the aforesaid standalone financial statements comply with the Accounting Standards specified under Section 133 of the Act read with Rule 7 of the Companies (Accounts) Rules, 2014;
 - e. On the basis of written representations received from the directors as on March 31, 2015, and taken on record by the Board of Directors, none of the directors is disqualified as on March 31, 2015 from being appointed as a director in terms of Section 164 (2) of the Act;
 - f. With respect to the other matters to be included in the Auditor's Report in accordance with Rule 11 of the Companies (Audit and Auditors) Rules, 2014, in our opinion and to the best of our information and according to the explanations given to us:

(i) The standalone financial statements disclose the impact of pending litigations on the standalone financial position of the Company – Refer Note 34 to the standalone financial statements in respect of contingent liabilities and Note 50 in respect of other pending litigations;

(ii) The Company did not have any long-term contracts including derivative contracts hence, the question of any material foreseeable losses does not arise;

(iii) There were no amounts which were required to be transferred to the Investor Education and Protection Fund by the Company.

For **Haribhakti & Co. LLP** Chartered Accountants ICAI Firm Registration No.103523W

Sd/-**Raj Kumar Agarwal** Partner Membership No. 074715

Date: June 23, 2015 Place: New Delhi



Annexure to Independent Auditors' Report

[Referred to in paragraph 1 under 'Report on Other Legal and Regulatory Requirements' in the Independent Auditor's Report of even date to the members of CL Educate Limited on the standalone financial statements for the year ended March 31, 2015]

(i) (a) The Company has maintained proper records showing full particulars, including quantitative details and situation of fixed assets.

(b) During the year, the fixed assets of the Company have been physically verified by the management and as informed, no material discrepancies were noticed on such verification. In our opinion, the frequency of verification is reasonable having regard to the size of the Company and the nature of its assets.

(ii) (a) The inventory has been physically verified by the management during the year. In our opinion, the frequency of verification is reasonable.

(b) The procedures of physical verification of inventory followed by the management are reasonable and adequate in relation to the size of the Company and the nature of its business.

(c) The Company is maintaining proper records of inventory. As informed no material discrepancies were noticed on physical verification carried out at the end of the year.

(iii) (a) The Company has granted unsecured interest free loans to two companies and one other party and unsecured loan to three companies and one other party covered in the register maintained under Section 189 of the Act. In our opinion and according to the information and explanations given to us, the rate of interest, wherever charged, and the other terms and conditions of loans granted to three companies and one other party are not, prima facie, prejudicial to the interest of the Company. Terms and conditions related to loans granted to two companies and one other party are, prima facie, prejudicial to the interest of the Company.

(b) There is no overdue amount in excess of ₹ 100,000 in respect of loans granted to companies, firms or other parties listed in the register maintained under section 189 of the Act.

- (iv) In our opinion and according to the information and explanations given to us, there exists an adequate internal control system commensurate with the size of the Company and the nature of its business for the purchase of inventory and fixed assets and for the sale of goods and services. During the course of our audit, we have not observed any continuing failure to correct major weaknesses in internal control system of the Company.
- (v) In our opinion and according to the information and explanations given to us, the Company has not accepted any deposits from the public within the provisions of Sections 73 to 76 of the Act and the rules framed there under.
- (vi) We have broadly reviewed the books of account maintained by the Company in respect of products where the maintenance of cost records has been specified by the Central Government under sub-section (1) of Section 148 of the Act and the rules framed there under and we are of the opinion that prima facie, the prescribed accounts and records have been made and maintained. We have not, however, made a detailed examination of the records with a view to determine whether they are accurate or complete.
- (vii) (a) The Company is generally regular in depositing with appropriate authorities, undisputed statutory dues including provident fund, employees' state insurance, income tax, sales tax, wealth tax, service tax, value added tax, customs duty, excise duty, cess and any other material statutory dues applicable to it.



According to the information and explanations given to us, undisputed dues in respect of provident fund, employees' state insurance, income tax, sales tax, wealth tax, service tax, value added tax, customs duty, excise duty, cess and any other material statutory dues applicable to it, which were outstanding, at the yearend for a period of more than six months from the date they became payable are as follows:

| Name of the statute | Nature of the dues | Amount ₹ | Period to which the amount relates | Due Date | Date of Payment |
|-------------------------|-----------------------|-------------|---------------------------------------|-----------------------|--------------------|
| Income Tax Act, 1961 | Advance Tax | 6,460,720 | April 2014 to September 2014 | September 15, 2014 | Not yet paid |

(b) According to the information and explanation given to us, the dues outstanding with respect to, income tax, sales tax, wealth tax, service tax, value added tax, customs duty, excise duty, cess and any other material statutory dues applicable to it, on account of any dispute, are as follows:

| Name of the statute | Nature of the dues | Amount including penalty (in₹) | Period to which the amount relates | Forum where dispute is pending |
|-------------------------|---------------------------|--------------------------------------|------------------------------------|---|
| Finance Act, 1994 | Service Tax | 120,711,412 | July 2003 to September 2008 | Central Excise and Service Tax Appellate Tribunal, New Delhi |
| Finance Act, 1994 | Service Tax | 7,372,308 | October 2008 to March 2009 | Central Excise and Service Tax Appellate Tribunal, New Delhi |
| Finance Act, 1994 | Service Tax | 10,664,476 | April 2009 to September 2009 | Central Excise and Service Tax Appellate Tribunal, New Delhi |
| Finance Act, 1994 | Service Tax | 71,756,945 | October 2009 to September 2010 | Central Excise and Service Tax Appellate Tribunal, New Delhi |
| Finance Act, 1994 | Service Tax | 16,635,768 | October 2010 to September 2011 | Commissioner of Service Tax (Appeals), New Delhi |
| Finance Act, 1994 | Service Tax | 12,553,238 | October 2011 to June 2012 | Commissioner of Service Tax (Appeals), New Delhi |
| Finance Act, 1994 | Cenvat credit reversal | 4,648,826 | September 2004 to March 2007 | Central Excise and Service Tax Appellate Tribunal, New Delhi |
| Finance Act, 1994 | Cenvat credit reversal | 1,569,481 | October 2007 to March 2008 | Commissioner of Service Tax (Appeals), New Delhi |
| Finance Act, 1994 | Cenvat credit reversal | 40,097,178 | April 2008 to March 2012 | Commissioner of Service Tax (Appeals), New Delhi |
| Income Tax Act, 1961 | Tax deducted at Source | 35,557,912 | FY 2002-03 to FY 2005- 06 | Income Tax Appellate Tribunal, New Delhi |
| Income Tax | Tax deducted | 27,330,519 | FY 2006-07 to 2008-09 | Income Tax Appellate Tribunal, |



| Act, 1961 | at Source | | | New Delhi |
|-------------------------|------------------------|------------|------------|--|
| Income Tax Act, 1961 | Tax deducted at Source | 38,064,894 | FY 2009-10 | Income Tax Appellate Tribunal, New Delhi |
| Income Tax Act, 1961 | Tax deducted at Source | 15,716,776 | FY 2010-11 | Commissioner of Income Tax (Appeals), New Delhi |
| Income Tax Act, 1961 | Tax deducted at Source | 87,668,910 | FY 2011-12 | Income Tax Appellate Tribunal, New Delhi |

(c) According to the information and explanations given to us, there were no amounts which were required to be transferred to the Investor Education and Protection Fund by the Company.

- (viii) The Company does not have accumulated losses at the end of the financial year nor has incurred cash losses in the current and immediately preceding financial year.
- (ix) According to the information and explanations given to us, the Company has not defaulted in repayment of dues to any bank. The Company has no outstanding dues in respect of financial institutions or debenture holders.
- (x) According to the information and explanations given to us, the terms and conditions of the guarantees given by the Company, for loans taken by others from banks or financial institutions during the year are not, prima facie, prejudicial to the interest of the Company.
- (xi) According to the information and explanations given to us, the term loans have been applied for the purpose for which the loans were obtained.
- (xii) During the course of our examination of the books and records of the Company, carried out in accordance with the generally accepted auditing practices in India, and according to the information and explanations given to us, we have neither come across any instance of fraud on or by the Company, noticed or reported during the year, nor have we been informed of any such instance by the management.

For **Haribhakti & Co. LLP** Chartered Accountants ICAI Firm Registration No.103523W

Sd/-**Raj Kumar Agarwal** Partner Membership No. 074715

Date: June 23, 2015 Place: New Delhi



CL Educate Limited

Balance Sheet as at March 31, 2015

| Particulars | Notes | March 31, 2015 Amount in₹ | March 31, 2014 Amount in ₹ |
|---|-------|------------------------------|-------------------------------|
| EQUITY AND LIABILITIES | | | |
| Shareholders' funds | | | |
| Share capital | 3 | 11,64,51,550 | 9,91,78,100 |
| Reserves and surplus | 4 | 2,24,52,08,297 | 1,01,31,30,121 |
| · | - | 2,36,16,59,847 | 1,11,23,08,221 |
| | | | |
| Share application money pending allotment | 5 | | 1,38,56,563 |
| Non-current liabilities | | | |
| Long-term borrowings | 6 | 4,49,57,119 | 1,88,78,476 |
| Deferred tax liabilities (net) | 7 | 1,78,57,743 | 1,32,10,046 |
| Long-term provisions | 8 | 1,94,28,573 | 1,35,78,760 |
| | | 8,22,43,435 | 4,56,67,282 |
| Currentliabilities | | | |
| Short-term borrowings | 9 | 23,65,33,220 | 24,06,60,179 |
| Tradepayables | 10 | 22,86,07,669 | 14,65,39,624 |
| Other current liabilities | 11 | 31,22,99,537 | 25,38,80,167 |
| Short-term provisions | 8 | 5,03,021 | 4,59,065 |
| | | 77,79,43,447 | 64,15,39,035 |
| Total | | 3,22,18,46,729 | 1,81,33,71,101 |
| ASSETS | | | |
| Non-current assets | | | |
| Fixed assets | | | |
| - Tangible assets | 12 | 34,14,68,910 | 33,67,77,797 |
| - Intangible assets | 13 | 11,77,97,046 | 11,07,46,883 |
| - Capital work-in-progress | 14 | - | - |
| Non-current investments | 15 | 1,52,58,56,286 | 45,32,85,771 |
| Long-term loans and advances | 16 | 7,03,93,960 | 8,46,66,259 |
| Other non-current assets | 17 | 11,23,41,980 | 13,24,30,427 |
| | | 2,16,78,58,182 | 1,11,79,07,137 |
| Currentassets | | | |
| Inventories | 18 | 4,47,46,228 | 3,36,47,181 |
| Tradereceivables | 19 | 53,52,27,973 | 35,89,12,488 |
| Cash and bank balances | 20 | 11,34,04,920 | 4,46,62,834 |
| Short-term loans and advances | 21 | 28,30,09,192 | 20,49,07,471 |
| Other current assets | 22 | 7,76,00,234 | 5,33,33,990 |
| Total | | 1,05,39,88,547 | 69,54,63,964 |
| | | 3,22,18,46,729 | 1,81,33,71,101 |
| | | | |

Summary of significant accounting policies 2

The accompanying notes form an integral part of the



Financial Statements.

As per our report of even date.

| For Haribhakti & Co. LLP Chartered Accountants | For and on behalf of the Board of Directors CL Educate Limited | | |
|--|--|-------------------------------|------------------------------|
| Sd/- Raj Kumar Agarwal | Sd/- Gautam Puri | Sd/- Nikhil Mahajan | Sd/- Rachna Sharma |
| Partner | ManagingDirector | Director & CFO | Company Secretary |
| ICAI Membership No.:074715 | DIN:00033548 | DIN:00033404 | ICSI M. No.: A17780 |
| Place: New Delhi | Place: New Delhi | | |
| Date: June 23, 2015 | Date: June 23, 2015 | | |



CLEducate Limited

Statement of Profit and Loss for the year ended March 31, 2015

| Particulars | Notes | March 31, 2015 Amount in ₹ | March 31, 2014 Amount in ₹ |
|--|-------|--|-------------------------------|
| Income | | | |
| Revenue from | | | |
| operations | 23 | 1,49,63,69,615 | 1,18,31,05,719 |
| Otherincome | 24 | 5,32,19,685 | 5,30,37,684 |
| TotalRevenue | | 1,54,95,89,300 | 1,23,61,43,403 |
| Expenses | | | |
| Purchases of traded | 25 | 14,57,20,221 | 11,74,13,799 |
| goods (Increase) in inventory | 26 | | |
| of traded goods | 26 | (1,16,83,139) | (93,62,209) |
| Cost of services | 27 | 58,73,81,022 | 47,70,69,716 |
| Employeebenefits | 28 | <i>J</i> - <i>1</i> / <i>J</i> /- <i>1</i> / | |
| expense | | 24,57,56,187 | 22,05,82,824 |
| Finance costs | 29 | 4,71,65,885 | 4,41,33,349 |
| Depreciation and | 30 | | |
| amortisation expenses | | 5,08,41,828 | 3,74,75,486 |
| Otherexpenses | 31 | 39,54,18,378 | 30,56,20,239 |
| Totalexpenses | | 1,46,06,00,382 | 1,19,29,33,204 |
| Profit before exceptional items, prior period items and tax | | 8,89,88,9 | 4,32,10,19 |
| Exceptional expenses | 47 | - | 1,54,88,025 |
| Profit before prior | ., | 8,89,88,918 | 2,77,22,174 |
| period items and tax | | | |
| Prior period expenses | 32 | - | 4,78,904 |
| (net) | | | |
| Profit before tax | | 8,89,88,918 | 2,72,43,270 |
| Income tax expense: | | | |
| - Currenttax | | 2,09,33,000 | 55,19,000 |
| - Minimum alternate tax | | - | |
| ('MAT')credit | _ | | (55,19,000) |
| - Deferred tax charge | 7 | 22,99,599 | 97,49,884 |
| Total tax expenses | | 2,32,32,599 | 97,49,884 |
| Profit after tax | | 6,57,56,319 | 1,74,93,386 |
| Earnings per equity | | | |
| share | 33 | | |
| Nominal value of ₹ 10 | | | |
| each (Previous year ₹ | | | |
| 10 each) - Basic before | | | |
| exceptional expenses | | 6.14 | 3.50 |
| - Basic after | | 0.14 | ٥, ١٥ |
| exceptional expenses | | 6.14 | 1.86 |
| - Diluted before | | | |
| exceptional expenses | | 6.05 | 3.39 |
| - Diluted after exceptional expenses | | 6.05 | 1.80 |
| | | 6.05 | 1.00 |



| Summary of significant accountingpolicies | 2 | | |
|---|--|---------------------|--------|
| The accompanying notes form an integral part of the Financial Statements. | | | |
| As per our report of even date. | | | |
| For Haribhakti & Co. LLP Chartered Accountants | For and on behalf of CL Educate Limited | the Board of Direct | ors of |
| Sd/- | Sd/- | Sd/- | Sd/- |

| Sd/- Raj Kumar Agarwal | Sd/- Gautam Puri | Sd/- Nikhil Mahajan | Sd/- Rachna Sharma |
|----------------------------------|----------------------------|-------------------------------|------------------------------|
| Partner | ManagingDirector | Director & CFO | CompanySecretary |
| ICAI Membership No.:074715 | DIN:00033548 | DIN:00033404 | ICSI M. No.: A17780 |
| Place: New Delhi | Place: New Delhi | | |
| Date: June 23, 2015 | Date: June 23, 2015 | | |



| CL Educate Limited | | |
|--|----------------|---------------|
| Cash Flow Statement for the year ended March 31, 2015 | | |
| | March 31, 2015 | March 31, 201 |
| | Amount in ₹ | Amount in |
| Cash flow from operating activities | | |
| Net profit before tax and after exceptional prior period | 8,89,88,918 | 2,72,43,27 |
| items and tax | | |
| Adjustments for: | | |
| Depreciation and amortisation on fixed assets | 5,08,41,828 | 3,74,75,48 |
| Depreciation and amortisation on investments property | 2,06,878 | 2,13,75 |
| Finance costs | 4,35,19,246 | 4,25,63,0 |
| Loan processing charges | 24,46,639 | 15,41,93 |
| Interest on delay in payment of taxes | 12,00,000 | |
| Interestincome | (1,91,08,259) | (1,82,64,51 |
| Loss on sale of fixed assets | 48,83,393 | |
| Rent income on investments property | (15,25,588) | (2,93,75 |
| Fixed assets written off | 3,25,048 | 6,79,6 |
| Advances written off | 12,38,946 | 5,05,6 |
| Bad debts written off | 6,00,06,567 | 3,89,96, |
| Miscellaneous balances written off | 12,71,188 | 16,22,7 |
| Provision for doubtful advances | 2,00,000 | 3,40,3 |
| Provision for doubtful debts | 11,78,286 | |
| Provision for obsolescence of inventory | 5,84,094 | |
| Liability no longer required written back | (1,45,13,247) | (1,66,39,4 |
| Transfer to stock options outstanding | 70,16,855 | 8,53,9 |
| Exceptional non cash items: | | |
| - Advances written off (Refer note 47) | | 1,54,88,0 |
| Unrealised foreign exchange gain | (5,63,270) | (15,28,74 |
| Realised foreign exchange gain on sale of investment | | (2,37,46 |
| Operating profit before working capital changes | 22,81,97,522 | 13,05,60,2 |
| Adjustments for (increase)/decrease in operating assets | | |
| Tradereceivables | (23,65,69,788) | (8,34,14,73 |
| Other current assets | (8,00,000) | |
| Non current assets | 2,00,00,000 | |
| Long term loans and advances | (14,81,052) | 1,58,86,6 |
| Short term loans and advances | (3,21,63,929) | (4,04,30,60 |
| Inventories | (1,16,83,141) | (93,62,20 |
| Adjustments for increase/(decrease) in operating liabilities | | |
| Other current liabilities | 6,23,64,373 | 3,72,40,9 |
| Long term provisions | 58,49,813 | 52,39,6 |
| Short term provisions | 43,956 | (10,17,49 |
| Trade payables | 8,20,69,965 | 5,68,79,8 |
| Cash generated from operations | 11,58,27,719 | 11,15,82,3 |
| - · | | , , -, |



| | Taxes paid (net of refund) | (65,75,845) | (67,78,834) |
|---|---|------------------------------|-----------------------------|
| | Net cash generated from operating activities | 10,92,51,874 | 10,48,03,520 |
| - | | | |
| В | Cash flow from investing activities: | | |
| | Purchase of investment of in subsidiaries (net of payable for investments) | (1,07,27,77,393) | (4,79,13,314) |
| | Proceeds from sale of investment in subsidiaries Purchase of fixed assets (net) | - (7,03,03,621) | 6,65,692 (3,17,88,025) |
| | Disposal of fixed assets | 16,00,002 | (3,17,00,025) |
| | (Investments)/proceeds in deposits not considered as cash and cash equivalents (net) | (4,08,77,589) | 5,21,25,080 |
| | Loans given to subsidiaries (including conversion of interest and receivables) | (9,20,12,702) | (2,60,14,513) |
| | Interest income received | 1,85,71,584 | 2,19,08,961 |
| | Rent income on investments property | 15,25,588 | 2,93,750 |
| | Proceeds from realisation of loan given to subsidiaries (including adjustments) | 4,30,43,288 | 3,26,46,904 |
| | Net cash (used in)/generated from investing activities | (1,21,12,30,843) | 19,24,536 |
| c | Cash flow from financing activities: | | |
| | Proceeds from issue of equity shares | 1,72,73,450 | - |
| | Securities premium received on equity shares (net of share issue expenses) | 1,14,59,14,510 | - |
| | Share application money received pending allotment (Refer note 5) | (1,38,56,563) | 1,38,56,563 |
| | Proceeds from long-term borrowings | 9,40,00,000 | 3,50,00,000 |
| | Repayment of long-term borrowings Net increase in working capital borrowings | (6,37,93,627) (41,26,959) | (10,18,29,660) 62,05,448 |
| | Dividend paid during the year | (41,20,959) | (28,476) |
| | Loan processing fee paid | (24,46,639) | (15,41,939) |
| | Interest paid | (4,31,56,440) | (4,31,40,183) |
| | Net cash generated from /(used in) financing activities | 1,12,98,07,733 | (9,14,78,247) |
| | | | |
| | Net increase in cash and cash equivalents | 2,78,28,764 | 1,52,49,808 |
| | Unrealised foreign exchange gain on cash and cash equivalents | 35,732 | - |
| | Cash and cash equivalents at beginning of the year | 3,49,32,620 | 1,96,82,812 |
| | Cash and cash equivalents at end of the year | 6,27,97,116 | 3,49,32,620 |
| | Cash and cash equivalents comprise Balances with banks: | | |
| | – on current accounts | 5,43,55,176 | 2,80,80,092 |



| - Cheques/ drafts on hand | 44,86,231 | 28,98,968 |
|---|--------------|-------------|
| - Cash on hand | 39,55,709 | 39,53,560 |
| | 6,27,97,116 | 3,49,32,620 |
| | | |
| Add: | | |
| Fixed deposits shown under other Cash and bank balances | - | - |
| – Deposits with original maturity for more than 3 months but less than 12 months from the reporting date | 25,92,505 | 59,99,700 |
| - on unpaid dividend account | 17,075 | 19,822 |
| Current restricted cash (Margin money deposit and under lien deposits) | 4,79,98,224 | 37,10,692 |
| Total cash and bank balances at end of the year (Refer note 20) | 11,34,04,920 | 4,46,62,834 |
| | | |

Notes:

1. The above Cash Flow Statement has been prepared under the indirect method set out in AS-3 "Cash Flow Statements" as notified under section 211(3C) of the Companies Act, 1956.

2. Notes to the Financials Statements are integral part of the Cash Flow Statement.

As per our report of even date.

| For Haribhakti & Co. LLP Chartered Accountants | For and on behalf of the Board of Directors of CL Educate Limited | | |
|---|--|-------------------------------|------------------------------|
| Sd/- Raj Kumar Agarwal | Sd/- Gautam Puri | Sd/- Nikhil Mahajan | Sd/- Rachna Sharma |
| Partner | ManagingDirector | Director & CFO | CompanySecretary |
| ICAI Membership No.:074715 | DIN:00033548 | DIN:00033404 | ICSI M. No.: A17780 |
| Place: New Delhi | Place: New Delhi | | |
| Date: June 23, 2015 | Date: June 23, 2015 | | |



CL Educate Limited Notes to the Financial Statements for the year ended March 31, 2015

1. Background

CL Educate Limited ('the Company') was incorporated in India on April 25, 1996 to conduct various educational and consulting programmes. 67.47% (previous year 68.58%) of the shares are being held by the promoters/directors of the Company and their relatives and the balance 32.53% (previous year 31.42%) of the shares are being held by other individuals and companies.

2. Summary of significant accounting policies

(i) Basis for preparation of Financial Statements:

The financial statements have been prepared to comply in all material respects with the Accounting Standards notified under Section 133 of the Companies Act, 2013 ('the Act"), read with Rule 7 of the Companies (Accounts) Rules, 2014. The financial statements have been prepared under the historical cost convention on an accrual basis. The accounting policies have been consistently applied by the Company and are consistent with those used in the previous year.

All assets and liabilities have been classified as current or non-current as per the Company's normal operating cycle and other criteria set out in the Schedule III to the Act. Based on the nature of services, the operating cycle of the Company cannot be ascertained as it may range from 1 month to 3 years due to wide range of various test preparation coaching programmes being offered by the Company. In absence of any ascertainable operating cycle the same has been taken as 12 months for the purpose of current and non-current classification of assets and liabilities except in case of trade receivables, unearned revenue, trade payables related to franchisee fees and prepaid franchisee fees which in view of the management are directly linked to revenue from coaching and hence have been treated as current for the purpose of disclosure in financial statements.

(ii) Use of estimates

The preparation of financial statements in conformity with Generally Accepted Accounting Principles requires management to make estimates and assumptions that affect the reported amounts of assets, liabilities and contingent liabilities at the reported date and the reported amounts of revenues and expenses during the reporting period. Although these estimates are based on the management's best knowledge of current events and actions, actual results could differ from these estimates. Any revision in accounting estimate is recognised prospectively in current and future periods.

(iii) Revenue recognition

Revenue is recognised to the extent that it is probable that the economic benefit will flow to the Company and revenue can be reliably measured.

Educational and training businessr of the Company includes revenue from services and sales of text books.

Revenue from services

Revenue in respect of educational and training fees received from students is recognised on time basis over the period of the course. Fee is recorded at invoice value, net of discounts and taxes, if any.

Revenue in respect of vocational training is recognised over the period of the training period. After, taking into account the uncertainty involved in conditions to be fulfilled under the terms of the contract.

Revenue from sale of text books



Sale of text books for full course is recognised at the time of receipt of first payment on account of test preparation services provided by the Company and is recorded net of discounts and taxes, if any. Other operating income

- Revenue in respect of one-time license fee received from the franchisees is recognised on execution of the contract.
- Revenue from licensing of content given for a long term period and dependent on percentage of revenue earned by the licensee is recognised as and when the right to receive payment is established.
- Revenue from consultancy services and seminar and alliance income is recognised as and when services are actually rendered.
- Revenue from advertising income is recognised on percentage completion basis as per the terms of agreement.
- Revenue from infrastructure fees is recognised on the basis of time period over the period of contract.
- Revenue from royalty is recognised on an accrual basis in accordance with the terms of the relevant agreement.
- Revenue from campus placement is recognised upon provision of services as per the terms of agreement.

Interest

Revenue from interest on time deposits and inter-corporate loans is recognised on the time proportion method taking into consideration the amount outstanding and the applicable interest rates.

Dividend

Dividend income is recognised when the right to receive the same is established.

Unbilled revenue

Unbilled revenue, included in other current assets, represents amounts recognised based on services performed in advance of billing in accordance with service terms.

Unearned revenue

Amounts billed and received or recoverable prior to the reporting date for services to be performed after the reporting date are recorded as unearned revenue in other current liabilities.

iv. Grant

Government grants available to the Company are recognised when both the following conditions are satisfied:

- (a) where there is reasonable assurance that the Company will comply with the conditions attached to them; and
- (b) where such benefits have been earned by the Company and it is reasonably certain that the ultimate collection will be made.

Grants related to specific fixed assets are shown as a deduction from the gross value of the asset concerned in arriving at its book value. The grant is thus recognised in the Statement of Profit and Loss over the useful life of a depreciable asset by way of a reduced depreciation charge. Where the grant equals the whole, or virtually the whole, of the cost of the asset, the asset is shown in the Balance Sheet at a nominal value. Grants for various government projects carried out by the Company are disclosed in other operating income as grant income.



(v) Fixed assets

Tangible assets

Tangible fixed assets are stated at cost of acquisition net of recoverable taxes (wherever applicable), less accumulated depreciation and impairment losses, if any. Cost comprises the purchase price and any cost attributable to bringing the assets to its working condition for its intended use.

Subsequent expenditure related to an item of fixed asset is added to its book value only if it increases the future benefits from the existing asset beyond its previously assessed standard of performance. All other expenses on existing fixed assets, including day to day repair and maintenance and cost of replacing parts are charged to the Statement of Profit and Loss for the period during which such expenses are incurred.

Fixed assets retired from active use and held for disposal are stated at lower of book value and net realisable value as estimated by the Company and are shown separately in the financial statements under other current assets. Loss determined, if any, is recognised immediately in the Statement of Profit and Loss, whereas profit and sale of such assets is recognised only upon completion of sale thereof.

Intangible assets

An intangible asset is recognized when it is probable that the future economic benefits attributable to the asset will flow to the enterprise and where its cost can be reliably measured. Intangible assets are stated at cost of acquisition less accumulated amortisation and impairment losses, if any. Cost comprises the purchase price and any cost attributable to bringing the assets to its working condition for its intended use.

Losses arising from the retirement of, and gain or losses arising from disposal of an intangible asset are determined as the difference between the net disposal proceeds and the carrying amount of asset and recognised as income or expense in the Statement of Profit and Loss.

(vi) Depreciation and amortisation

Depreciation has been calculated on Straight Line Method at the useful lives, which are equal to useful lives specified as per schedule II to the Act. Amortisation has been calculated on straight line method at the useful lives, based on management estimates and in accordance with AS-26.

Depreciation and amortisation on addition to fixed assets is provided on pro-rata basis from the date the assets are ready for intended use. Depreciation and amortisation on sale/discard from fixed assets is provided for up to the date of sale, deduction or discard of fixed assets as the case may be.

Schedule II to the Companies Act 2013 has become applicable to the Company with effect from April 1, 2014. Accordingly, the Company has determined the useful life of its assets as per Schedule II. Revised useful lives and earlier useful lives are as under:

| Particulars Tangible assets: | Revised Useful life (years) | Existing useful life (years) |
|---------------------------------|--------------------------------------|---|
| Leasehold land | 90 (period of lease) | 90 (period of lease) |
| Building | 60 | 60 |
| Furniture and fixtures | 8-10 | 10-15 |
| Office equipment | 5 | 10 |
| Vehicle | 8-10 | 10 |
| Computer equipment | 3 | 5 |
| Computer servers and networks | 6 | 5 |
| Leasehold improvements | Lesser of 3 years or period of lease | of Lesser of 3 years or period of lease |



| Intangible assets: (Life ascertai | ned in accordance with A | IS- 26) |
|-----------------------------------|--------------------------|---------|
| Trademark | 5 | 5 |
| Software | 5 | 5 |
| Content development | 5 | 5 |
| License fees | 10 | 10 |
| Intellectual property rights | 10 | 10 |
| Goodwill | 5 | 5 |

In accordance with the transitional provisions of Schedule II, in respect of assets where the remaining useful life is 'Nil', their carrying amount aggregating ₹ 7,102,533 and deferred tax thereon has been adjusted after retaining the residual value as on April 1, 2014 as determined by the management has been adjusted against the opening balance of retained earnings as on that date.

As a consequence, had the company not adopted Schedule II to the Companies Act, 2013, depreciation for the year would have been lower by $\stackrel{\textbf{T}}{=}$ 1,474,962, profit for the year would have been higher by $\stackrel{\textbf{T}}{=}$ 1,474,962 and the written down value of assets as at March 31, 2015 would have been $\stackrel{\textbf{T}}{=}$ 467,843,452 as against reported written down value of

(vii) Impairment of assets

The carrying amounts of assets are reviewed at each Balance Sheet date if there is any indication of impairment based on internal/external factors. An impairment loss is recognised wherever the carrying amount of an asset exceeds its recoverable amount. The recoverable amount is the greater of the asset's net selling price and value in use. In assessing value in use, the estimated future cash flows are discounted to their present value at the weighted average cost of capital.

After impairment, depreciation/amortisation is provided on the revised carrying amount of the asset over its remaining useful life.

(viii) Borrowing cost

Borrowing costs directly attributable to acquisition or construction or production of assets which takes substantial period of time to get ready for its intended use are included as cost of such assets to the extent they relate to the period till such assets are ready to be put to use. Other borrowing costs are recognised as an expense in the period in which they are incurred.

(ix) Leases:

Where the Company is lessee

Finance leases, which effectively transfer to the Company substantially all the risks and benefits incidental to ownership of the leased item, are capitalized at the inception of the lease term at the lower of the fair value of the leased property and present value of minimum lease payments. Lease payments are apportioned between the finance charges and reduction of the lease liability so as to achieve a constant rate of interest on the remaining balance of the liability. Finance charges are recognised as finance costs in the Statement of Profit and Loss. Lease management fees, legal charges and other initial direct costs of lease are capitalised.

A leased asset is depreciated on a straight-line basis over the useful life of the asset as determined by the management or the useful life envisaged in Schedule II to the Act, whichever is lower. However, if there is no reasonable certainty that the Company will obtain the ownership by the end of the lease term, the capitalised asset is depreciated on a straight-line basis over the shorter of the estimated useful life of the asset, the lease term and the useful life envisaged in Schedule II to the Act.



Leases, where the lessor effectively retains substantially all the risks and benefits of ownership of the leased item, are classified as operating leases. Operating lease payments are recognised as an expense in the Statement of Profit and Loss on a straight-line basis over the lease term.

Where the Company is the lessor

Leases in which the Company transfers substantially all the risks and benefits of ownership of the asset are classified as finance leases. Assets given under finance lease are recognised as a receivable at an amount equal to the net investment in the lease. After initial recognition, the Company apportions lease rentals between the principal repayment and interest income so as to achieve a constant periodic rate of return on the net investment outstanding in respect of the finance lease. The interest income is recognised in the Statement of Profit and Loss. Initial direct costs such as legal costs, brokerage costs, etc. are recognised immediately in the Statement of Profit and Loss.

Leases in which the Company does not transfer substantially all the risks and benefits of ownership of the asset are classified as operating leases. Assets subject to operating leases are included in fixed assets. Lease income on an operating lease is recognised in the Statement of Profit and Loss on a straight-line basis over the lease term. Costs, including depreciation, are recognised as an expense in the Statement of Profit and Loss. Initial direct costs such as legal costs, brokerage costs, etc. are recognised immediately in the Statement of Profit and Loss.

(x) Investment property

An investment in land or buildings, which is not intended to be occupied substantially for use by, or in the operations of, the Company, is classified as investment property. Investment properties are stated at cost, net of accumulated depreciation and accumulated impairment losses, if any.

The cost comprises purchase price and directly attributable cost of bringing the investment property to its working condition for the intended use. Any trade discounts and rebates are deducted in arriving at the purchase price.

Depreciation on building component of investment property is calculated on a straight-line basis using the rate arrived at based on the useful life estimated by the management, or that prescribed under the Schedule II to the Act.

On disposal of an investment, the difference between its carrying amount and net disposal proceeds is charged or credited to the Statement of Profit and Loss.

(xi) Investments other than investments property

Accounting treatment

Investments which are readily realisable and intended to be held for not more than one year from the date on which such investments are made are classified as current investments. All other investments are classified as long-term investments.

On initial recognition, all investments are measured at cost. The cost comprises purchase price and directly attributable acquisition charges such as brokerage, fees and duties. If an investment is acquired, or partly acquired, by issue of shares or other securities, the acquisition cost is the fair value of the securities issued. If an investment is acquired in exchange for another asset, the acquisition is determined by reference to the fair value of the asset given up or by reference to the fair value of the investment acquired, whichever is more clearly evident.

Current investments are carried in the financial statements at lower of cost and fair value determined on an individual investment basis. Long-term investments are carried at cost. However, provision for diminution in value is



made to recognise a decline other than temporary in the value of long term investments on individual investment basis.

On disposal of an investment, the difference between its carrying amount and net disposal proceeds is charged or credited to the Statement of Profit and Loss.

Classification in the financial statements as per requirements of Schedule III

Investments that are realisable within the period of twelve months from the balance sheet date are classified as current investment. All other investments are classified as non-current investments.

(xii) Inventories

Inventories comprising traded goods are valued at the lower of cost and net realisable value. Cost comprises all costs of purchases and other costs incurred in bringing the inventory to their present location and condition. Cost is determined on first in first out basis. Net realisable value is the estimated selling price in the ordinary course of business, less estimated costs of completion and estimated costs necessary to make the sale. The comparison of cost and net realisable value is made on individual item basis.

(xiii) Employee Benefits

Short term employee benefits:

All employee benefits payable wholly within twelve months of rendering the service are classified as short term employee benefits. Benefits such as salaries, wages, and bonus etc are recognised in the Statement of Profit and Loss in the period in which the employee renders the related service.

Long term employee benefits:

i. Defined contribution plan: Provident fund

All employees of the Company are entitled to receive benefits under the Provident Fund, which is a defined contribution plan. Both the employee and the employer make monthly contributions to the plan at a predetermined rate as per the provisions of The Employees Provident Fund and Miscellaneous Provisions Act, 1952. These contributions are made to the fund administered and managed by the Government of India.

Defined contribution plan: Employee state insurance

Employees whose wages/salary are within the prescribed limit in accordance with the Employee State Insurance Act, 1948, are covered under this scheme. These contributions are made to the fund administered and managed by the Government of India.

The Company's contributions to these schemes are expensed off in the Statement of Profit and Loss. The Company has no further obligations under these plans beyond its monthly contributions.

ii. Defined Benefit Plan: Gratuity

The Company provides for retirement benefits in the form of Gratuity. Benefits payable to eligible employees of the company with respect to gratuity, a defined benefit plan is accounted for on the basis of an actuarial valuation as at the balance sheet date. In accordance with the Payment of Gratuity Act, 1972, the plan provides for lump sum payments to vested employees on retirement, death while in service or on termination of employment in an amount equivalent to 15 days basic salary for each completed year of service. Vesting occurs upon completion of



five years of service. The present value of such obligation is determined by the projected unit credit method and adjusted for past service cost and fair value of plan assets as at the balance sheet date through which the obligations are to be settled. The resultant actuarial gain or loss on change in present value of the defined benefit obligation or change in return of the plan assets is recognised as an income or expense in the Statement of Profit and Loss. The expected return on plan assets is based on the assumed rate of return of such assets. The Company contributes to a trust set up by the Company which further contributes to a policy taken from the Life Insurance Corporation of India.

iii. Other long-term benefits: Leave encashment

Benefits under the Company's leave encashment scheme constitute other employee benefits. The liability in respect of leave encashment is provided on the basis of an actuarial valuation done by an independent actuary at the end of the year. Actuarial gain and losses are recognised immediately in the Statement of Profit and Loss.

Employee stock option scheme

The Employee Stock Option Scheme ('the Scheme') provides for the grant of equity shares of the Company to its employees. The Scheme provides that employees are granted an option to acquire equity shares of the Company that vests in a graded manner. The options may be exercised within a specified period. The Company follows the fair value method to account for its stock-based employee compensation plans. Compensation cost is measured using independent valuation by a firm of Chartered Accountants using Black-Scholes model and in accordance with the guidance note issued by the Institute of Chartered Accountants of India. Compensation cost, if any is amortised over the vesting period.

(xiv) Foreign exchange transactions

Transactions in foreign currency are recorded at the exchange rate prevailing at the date of the transaction. Exchange differences arising on foreign currency transactions settled during the year are recognized in the Statement of Profit and Loss.

Monetary assets and liabilities denominated in foreign currencies as at the balance sheet date, not covered by forward exchange contracts, are translated at year end rates. The resultant exchange differences are recognized in the Statement of Profit and Loss. Non monetary assets and liabilities are recorded at the rates prevailing on the date of the transaction.

Translation of integral and non integral foreign operations

The Company classifies its foreign operations as either "integral foreign operations" or "non integral foreign operations".

The financial statements of an integral foreign operation are translated as if the transactions of the foreign operations have been those of the Company itself. The assets and liabilities (except share capital which is taken at historical cost) both monetary and non monetary, of the non integral foreign operation are translated at the closing rate. Income and expense items of the non integral foreign operation are translated at average rates at the date of transaction. All resulting exchange differences are accumulated in a foreign currency translation reserve until the disposal of the net investment, at which time the accumulated amount is recognized as income or as expense.

When there is a change in the classification of a foreign operation, the translation procedures applicable to the revised classifications are applied from the date of the change in the classification.

(xv) Taxation

Tax expense for the year comprising current tax, deferred tax charge or benefit and MAT credit entitlement is included in determining the net profit for the year.

Current tax

Current income tax is measured at the amount expected to be paid to the tax authorities in accordance with the Indian Income Tax Act, 1961.

Deferred tax

Deferred tax charge or credit reflects the tax effects of timing differences between accounting income and taxable income for the period. The deferred tax charge or credit and the corresponding deferred tax liabilities or assets are recognised using the tax rates that have been enacted or substantively enacted by the balance sheet date. Deferred tax assets are recognised only to the extent there is reasonable certainty that the assets can be realized in future; however, where there is unabsorbed depreciation or carry forward of losses, deferred tax assets are recognised only if there is a virtual certainty backed by convincing evidence of realisation of such assets. Deferred tax assets are reviewed at each Balance Sheet date and are written-down or written-up to reflect the amount that is reasonably / virtually certain (as the case may be) to be realised.

The break-up of the major components of the deferred tax assets and liabilities as at Balance Sheet date has been arrived at after setting off deferred tax assets and liabilities where the entity has a legally enforceable right to setoff assets against liabilities and where such assets and liabilities relate to taxes on income levied by the same governing taxation laws.

Minimum alternate tax

Minimum alternate tax (MAT) under the Income Tax Act, 1961, payable for the year is charged to the Statement of Profit and Loss as current tax. The company recognizes MAT credit available as an asset only to the extent that there is convincing evidence that the Company will pay normal income tax during the specified period, i.e., the period for which MAT credit is allowed to be carried forward. In the year in which the Company recognizes MAT credit as an asset in accordance with the Guidance Note on accounting for credit available in respect of Minimum Alternative Tax under the Income-tax Act, 1961, the said asset is created by way of credit to the Statement of Profit and Loss and shown as "MAT Credit Entitlement." The Company reviews the "MAT credit entitlement" asset at each reporting date and writes down the asset to the extent the Company does not have convincing evidence that it will pay normal tax during the specified period.

(xvi) Provisions, contingent liabilities and contingent assets

Provision

The Company creates a provision when there is present obligation as a result of a past event that probably requires an outflow of resources and a reliable estimate can be made of the amount of obligation.

Contingent liabilities

A disclosure for a contingent liability is made when there is a possible obligation or a present obligation that probably will not require an outflow of resources or where a reliable estimate of the obligation cannot be made.

Contingent assets

Contingent assets are neither recorded nor disclosed in the financial statements.

(xvii) Cash and cash equivalents

Cash and cash equivalents include cash in hand, demand deposits with banks, other short term highly liquid investments with original maturities of three months or less.

(xviii) Exceptional items

Items of income or expense from ordinary activities which are of such size, nature or incidence that, their disclosure is relevant to explain the performance of the enterprise for the period, are disclosed separately in the Statement of Profit and Loss.

(xix) Earnings per share

Basic earnings per share are calculated by dividing the net profit or loss for the year attributable to equity shareholders by the weighted average number of equity shares outstanding during the year. The weighted average numbers of equity shares outstanding during the year are adjusted for events such as bonus issue, share split or consolidation of shares.

For calculating diluted earnings per share, the net profit or loss for the year attributable to equity shareholders and the weighted average number of shares outstanding during the year are adjusted for the effects of all dilutive potential equity shares. The dilutive potential equity shares are deemed converted into equity shares as at the beginning of the year, unless they have been issued at a later date.

(xx) Segment Reporting

The Company identifies primary segments based on the dominant source, nature of risks and returns and the internal organisation and management structure. The operating segments are the segments for which separate financial information is available and for which operating profit/loss amounts are evaluated regularly by the executive Management in deciding how to allocate resources and in assessing performance.

'The accounting policies adopted for segment reporting are in line with the accounting policies of the Company. Segment revenue, segment expenses, segment assets and segment liabilities have been identified to segments on the basis of their relationship to the operating activities of the segment.

Inter-segment revenue is accounted on the basis of transactions which are primarily determined based on market / fair value factors.

Revenue, expenses, assets and liabilities which relate to the Company as a whole and are not allocable to segments on reasonable basis have been included under "unallocated revenue / expenses / assets / liabilities".

(xxi) Share issue expenses

Share issue expenses are adjusted against the securities premium account as permissible under Section 52 of the Act, to the extent balance is available for utilization in the securities premium account. The balance of share issue expenses in excess of securities premium account, if any, are charged to Statement of Profit and Loss.

(xxii) Material Events

Material events occurring after the balance sheet date are taken into cognizance.



CL Educate Limited Notes to the Financial Statements for the year ended March 31, 2015

3. Share capital

a) The Company has one class of shares i.e. Equity Shares [previous year three classes of shares i.e. Equity shares (Class-I), Compulsorily convertible 0.01% non cumulative preference shares (CCPS)(Class -II) and Optionally convertible 0.01% non cumulative preference shares (OCPS)(Class-III)], having a par value of ₹ 10 per share.

| Particulars | March 31, 2015 | | March 31, 2014 | |
|---|----------------|----------------|-----------------------|--------------------------|
| | Numbers | Amount in ₹ | Numbers | Amount in ₹ |
| Authorised | | | | |
| Equity shares of ₹ 10 each (previous year ₹ 10) with equal voting rights | 1,60,00,000 | 16,00,00,000 | 1,30,00,000 | 13,00,00,000 |
| Preference shares of ₹ 10 each (previous year ₹ 10) | - | - | 20,00,000 | 2,00,00,000 |
| | 1,60,00,000 | 16,00,00,000 | 1,50,00,000 | 15,00,00,000 |
| Issued, subscribed and fully paid up Equity shares of ₹ 10 each (previous year ₹ 10) with equal voting rights (Class -I) Compulsorily convertible 0.01% non cumulative preference shares (CCPS) of ₹ 10 each (previous year ₹ 10) (Class -II) | 1,16,45,155 | - 11,64,51,550 | 94,17,810 4,11,045 | 9,41,78,100 41,10,450 |
| Optionally convertible 0.01% non cumulative preference shares (OCPS) of ₹ 10 each (Class -III) | - | - | 88,955 | 8,89,550 |
| | 1,16,45,155 | 11,64,51,550 | 99,17,810 | 9,91,78,100 |

b) Reconciliation of shares outstanding as at the beginning and at the end of the reporting year

1) Class-I shares-Equity shares

| Particulars | March 31, 2015 | | March 31, 2014 | |
|--|----------------|--------------|----------------|-------------|
| | Numbers | Amount in ₹ | Numbers | Amount in ₹ |
| At the beginning of year | 94,17,810 | 9,41,78,100 | 94,17,810 | 9,41,78,100 |
| Add: Share issued during the year by way of: | | | | |
| -Allotment of share for a consideration in cash (Refer footnote i) | 10,64,426 | 1,06,44,260 | - | - |
| -Allotment of share for a consideration other than in cash (Refer footnote ii, iii and iv) | 11,62,919 | 1,16,29,190 | - | - |
| Outstanding at the end of the year | 1,16,45,155 | 11,64,51,550 | 94,17,810 | 9,41,78,100 |



Footnote i.

During the year, pursuant to a Share Subscription and Amendment Agreement dated August 12, 2014 between the Company, individual promoters and a shareholder GPE (India) Limited, Mauritius, the Company has issued 467,293 equity shares of $\overline{\mathbf{T}}$ 10 each at a price of $\overline{\mathbf{T}}$ 590 per share to GPE (India) Limited, Mauritius in two tranches of 230,000 equity shares and 237,293 equity shares on September 05, 2014 and September 16, 2014 respectively.

During the year, pursuant to the Share Subscription Agreement dated September 05, 2014 between the Company, individual promoters and a shareholder Housing Development Finance Corporation Limited (HDFC Limited), the Company has issued 594,233 equity shares of ₹ 10 each at a price of ₹ 590 per share to HDFC Limited on September 05, 2014.

Footnote ii.

The Board of Directors of the Company at its meeting held on August 11, 2014 proposed a scheme wherein eligible domestic shareholders of a subsidiary company Career Launcher Education and Infrastructure Services ("CLEIS Investor") holding equity shares of CLEIS were given a "share swap option" to swap shares of CLEIS with shares of CL Educate Limited at an agreed share swap ratio. This share swap option was proposed with an objective to consolidate company's shareholding in CLEIS.

Pursuant to such share option swap, the Board of Directors of the Company at its meeting held on September 05, 2014 approved to allot 1 equity share of the Company of ₹ 10 each for 2.10 equity shares of CLEIS held by the eligible CLEIS investors subject to adjustment and rounding up. Such swap ratio has been determined in accordance with the Relative Valuation Report obtained by the Company from a Category-1 Merchant Banker.

Pursuant to the resolutions passed by the Board of directors at its meetings held on August 11 and September 05, 2014 and pursuant to the shareholders' approval to the scheme at the Annual General Meeting of the Company held on September 05, 2014, the Company issued 904,139 equity shares of ₹ 10 each at an effective price of ₹ 590 to CLEIS investors in lieu of 1,898,684 shares of CLEIS. Consequent to share swap, the Company now holds 97.99% shares in CLEIS as against 57.55% shares prior to the share swap.

Footnote iii

The Company has acquired third and last tranche of shares in GKP by payment of cash consideration and balance consideration amounting $\stackrel{?}{\stackrel{?}{\stackrel{}}}$ 13,856,863 is settled by issue of 23,486 equity shares at the price of $\stackrel{?}{\stackrel{?}{\stackrel{}}}$ 590 per share . (Refer footnote i of note 15)

2) Class-II shares-CCPS

| Particulars | March 31, 2015 | | March 31, 2014 | |
|-------------------------------------|----------------|-------------|----------------|-------------|
| | Numbers | Amount in ₹ | Numbers | Amount in ₹ |
| At the beginning of the year | | | | |
| | 4,11,045 | 41,10,450 | 4,11,045 | 41,10,450 |
| Add: Share issued during the year | | | | |
| Less: conversion into equity shares | - 4,11,045 | 41,10,450 | - | - |
| (refer footnote iv) | 4,11,045 | 41,10,430 | - | |
| Outstanding at the end of the year | - | - | 4,11,045 | 41,10,450 |



3) Class-III shares-OCPS

| Particulars | March 31, 2015 | | March 31, 2014 | |
|-------------------------------------|----------------|-------------|----------------|------------|
| | Numbers | Amount in ₹ | Numbers | Amount in₹ |
| At the beginning of the year | | | | |
| | 88,955 | 8,89,550 | 88,955 | 8,89,550 |
| Add: Share issued during the year | _ | - | - | _ |
| Less: conversion into equity shares | 88,955 | | | - |
| (refer footnote iv) | | 8,89,550 | - | |
| Outstanding at the end of the year | - | - | | 8,89,550 |
| - · | | | 88,955 | |

Footnote iv

During the financial year 2012-13, the Company had issued 411,045, 0.01% Non-Cumulative Compulsorily Convertible Preference Shares (CCPS) of \mathfrak{T} 10 each at a price of \mathfrak{T} 200 per share termed as Class II and 88,955, 0.01% Non-Cumulative Optionally Convertible Preference Shares (OCPS) of \mathfrak{T} 10 each issued at a price of \mathfrak{T} 200 per share termed as Class III to GPE (India) Limited and Gaja Trustee Company Private Limited respectively.

Each holder of CCPS had to get his shares converted in to equity shares as per the terms of conversion stipulated in the addendum number 3 to the Share Subscription and Shareholders Agreement dated November 02, 2012 within 5 years from the closing date i.e. November 09, 2012. (The price of conversion is detailed below. Refer footnote D)

Each holder of OCPS had either to get his shares converted in to equity shares or redeemed in cash as per the terms of conversion stipulated in the addendum number 3 to the Share Subscription and Shareholders Agreement dated November 02, 2012 at any time. (The price of conversion is detailed below. Refer footnote D).

The Board of Directors at its meeting dated July 22, 2014 approved of the conversion of such CCPS and OCPS into equity shares of ₹ 10 each at a price of ₹ 425 per share. The details of the equity shares issued are as given below:

| Name of the Shareholder | Nature of Preference Shares held | No. of Preference Shares held | No. of Equity Share Issued |
|--------------------------------------|--|----------------------------------|----------------------------|
| GPE (India) Limited | OCPS | 4,11,045 | 1,93,433 |
| Gaja Trustee Company Private Limited | CCPS | 88,955 | 41,861 |

c) Terms/rights attached to equity shares

For the year ended March 31, 2015

Voting

Each holder of equity shares is entitled to one vote per share held.

Dividends

The Company declares and pays dividends in Indian rupees. The dividend proposed by the Board of Directors is subject to approval of the shareholders in ensuing Annual General Meeting except in the case where interim dividend is distributed. The Company has not distributed any dividend in the current year and previous year.



Liquidation

In the event of liquidation of the Company, the holders of equity shares shall be entitled to receive all of the remaining assets of the Company, after distribution of all preferential amounts, if any. Such distribution amounts will be in proportion to the number of equity shares held by the shareholders.

For the year ended March 31, 2014

A. Voting

1) Class-I shares-Equity shares: Each holder of this class of shares is entitled to one vote per share held.

2) Class-II shares-CCPS: This class of shares do not carry any voting rights.

3) Class-III shares-OCPS: This class of shares do not carry any voting rights.

B. Dividends

1) Class-I shares-Equity shares: The Company declares and pays dividends in Indian rupees. The dividend proposed by the Board of Directors is subject to approval of the shareholders in ensuing Annual General Meeting except in the case where interim dividend is distributed.

2) Class-II shares-CCPS: The Company declares and pays dividends in Indian rupees. CCPS had preferential right of dividend over equity shares in event of declaration of dividend. These shares carry dividend rate of 0.01%. The dividend is payable only when the Company declares dividend during a particular financial year.

3) Class-III shares-OCPS: The Company declares and pays dividends in Indian rupees. OCPS had preferential right of dividend over equity shares in event of declaration of dividend. These shares carry dividend rate of 0.01%. The dividend is payable only when the Company declares dividend during a particular financial year.

C. Liquidation

1) Class-I shares-Equity shares: In the event of liquidation of the Company, the holders of equity shares shall be entitled to receive all of the remaining assets of the Company, after distribution of all preferential amounts, if any. Such distribution amounts will be in proportion to the number of equity shares held by the shareholders.

2) *Class-II shares-CCPS:* In the event of liquidation of the Company, the holders of CCPS shall be entitled to receive all of the remaining assets of the Company, after distribution of all preferential amounts, if any and before payment to equity shareholders. Such distribution amounts will be in proportion to the number of CCPS held by the shareholders upto the extent of agreed conversion amount of such shares.

3) Class-III shares-OCPS: In the event of liquidation of the Company, the holders of OCPS shall be entitled to receive all of the remaining assets of the Company, after distribution of all preferential amounts, if any and before payment to equity shareholders. Such distribution amounts will be in proportion to the number of OCPS held by the shareholders upto the extent of agreed redemption/conversion amount of such shares.

D. Other terms and conditions

1) Class-II shares-CCPS:

On December 14, 2012 the Company had issued 411,045 class- II, 0.01% CCPS of ₹ 10 each.

Each share holder of CCPS had to get his share converted into equity share as per price of conversion mentioned below within 5 years from closing date i.e. November 9, 2012.

Conversion price 1:

If Company raises additional funds of a minimum of ₹ 100,000,000 through the issue of new shares within a period of 90 days i.e. February 7, 2013 from the closing date i.e. November 9, 2012, the CCPS shall be converted into equity shares at a price per share equal to the price per share of the new shares so issued in a manner to yield an IRR of 15% per annum, calculated on daily basis for the period from the closing date till the date on which the new shares are so issued.

Conversion price 2:

If the Company does not raise additional funds within 90 days from the closing date or if the Company raises additional funds of less than ₹ 100,000,000 through the issue of new shares within a period of 90 business days from the closing date, the CCPS shall be converted into equity shares at a price per share based on aggregate equity valuation of such fund raised of less than ₹100,000,000 or 12.5 multiplied by the EBITDA as per audited consolidated financial statements of the Company and its subsidiaries for the twelve month period ended March 2013, whichever is lower. 31, If the Consolidated audited EBITDA of the Company for the year ended March 31, 2013 is less than ₹ 360,000,000 or if audited consolidated financial statements are not made available to shareholder by September 30, 2013, shareholder shall have right, exercisable at its sole discretion at any time by written notice to the Company and the founders and the Company, to require the Company to convert all of their shareholding as Class-II shares-CCPS into such number of equity shares that ensures shareholder an internal rate of return of 15% on the investment amount calculated from the closing date upto the date of such conversion. Founders and the Company, jointly and severally undertake and agree to shareholder, to procure third parties to acquire and purchase of all of the Class-II shares-CCPS held by shareholder at conversion price arrived in accordance with the shareholder agreement. In event such purchase by third party doesn't happen in 60 days of conversion, founders and the Company are jointly and severally liable to purchase the same at above mentioned conversion price.

Conversion price 3:

If for any reason whatsoever under applicable laws the Company is unable to undertake the conversion, shareholder shall have the right to seek the conversion of these shares at a price per equity share of ₹ 425. If the Company subsequently raises additional fund through issue of new shares at a price per share lower than above conversion price, the the following conditions shall apply:

i. If shareholder has already exercised its options under above then the founders shall procure the Company to, and the Company shall take all reasonable steps to issue such number of additional equity shares to the shareholder as if the Class-II shares-CCPS had converted at a price per share equal to the price per share of such new shares. Such additional equity shares shall, subject to applicable laws be issued at no further cost to shareholder.

ii. If shareholder has not exercised its options under Conversion Price 1 and Conversion Price 2, then at shareholder's options, CCPS may be converted into equity shares of the Company at a price per share equal to the price of such new share.



2) Class-III shares-OCPS:

On December 14, 2012, the company had issued 88,955 class-II, 0.01% OCPS of ₹ 10 each.

Each share holder of OCPS had to get his share converted into equity share or redeemed in cash as per price of conversion mentioned below at any time.

Conversion price 1:

If Company raises additional funds of a minimum of ₹ 100,000,000 through the issue of new shares within a period of 90 days i.e. February 7, 2013 from the closing date i.e. November 9, 2012, the OCPS shall be converted into equity shares at a price per share equal to the price per share of the new shares so issued in a manner to yield an IRR of 15% per annum, calculated on daily basis for the period from the closing date till the date on which the New Shares are so issued.

Conversion price 2:

If the Company does not raise additional funds within 90 days from the closing date or if the Company raises additional funds of less than ₹100,000,000 through the issue of new shares within a period of 90 business days from the closing date, the OCPS shall be converted into equity shares at a price per share based on aggregate equity valuation of such fund raised of less than ₹100,000,000 or 12.5 multiplied by the EBITDA as per audited consolidated financial statements of the Company and its subsidiaries for the twelve month period ended March whichever 31, 2013, is lower. If the Consolidated audited EBITDA of the Company for the year ended March 31, 2013 is less than ₹ 360,000,000 or if audited consolidated financial statements are not made available to shareholder by September 30, 2013, shareholder shall have right, exercisable at its sole discretion at any time by written notice to the Company and the founders and the Company, to require the Company, to redeem all of their shareholding as Class-III shares-OCPS at a price that ensures shareholder an internal rate of return of 15% on the investment amount calculated from the date upto the date of such closing redemption. Founders and the Company, jointly and severally undertake and agree to shareholder, to procure third parties to acquire and purchase of all of the Class-III shares-OCPS held by shareholder at conversion price arrived in accordance with shareholder agreement. In event such purchase by third party doesn't happen in 60 days of conversion, founders and the Company are jointly and severally liable to purchase the same at above mentioned conversion price.

Conversion price 3:

If for any reason whatsoever under applicable laws the Company is unable to undertake the conversion/redemption, shareholder shall have the right to seek the conversion of these shares at a price per ₹ equity share of 425. If the Company subsequently raises additional fund through issue of new shares at a price per share lower than above conversion price, the the following conditions shall apply: i. If shareholder had already exercised its options under above then the founders shall procure the Company to, and the Company shall take all reasonable steps to issue such number of additional equity shares to shareholder as if the Class-III shares-OCPS had converted at a price per share equal to the price per share of such new shares. Such additional equity shares shall, subject to applicable laws be issued at no further cost to shareholder.

ii. If shareholder had not exercised its options under Conversion Price 1 and Conversion Price 2, then at shareholder's options, The Class-III shares-OCPS may be converted into equity shares of the Company at a price per share equal to the price of such new share.

d) Shares held by the holding company/ultimate holding company and/or their associates/ subsidiaries and shareholders holding more than 5% shares in the Company.



1) Class-I shares-Equity shares

| Name of share holders | March 31 | , 2015 | March 31, 2014 | | |
|---|------------------------|------------------|----------------------|----------------|--|
| | Numbers | % held | Numbers | % held | |
| Mr. Gautum Puri | 25,62,579 | 22.01% | 25,49,186 | 27.07% | |
| Mr. Satya Narayanan R | 25,62,579 | 22.01% | 25,49,186 | 27.07% | |
| Bilakes Consulting Private Limited GPE (India) Limited | 12,45,193 14,26,473 | 10.69% 12.25% | 7,86,859 7,65,747 | 8.36% 8.13% | |
| HDFC Limited | 5,94,233 | 5.10% | - | - | |
| | 83,91,057 | 72.06% | 66,50,978 | 70.62% | |

As per records of the Company, including its register of shareholders/members, the above shareholding represents both legal and beneficial ownerships of shares.

2) Class-II shares-CCPS

| Name of share holders | March 3 | 1, 2015 | March 31, 2014 | | |
|-----------------------|---------|---------|----------------|---------|--|
| | Numbers | % held | Numbers | % held | |
| GPE (India) Limited | - | - | 4,11,045 | 100.00% | |
| | - | - | 4,11,045 | 100% | |

As per records of the Company, including its register of shareholders/members, the above shareholding represents both legal and beneficial ownerships of shares.

3) Class-III shares-OCPS

| Name of share holders | March 31, 2015 | | March 31, 2014 | |
|--------------------------------------|----------------|--------|----------------|---------|
| | Numbers | % held | Numbers | % held |
| Gaja Trustee Company Private Limited | - | - | 88,955 | 100.00% |
| | | | 88,955 | 100.00% |

As per records of the company, including its register of shareholders/members, the above shareholding represents both legal and beneficial ownerships of shares.

e) No class of shares have been issued as bonus shares and shares issued for consideration other than cash during the year of five years immediately preceding the reporting date except for one class of share for which aggregate value has been mentioned below :

1) Class-I shares-Equity shares

| | March 31, | March 31, |
|---|--------------|--------------|
| | 2015 | 2014 |
| | Numbers | Numbers |
| | In aggregate | In aggregate |
| Equity shares allotted as fully paid-up pursuant to contracts for consideration other than cash | 18,26,951 | 6,70,032 |
| | 18,26,951 | 6.70.032 |



In addition, the Company has issued total equity shares 7,675 of $\overline{\mathbf{T}}$ 10 each fully paid up (as on March 31, 2014 4,775 of $\overline{\mathbf{T}}$ 10 each fully paid up) during the year of five years immediately preceding the reporting date on exercise of options granted under the employee stock option plans wherein part consideration was received in form of employee services.

f) No class of shares have been bought back by the Company during the year of five years immediately preceding the reporting date.

Shares reserved for issue under options

g) Employees stock option schemes (ESOP) (refer note 37)

The Company has one stock option plan. Employee stock options are convertible into equity shares in accordance with the respective employees' stock option plan.

Pursuant to the resolution passed by the Board of Directors at its meeting on March 6, 2008 and the Special Resolution passed by the members in the EGM held on March 31, 2008, the Company introduced "Career Launcher Employee Stock Options Plan 2008" which provides for the issue of 250,000 equity shares to employees of the Company and its subsidiaries. All the above options granted are planned to be settled in equity at the time of exercise and have maximum vesting period of 5 years from the date of respective grants. As at March 31, 2015 and March 31, 2014 the Company had 29,743 and 56,143 number of shares reserved for issue under the scheme respectively.

Pursuant to the resolution passed by the Board of Directors at its meeting held on January 28, 2014 and special resolution passed by the members in the Extraordinary general meeting held on May 29, 2014, the Company renewed "Career Launcher Employee Stock Options Plan 2008" for a further period of one year i.e. from April 01, 2014 upto March 31, 2015 by Board and from May 30, 2014 upto May 29, 2015 by shareholders respectively. Subsequently, the Company has approved and adopted the amended "Career Launcher Employee Stock Options Plan 2008" in its Annual General Meeting held on September 5, 2014 and the same is valid for a period of 3 years.

Further, pursuant to the resolution passed by the Board of Directors at its meeting held on August 11, 2014 and resolution passed by the members in the Annual General Meeting held on September 05, 2014, the Company renewed "Career Launcher Employee Stock Options Plan 2008" for a further period till May 29, 2015.

| | March 31, 2015 Amount in₹ | March 31, 2014 Amount in ₹ |
|--|------------------------------|-------------------------------|
| 4.1.Securities premium account | | |
| Opening balance | 69,37,01,683 | |
| (+) Securities premium received | | 69,37,01,68 |
| -on issue of shares in cash | 61,64,63,580 | |
| -on issue of equity shares consideration other than cash | 54,06,69,510 | |
| +) Transfer from Class-II shares-CCPS conversion eserve | 48,31,186 | |
| +) Transfer from Class-III shares-OCPS edemption/conversion reserve | 10,45,526 | |
| -) Share swap expenses | (1,12,18,580) | |
| Closing balance | 1,84,54,92,905 | 69,37,01,68 |



| 4.2.Class-II shares-CCPS conversion reserve Opening balance (-) Transferred to share premium during the year Closing balance | 48,31,186 (48,31,186) - | 48,31,186 - 48,31,186 |
|--|---|-------------------------------------|
| 4.3.Class-III shares-OCPS redemption/conversion reserve Opening balance (-) Transferred to share premium during the year Closing balance | 10,45,526 (10,45,526) - | 10,45,526 - 10,45,526 |
| 4.4.Capital reserves Opening balance Closing balance | 19,939 19,939 | 19,939 19,939 |
| 4.5.General reserves Opening balance Closing balance | 57,84,256 57,84,256 | 57,84,256 57,84,256 |
| 4.6.Employee stock option outstanding Gross employee stock compensation for options granted in earlier years (+) Gross compensation for options for the year | 93,27,206 70,16,855 | 84,73,256 8,53,950 |
| (+) Gross compensation for options granted to employees of subsidiary (Refer footnote i of note 22) Closing balance | 2,28,41,122 3,91,85,183 | - 93,27,206 |
| 4.7.Surplus in the Statement of Profit and LossOpening balance(+) Net profit for the year | 29,84,20,325 6,57,56,319 | 28,09,26,939 1,74,93,386 |
| (-) Adjusted depreciation (-) Schedule II adjustment of deferred tax Closing balance | (71,02,533) (23,48,097) 35,47,26,014 | - - - 2 9,84,20,325 |
| Total reserves and surplus | 2,24,52,08,297 | 1,01,31,30,121 |

Pursuant to the transitional provisions of Schedule II in respect of fixed assets where the remaining useful life is "Nil" as on April 1, 2014, their carrying amount aggregating $\stackrel{\textbf{<}}{}$ 7,102,533 and deferred tax thereon has been adjusted against the opening reserves.



5. Share application money pending allotment

There is no share application money pending allotment as at March 31, 2015.

For the year ended March 31, 2014

Share application money in the previous year represent shares to be issued to former promoters of G.K. Publications Private Limited for acquiring the third and last tranche of shares in G.K. Publications Private Limited by payment of consideration as stipulated in the investment agreement entered on November 12, 2011 with the former promoters of G.K. Publications Private Limited, including consideration by way of issue of equity shares of the Company of value $\overline{13,856,863}$, which had been recorded as 'share application money pending allotment' by the Company.

During the year, on July 22, 2014, 23,486 equity shares of ₹ 10 each have been issued to the former promoters of GK Publications Private Limited against the said share application money at a premium of ₹ 580 per share.

The terms/rights of such equity shares were same as those of existing class-I shares-equity shares [Refer note 3(b)].

6. Long-term borrowings

| | Non-curre | ent portion | Current maturities | | |
|--|----------------|----------------|--------------------|----------------|--|
| | March 31, 2015 | March 31, 2014 | March 31, 2015 | March 31, 2014 | |
| | Amount in₹ | Amount in₹ | Amount in₹ | Amount in₹ | |
| Term loans (secured) | | | | | |
| -From banks | | | | | |
| a) Vehicle loans (Refer footnote i) | 517,935 | 1,477,994 | 960,058 | 852,801 | |
| b) Other term loans (Refer footnote ii) | 44,439,184 | 17,400,482 | 51,738,842 | 47,718,368 | |
| | | | | | |
| The above amount includes | | | | | |
| Amount disclosed under the head "Other current | - | - | (52,698,900) | (48,571,169) | |
| liabilities" (Refer note 11) | | | | | |
| Net amount | 44,957,119 | 18,878,476 | - | | |
| | | | | | |

Footnotes

i. Vehicle loans from banks are secured against hypothecation of concerned vehicles.

The repayment terms of the vehicle loans are as follows:

For amount outstanding as at March 31, 2015

| Loan | Outstanding Amount | Rate of Interest | Equal monthly installment (EMI) | Date of Last EMI |
|--------|--------------------|------------------|------------------------------------|------------------|
| | Amount in₹ | | Amount in₹ | |
| Loan 1 | 429,473 | 11.99% | 33,030 | May 7, 2016 |
| Loan 2 | 402,871 | 12.27% | 24,618 | July 9, 2016 |
| Loan 3 | 645,649 | 11.53% | 32,700 | January 5, 2017 |
| | 1,477,993 | | | |



For amount outstanding as at March 31, 2014

| Loan | Outstanding Amount | Rate of Interest | Equal monthly installment (EMI) | Date of Last EMI |
|--------|--------------------|------------------|------------------------------------|------------------|
| | Amount in₹ | | Amount in₹ | |
| Loan 1 | 752,948 | 11.99% | 33,030 | May 7, 2016 |
| Loan 2 | 633,268 | 12.27% | 24,618 | July 9, 2016 |
| Loan 3 | 944,579 | 11.53% | 32,700 | January 5, 2017 |
| | 2,330,795 | | | |

ii. Secured term loans from bank

The Company had entered into a finance facility agreement with revised limit amounting \notin 484,200,000 (previous year \notin 366,900,000) with Kotak Mahindra Bank, under which various term loans and overdrafts have been availed at different times during the current and previous year. The term loans so availed comprises five loans \notin 83,558,732, \notin 12,000,000, \notin 35,000,000, \notin 50,000,000 and \notin 44,000,000. Year end balances of these loans are \notin Nil, \notin 3,126,045, \notin 14,274,445, \notin 34,777,536 \notin 44,000,000 (previous year \notin 26,726,611, \notin 7,273,186 \notin 31,119,053, \notin Niland \notin Nil) respectively.

Interest rate:

These loans carry interest at Bank's base rate + 4.25% per annum ranging from 14% to 14.25% (previous year 14.% to 14.25%).

Repayment schedule:

The loan of ₹ 83,558,732 is repayable in 28 equal monthly installments of ₹ 3,515,379 (inclusive of interest) for which November 15, 2014 was the last installment date.

The loan of ₹ 12,000,000 is repayable in 36 equal monthly installments of ₹ 410,132 (inclusive of interest) for which November 10, 2015 is the last installment date.

The loan of ₹ 35,000,000 is repayable in 24 equal monthly installments of ₹ 1,684,587 (inclusive of interest) for which December 25, 2015 is the last installment date.

The loan of ₹ 50,000,000 is repayable in 24 equal monthly installments of ₹ 2,406,554 (inclusive of interest) for which July 25, 2016 is the last installment date.

The loan of ₹ 44,000,000 is repayable in 48 equal monthly installments of ₹ 1,207,890 (inclusive of interest) for which March 01, 2019 is the last installment date.

Primary security

This loan is secured by way of first and exclusive charge on all present and future current and moveable assets including moveable fixed assets of the Company.

Lien over fixed deposits of ₹ 45,000,000.

Collateral security

The loan is further secured by equitable mortgage on following properties of the Company:

- Plot No. 15-A , Block II , Knowledge Park, Greater Noida
- Plot No. 9A, Sector 27-A, Faridabad
- Office space No. 1 and 2, Third Floor, FC Road, Shivaji Nagar, Pune
- Unit No. 207, Second Floor, District Centre, Laxmi Nagar, Delhi
- Office Space No. 201, Second Floor, Business Point, Andheri West, Mumbai.
- Lien over fixed deposits of ₹ 110,000,000



The loan was secured by personal guarantees of the promoter and directors (Satyanarayan R., Gautam Puri and Nikhil Mahajan) of the Company.

These loans are part of overall limit sanctioned by the bank to the Company, which comprise term loans above, overdraft facility upto ₹ 355,000,000 (Previous year ₹ 265,000,000) (disclosed in short term borrowings in the financial statements), cash management facility of ₹ 2,500,000 (Previous Year ₹ 2,500,000) and OD against credit card receivables of ₹ 15,000,000 (availed). Securities mentioned above are securities provided by the Company for such overall limit.

iii. Aggregate amount of loans guaranteed by directors of the Company ₹ 332,731,246 (previous year ₹ 305,779,029) [Includes amount of ₹ 51,738,842 (previous year ₹ 47,718,368) disclosed under other current liabilities as current maturities of long term borrowing (Refer note 11)] and short term borrowings amounting ₹ 236,553,220 (previous year ₹ 240,660,179) (Refer note 9).

7. Deferred tax liabilities

In accordance with Accounting Standard 22 on 'Accounting for Taxes on Income' the addition in Deferred Tax Liability of \mathfrak{F} 2,299,599 (net of schedule II adjustment of \mathfrak{F} 2,348,097) for the current year has been recognised as charge in the Statement of Profit and Loss. The tax effect of significant timing differences as at March 31, 2015 that reverse in one or more subsequent years gave rise to the following net Deferred Tax Liabilities as at March 31, 2015.

| | March 31, 2015 Amount in₹ | Charge/(benefit) Amount in₹ | March 31, 2014 Amount in₹ |
|--|------------------------------|--------------------------------|------------------------------|
| Deferred tax assets | | | |
| Unabsorbed depreciation and brought forward business losses | - | 5,473,346 | 5,473,346 |
| Provision for diminution in value of investment | 21,742 | (406) | 21,336 |
| Provision for gratuity | 3,179,598 | (904,541) | 2,275,057 |
| Provision for leave encashment | 3,410,385 | (1,130,870) | 2,279,515 |
| Provision for loans and advances | 13,974,092 | (326,088) | 13,648,004 |
| Provision for incentive | 3,771,030 | (2,670,857) | 1,100,174 |
| Provision for doubtful debts | 389,577 | (55,711) | 333,866 |
| Provision for obsolescence of inventory | 193,119 | (193,119) | - |
| | 24,939,543 | 191,754 | 25,131,298 |
| | | | |
| Deferred tax liabilities | | | |
| On account of depreciation | 42,797,286 | 4,455,942 | 38,341,344 |
| Total deferred tax liabilities | 42,797,286 | 4,455,942 | 38,341,344 |
| Net deferred tax liabilities | 17,857,743 | 4,647,696 | 13,210,046 |
| | | | |
| Deferred tax charge for the year | | 4,647,696 | |
| Less: Adjusted against opening reserves on account of depreciation according | | 2,348,097 | |
| to Schedule II (refer note 4) | | -121-1-21 | |
| | | | |
| Net Deferred tax charge for the year | | 2,299,599 | |
| | | | |

| 8. Provisions (Refer Note 36) | Long | -term | Short-term | | |
|----------------------------------|------------------------------|------------------------------|------------------------------|------------------------------|--|
| | March 31, 2015 Amount in₹ | March 31, 2014 Amount in₹ | March 31, 2015 Amount in₹ | March 31, 2014 Amount in₹ | |
| Provision for employees benefits | | | | | |
| Provision for gratuity | 9,259,254 | 6,510,281 | 162,679 | 150,473 | |
| Provision for leave encashment | 10,169,319 | 7,068,479 | 340,342 | 308,592 | |
| | 19,428,573 | 13,578,760 | 503,021 | 459,065 | |



CL Educate Limited

Notes to the Financial Statements for the year ended March 31, 2015

12. Tangible assets*#

| Particulars | | Gross bloc | k (at cost) | | | A | coumulated deprecia | ation | | Net block |
|----------------------------|-------------|------------|---------------------------|-------------|------------|------------------------------|----------------------------------|---------------------------|-------------|-------------------------|
| | | Additions | Disposals/ Adjustments | | | Depreciation for the year | Adjustment as per Schedule II | Disposals/ Adjustments | | As at March 31, 2015 |
| Leased assets | | | | | | | | | | |
| Land (Refer footnote ii) | 20,043,350 | - | | 20,043,350 | 2,158,973 | 222,481 | | | 2,381,454 | 17,661,896 |
| Owned assets | | | | | | | | | | |
| Building(Refer footnote i) | 303,750,926 | - | - | 303,750,926 | 20,489,417 | 4,799,061 | - | - | 25,288,478 | 278,462,448 |
| Plant & machinery | 7,993,775 | 1,564,982 | | 9,558,757 | 5,273,943 | 722,573 | - | - | 5,996,516 | 3,562,241 |
| Leasehold improvement | 19,549,865 | 5,356,414 | 1,250,171 | 23,656,108 | 14,458,528 | 3,846,302 | - | 1,250,171 | 17,054,659 | 6,601,449 |
| Furniture and fixtures | 5,362,197 | 1,769,083 | 1,749,302 | 5,381,978 | 3,322,939 | 1,020,421 | 54,368 | 1,710,407 | 2,687,321 | 2,694,657 |
| Vehicles | 12,616,453 | - | | 12,616,453 | 5,745,672 | 1,351,400 | 260,474 | - | 7,357,546 | 5,258,907 |
| Office equipment | 20,600,902 | 1,615,342 | 4,486,698 | 17,729,546 | 8,806,747 | 2,906,582 | 5,994,114 | 4,200,545 | 13,506,898 | 4,222,648 |
| Computers | 28,123,250 | 36,559,587 | 15,932,466 | 48,750,371 | 21,006,702 | 13,394,499 | 793,577 | 9,449,071 | 25,745,707 | 23,004,664 |
| Total | 418,040,718 | 46,865,408 | 23,418,637 | 441,487,489 | 81,262,921 | 28,263,319 | 7,102,533 | 16,610,194 | 100,018,579 | 341,468,910 |

*Tangible assets are subject to first pari passu charge to secure the Company's borrowings referred in notes as secured term loan from banks and bank overdrafts in the current and previous year. (See note 6).

#'Pursuant to the transitional provisions of Schedule II in respect of fixed assets where the remaining useful life is "Nil" as on April 1, 2014, their carrying amount aggregating ₹ 7,102,533 and deferred tax thereon has been adjusted against the opening reserves.

Footnote:

i. Building includes 5 shares of 🔻 50 each being the cost of shares in Tardeo Air conditioned Market Building Cooperative Society Limited, Mumbai.

ii. Land measuring 20,007 square metres has been acquired by the Company under a lease agreement with Greater Noida Industrial Development Authority for a lease period of 90 years commencing from July 20, 2004. The premium paid on the land and other expenses incidental to the acquisition are amortised over the period of the lease.

iii. Pursuant to the board resolution dated October 31, 2012, the Company had classified freehold land of 🔻 51,864,647 located at Faridabad, as fixed assets held for sale under other current assets. (Refer note 22). Further, fixed assets aggregating 🔻 800,000 are also classified as held for sale in current year.



Notes to the Financial Statements for the year ended March 31, 2015

12. Tangible assets*

| | Gross block (at cost) | | | Accumulated depreciation | | | | Net block | |
|----------------------------|------------------------|-----------|---------------------------|--------------------------|------------------------|------------------------------|---------------------------|------------------------|------------------------|
| Particulars | As at April 1, 2013 | Additions | Disposals/ Adjustments | As at March 31, 2014 | As at April 1, 2013 | Depreciation for the year | Disposals/ Adjustments | As at March 31,2014 | As at March 31,2014 |
| Leased assets | | | | | | | | | |
| Land (Refer footnote ii) | 20,043,350 | - | | 20,043,350 | 1,936,492 | 222,481 | | 2,158,973 | 17,884,377 |
| Owned assets | | | | | | | | | |
| Building(Refer footnote i) | 303,750,926 | - | | 303,750,926 | 15,538,276 | 4,951,141 | | 20,489,417 | 283,261,509 |
| Plant & machinery | 8,372,154 | - | 378,379 | 7,993,775 | 4,919,830 | 591,910 | 237,797 | 5,273,943 | 2,719,832 |
| Leasehold improvement | 20,039,322 | 3,530,666 | 4,020,123 | 19,549,865 | 14,596,918 | 3,879,097 | 4,017,487 | 14,458,528 | 5,091,337 |
| Furniture and fixtures | 5,574,109 | 144,203 | 356,115 | 5,362,197 | 3,265,556 | 367,183 | 309,800 | 3,322,939 | 2,039,258 |
| Vehicles | 12,616,453 | - | | 12,616,453 | 4,484,026 | 1,261,646 | | 5,745,672 | 6,870,781 |
| Office equipment | 20,429,671 | 905,476 | 734,245 | 20,600,902 | 7,227,784 | 2,031,689 | 452,726 | 8,806,747 | 11,794,155 |
| Computers | 28,443,783 | 1,189,373 | 1,509,906 | 28,123,250 | 18,010,551 | 4,316,556 | 1,320,405 | 21,006,702 | 7,116,548 |
| Total | 419,269,768 | 5,769,718 | 6,998,768 | 418,040,718 | 69,979,433 | 17,621,703 | 6,338,215 | 81,262,921 | 336,777,797 |

*Tangible assets are subject to first pari passu charge to secure the Company's borrowings referred in notes as secured term loan from banks and bank overdrafts in the current and previous year. (See note 6).

Footnote:

i. Building includes 5 shares of ₹ 50 each being the cost of shares in Tardeo Air conditioned Market Building Cooperative Society Limited, Mumbai.

ii. Land measuring 20,007 square metres has been acquired by the Company under a lease agreement with Greater Noida Industrial Development Authority for a lease period of 90 years commencing from July 20, 2004. The premium paid on the land and other expenses incidental to the acquisition are amortised over the period of the lease.

iii. Pursuant to the board resolution dated October 31, 2012, the Company had classified freehold land of 🤻 51,864,647 located at Faridabad, as fixed assets held for sale under other current assets. (Refer note 22)



13. Intangible assets*

| Particulars | | Gross bloc | k (at cost) | | | Accumulated | amortisation | | Netblock |
|---|------------------------|------------|---------------------------|-------------------------|------------------------|------------------------------|---------------------------|-------------------------|------------------------|
| | As at April 1, 2014 | Additions | Disposals/ Adjustments | As at March 31, 2015 | As at April 1, 2014 | Amortisation for the year | Disposals/ Adjustments | As at March 31, 2015 | Asat March 31, 2015 |
| Ownedassets | | | | | | | | | |
| Intellectual property rights and trademarks | 166,147,995 | - | | 166,147,995 | 67,557,786 | 13,661,648 | - | 81,219,434 | 84,928,56 |
| Softwares | 11,230,212 | 917,752 | - | 12,147,964 | 9,586,575 | 545,563 | - | 10,132,138 | 2,015,826 |
| Content development | 16,722,705 | 22,900,000 | - | 39,622,705 | 8,034,788 | 5,746,131 | - | 13,780,919 | 25,841,786 |
| | | | | | | | | | |
| Licensefees | 2,800,000 | - | - | 2,800,000 | 974,880 | 933,240 | - | 1,908,120 | 891,880 |
| CATonlinemodule | 1,830,150 | 5,810,920 | - | 7,641,070 | 1,830,150 | 1,691,927 | - | 3,522,077 | 4,118,993 |
| Total | 198,731,062 | 29,628,672 | - | 228,359,734 | 87,984,179 | 22,578,509 | - | 110,562,688 | 117,797,046 |

*Intangible assets are subject to first pari passu charge to secure the Company's borrowings referred in notes as secured term loan from banks and bank overdrafts in the current and previous year. (See note 6).



CL Educate Limited

Notes to the Financial Statements for the year ended March 31, 2015

13. Intangible assets*

| Particulars | | Gross blog | k (at cost) | | | Accumulated | amortisation | | Net block |
|---|------------------------|------------|---------------------------|-------------------------|------------------------|------------------------------|---------------------------|-------------------------|-------------------------|
| | As at April 1, 2013 | Additions | Disposals/ Adjustments | As at March 31, 2014 | As at April 1, 2013 | Amortisation for the year | Disposals/ Adjustments | As at March 31, 2014 | As at March 31, 2014 |
| Owned assets | | | | | | | | | |
| Intellectual property rights and trademarks | 166,147,995 | | | 166,147,995 | 51,920,781 | 15,637,005 | | 67,557,786 | 98,590,209 |
| Softwares | 10,367,762 | 940,750 | 78,300 | 11,230,212 | 8,990,500 | 655,325 | 59,250 | 9,586,575 | 1,643,637 |
| Content development | 12,600,000 | 4,122,705 | | 16,722,705 | 5,406,575 | 2,628,213 | | 8,034,788 | 8,687,917 |
| License fees | 600,000 | 2,200,000 | - | 2,800,000 | 41,640 | 933,240 | - | 974,880 | 1,825,120 |
| CAT online module | 1,830,150 | - | | 1,830,150 | 1,830,150 | - | | 1,830,150 | - |
| Total | 191,545,907 | 7,263,455 | 78,300 | 198,731,062 | 68,189,646 | 19,853,783 | 59,250 | 87,984,179 | 110,746,883 |

*Intangible assets are subject to first pari passu charge to secure the Company's borrowings referred in notes as secured term loan from banks and bank overdrafts in the current and previous year. (See note 6).



| 14. Capital work in progress | | |
|---|-----------------------------|------------------------------|
| Particulars | March 31, 2015 Amountin₹ | March 31, 2014 Amount in₹ |
| Opening balance Less: Capitalised during the year as: | | 93,235 |
| Leasehold improvements | - | 93,235 |
| Closing balance | | - |

| 15. Non-current investments | | |
|---|------------------------------|-----------------------------|
| | March 31, 2015 Amount in₹ | March 31, 2014 Amountin₹ |
| Investment property (Non-trade, valued at cost less accumulated depreciation) | | |
| Cost of building Less: Accumulated depreciation | 13,113,500 1,614,568 | 13,113,500 1,407,690 |
| Closing balance (A) Equity shares in subsidiary companies | 11,498,932 | 11,705,810 |
| (Trade, un-quoted, at cost) | | |
| 92,48,053 (Previous year 5,430,026) fully paid up equity shares of ₹ 10 each of Career Launcher Education Infrastructure and Services Limited | 1,296,768,376 | 223,990,983 |
| 10,000 (Previous year 10,000) fully paid up equity shares of $\mathfrak T$ 10 each of CL Media Private Limited | 100,000 | 100,000 |
| 1,000,000 (Previous year 1,000,000) fully paid up equity shares of ₹ 10 each of Kestone Integrated Marketing services Private Limited. | 69,100,000 | 69,100,000 |
| 190,000 (Previous year 190,000) fully paid up equity shares of ₹ 10 each of G.K. Publications Private Limited (Refer footnote i) | 143,388,978 | 143,388,978 |
| 6,576 (Previous year 6,576) fully paid up equity shares of ₹ 10 each of CL Higher Education Services Private Limited | 65,760 | 65,760 |
| Less : Provision for dimunition in value of investment in CL Higher Education Services Private Limited | (65,760) | (65,760) |
| Closing balance (B) | 1,509,357,354 | 436,579,961 |
| Equity shares in other companies (Non-trade, un-quoted, at cost) | | |
| 909 (Previous year 909) fully paid up equity shares of ₹ 10 each of Threesixtyone Degree Minds Consulting Private Limited | 5,000,000 | 5,000,000 |
| Closing balance (C) | 5,000,000 | 5,000,000 |
| Closing balance (A+B+C) | 1,525,856,286 | 453,285,771 |



The aggregate book value of unquoted non current investment are as follows:

Aggregate book value of unquoted non current investment (excluding provision for impairment)

March 31, 2015 Amount in₹ 1,514,423,114

March 31, 2014 Amountin₹ 441,645,721

The Company has given undertaking to HDFC Limited against the loan of 280,000,000 taken by Career Launcher Infrastructure Private Limited (CLIP), a subsidiary company of its subsidiary named Career Launcher Education Infrastruture and Servies Limited (CLEIS), that it will continue to hold atleast 51% of equity shares of CLEIS throughout the tenure of said loan.

There are no other significant restrictions on the right of ownership, realisability of investments or the remittance of income and proceeds of disposal.

Footnotes:

For the year ended March 31, 2015

During the year, the Company has issued 12,917 and 10,569 number of shares to Rakesh Mittal and Poonam Mittal respectively on September 5, 2014 and adjusted against the share application money received in the previous year amounting $\stackrel{\textbf{T}}{=}$ 13,856,863.(Refer note 5)

For the year ended March 31, 2014

The Company has acquired third and last tranche of shares in GKP by payment of cash consideration as stipulated above. Balance consideration amounting ₹ 13,856,863 to be settled by issue of equity shares. The Board in its meeting held on July 22, 2014 proposed to issue 23,486 equity shares at the price of ₹ 590 per share subject to approval by shareholders in ensuing annual general meeting. Pending issue of such shares as at Balance Sheet date, the Company had recorded consideration so payable as share application money pending allotment. (Refer note 5)



| 16. Long-term loans and advances | | |
|---|------------------------------|--------------------------------------|
| | March 31, 2015 Amount in₹ | March 31, 2014 Amount in₹ |
| Unsecured, considered good, unless otherwise stated | | |
| Capital advances | 1,095,163 | 1,291,359 |
| Security deposits | 11,575,140 | 8,098,254 |
| Subtotal A | 12,670,303 | 9,389,61 |
| Service tax paid under protest | 21,302,000 | 21,302,000 |
| Loans and advances to employees | 76,000 | 2,071,834 |
| Advance income-tax [(net of provision for tax of ₹ 147,852,800)(P.Y.₹ 125,719,800)] | 31,200,183 | 46,358,953 |
| MAT Credit Entitlement | 5,120,615 | 5,519,000 |
| Others (Refer note 46) | 24,859 | 24,859 |
| Subtotal B | 57,723,657 | 75,276,646 |
| Total (A+B) | 70,393,960 | 84,666,259 |
| 17. Other non-current assets | | |
| | March 31, 2015 Amountin₹ | March 31, 2014 Amount in ₹ |
| Unsecured, considered good | | |
| Interest accrued on non current deposits | - | 88,44 |
| Non-current bank balances (Refer note 20) | 112,341,980 | 132,341,980 |
| | 112,341,980 | 132,430,427 |
| | | |

| 18. Inventories (Valued at cost or net realisable value, whichever is lower) | | |
|--|-----------------------------|------------------------------|
| | March 31, 2015 Amountin₹ | March 31, 2014 Amount in₹ |
| Traded goods | | |
| - Text books | 45,330,322 | 33,647,181 |
| Less: Provision for obsolescence of inventory | 584,094 | - |
| | 44,746,228 | 33,647,181 |

| 19. Trade receivables | | |
|--|-----------------------------|------------------------------|
| | March 31, 2015 Amountin₹ | March 31, 2014 Amount in₹ |
| Unsecured, considered good unless stated otherwise | | |
| Outstanding for a period exceeding six months from the date they are due for payment | | |
| (Refer footnote i) | | |
| - Considered good | 234,728,090 | 65,968,856 |
| - Considered doubtful | 1,178,286 | 1,029,022 |
| | 235,906,376 | 66,997,878 |
| Less: Provision for doubtful trade receivables | 1,178,286 | 1,029,022 |
| | 234,728,090 | 65,968,856 |
| Others | 300,499,883 | 292,943,632 |
| | 535,227,973 | 358,912,488 |

Footnote:

The above includes ₹ 13,172,289 (Previous year ₹ 12,602,599) recoverable from Monica Oli (Authorised to run Comprehensive Education and IT Training Institute). (Refer note 48)



| 20. Cash and bank balances | | | | |
|--|------------------------------|------------------------------|------------------------------|-----------------------------|
| | Non-curre | nt | Cu | rent |
| | March 31, 2015 Amount in₹ | March 31, 2014 Amount in₹ | March 31, 2015 Amount in₹ | March 31, 2014 Amountin₹ |
| Cash and cash equivalents Balances with banks: | | | | |
| – on current accounts Cheques/ drafts on hand | - | - | 54,355,176 4,486,231 | 28,080,092 2,898,968 |
| Cash on hand | - | - | 3,955,709 | 3,953,560 |
| Other bank balances - in unpaid dividend account | - | | 62,797,116 17,075 | 34,932,620 19,822 |
| Deposits with original maturity for more than 3 months but less than 12 months from the reporting date | - | - | 2,592,505 | 5,999,700 |
| Margin money deposits and under lien deposits (Refer footnote i) | 112,341,980 | 132,341,980 | 47,998,224 | 3,710,692 |
| Amount disclosed under other non-current assets (Refer note 17) | 112,341,980 (112,341,980) | 132,341,980 (132,341,980) | 113,404,920 - | 44,662,834 - |
| | - | - | 113,404,920 | 44,662,834 |

Footnote: i

Current deposits include:

- Deposits of ₹ 1,837,750 (Previous year ₹ 1,694,629) for issue of guarantees in favor of Northern Eastern Council Secretariat, Shilong,
- Deposits of ₹ 750,600 (Previous year ₹ 1,447,000) in favour of for the purpose of paper purchase,

• Deposits of ₹ 339,605 (Previous year ₹ 504,063) for issue of guarantees in favor of The Directorate of Employment Training, Gandhi Nagar-TDD,

- Deposits of ₹ 70,269 (Previous year ₹ 65,000) submitted in bank against consumer court case appeal
- Deposits of ₹ 45,000,000 (Previous year ₹ Nil) submitted in bank against overdraft facility

"Non current deposits include:

- Deposits of ₹ 99,518 (Previous year ₹ 99,518) for issue of guarantees in favor of value added tax authorities,
- Deposits of ₹ 2,003,429 (Previous year ₹ 2,003,429) for issue of guarantees in favor of Development Support Agency of Gujarat-TDD Project,
- Deposits of ₹ 239,033 (Previous year ₹ 239,033) for issue of guarantees in favor of The Directorate of Employment Training, Gandhi Nagar-TDD,
- Deposits aggregating to ₹ 110,000,000 (Previous year ₹ 130,000,000) pledged with banks for overall loan facility (Refer footnote ii of note 6).



| 21. Short term loans and advances | | |
|--|------------------------------|-----------------------------|
| | March 31, 2015 | March 31, 2014 |
| | Amountin₹ | Amountin₹ |
| Unsecured, considered good, unless otherwise stated | | |
| - Considered good | 15,980,156 | 13,078,700 |
| - Considered doubtful | 636,266 | 436,266 |
| | 16,616,422 | 13,514,966 |
| Less: provision for doubtful balance | 636,266 | 436,266 |
| Subtotal (A) | 15,980,156 | 13,078,700 |
| | | |
| Loans and advance to related parties (Refer note 46) | | |
| - Considered good | 128,965,794 | 79,996,380 |
| - Considered doubtful | 1,404,371 | 1,404,371 |
| | 130,370,165 | 81,400,751 |
| Less: Provision for doubtful advances | 1,404,371 | 1,404,371 |
| Subtotal (B) | 128,965,794 | 79,996,380 |
| | | |
| Loans and advance to Others | | |
| - Considered good | | |
| Other receivables from related parties (Refer note 46) | | |
| - on account of transfer of fixed assets | 1,393,621 | 1,618,979 |
| - Considered good | 2,000,217 | 585,860 |
| Subtotal (C) | 3,393,838 | 2,204,839 |
| Other loans and advances | | |
| Loans and advances to employees | 3,818,377 | 317,093 |
| Balance with government authorities | | |
| - Service tax credit receivable available for adjustment | 1,317,111 | 413,434 |
| Other advances recoverable in cash or in kind | | |
| - Prepaid expenses | 94,532,329 | 105,861,084 |
| - Loan and advances to franchisees | 70,000 | 70,000 |
| - Advance to suppliers | 2,967,201 | 116,456 |
| - Receivable from others (good) | 31,964,386 | 2,849,485 |
| - Receivable from others (doubtful) | 40,224,409 | 40,224,409 |
| | 174,893,813 | 149,851,961 |
| - Less: Provision for doubtful loans and advances | 40,224,409 | 40,224,409 |
| Subtotal (D) | 134,669,404 | 109,627,552 |
| Total (A+B+C+D) | 283,009,192 | 204,907,471 |
| 22. Other current assets | | |
| | March 31, 2015 Amount in₹ | March 31, 2014 Amountin₹ |

| | Amountin₹ | Amountin₹ |
|--|------------|------------|
| Interest accrued but not due on fixed deposits | 2,094,465 | 1,469,343 |
| Other receivable from related party (Refer footnote i and note 46) | 22,841,122 | |
| Total (A) | 24,935,587 | 1,469,343 |
| Fixed asset held for sale (Refer footnote (iii) of note 12)* | 52,664,647 | 51,864,647 |
| Total (B) | 52,664,647 | 51,864,647 |
| Total (A+B) | 77,600,234 | 53,333,990 |
| | | |

Footnote:

i. During the year, CLEIS a subsidiary company has recorded an expense towards ESOP in accordance with guidance note issued by ICAI in respect of shares of the Company to be issued to a director of CLEIS. All amounts related to issue of such shares on exercise of ESOP shall be reimbursed by CLEIS to the Company. Accordingly, no expense has been recorded by the Company and ESOP reserves has been created with a corressponding receivables from CLEIS.

*Tangible assets are subject to first *pari passu* charge to secure the Company's borrowings referred in notes as secured term loan from banks and bank overdrafts in the current and previous year. (See note 6).



23. Revenue from operations

| | March 31, 2015 Amountin₹ | March 31, 2014 Amountin₹ |
|--|-----------------------------|---|
| Revenue from operations Sale of products (traded) | | |
| - Sale of text book | 251,834,823 | 186,524,306 |
| Sale of services | | ,,,,,,,,,,,,,,,,,,,,,,,,,,,,,,,,,,,,,,, |
| - Education and training programmes | 896,628,843 | 812,617,942 |
| - Vocational training services | 207,746,113 | 97,994,122 |
| | 1,356,209,779 | 1,097,136,370 |
| Other operating revenue | | |
| Start up fees from franchisees | 27,458,743 | 17,313,898 |
| Campusplacement income | 7,218,054 | 3,666,000 |
| Grantincome | 105,380,219 | 64,878,538 |
| Scrap sale | 102,820 | 110,912 |
| Revenue from operations | 1,496,369,615 | 1,183,105,719 |

Footnotes

i. Includes income from related party (refer Note 46)

| 24. Other Income | | |
|--|-----------------------------|-----------------------------|
| | March 31, 2015 Amountin₹ | March 31, 2014 Amountin₹ |
| Interest income on | | |
| -Fixed deposits | 14,756,216 | 16,480,065 |
| - loans and advances (refer footnote i) | 4,352,043 | 1,784,446 |
| Advertising income (refer footnote i) | 12,322,445 | 10,989,830 |
| Net gain on foreign currency transactions and translations | 102,577 | 1,619,365 |
| Liabilities no longer required written back | 14,513,247 | 16,639,410 |
| Infrastructure fees (refer footnote i) | 2,280,000 | 1,380,000 |
| Rent income from investment property net of expenses (refer footnote ii) | 1,318,710 | 80,000 |
| Bad debts recovered | 950,587 | 807,504 |
| Notice period recovery | 2,367,135 | 1,978,958 |
| Miscellaneous income | 256,725 | 1,278,107 |
| | 53,219,685 | 53,037,684 |
| Footnotes | | |
| i. Includes income from related parties (refer note 46). | | |
| ii. Rent income (net of expense) | | |
| Rent income on building classified as Investment property | 1,525,588 | 293,750 |
| Less: Depreciation on building classified as investment property | 206,878 | 213,750 |
| | 1,318,710 | 80,000 |



| 25. Purchase of traded goods March 31, 2015 Amountin₹ March 31, 2015 Amountin₹ March 31, 2015 Amountin₹ Amountin₹ Text books 116,733,566 102,850; 702,746 2,019; 28,283,909 12,543,4 Others 28,283,909 12,543,4 145,720,221 117,413; 26. (Increase) in inventories of traded goods March 31, 2015 Amountin₹ March 31, 2015 Amountin₹ March 31, 2015 Amountin₹ Opening stock Closing stock (Increase) in inventory of traded goods A 33,647,181 45,330,320 24,284,4 33,647, 27. Cost of services March 31, 2015 Amountin₹ March 31, 2015 Amountin₹ March 31, 2015 Amountin₹ Franchisee expenses Faculty expenses 937,810,512 327,596, 45,629,297 327,596, 40,683, 35,700,242 2327,596, 40,683, 35,700,242 2327,596, 40,683, 45,629,297 Franchisee expenses Faculty expenses 397,810,512 327,596, 40,683, 45,629,297 327,596, 40,683, 45,629,297 34,683, 45,629,297 Franchisee expenses Faculty expenses 397,810,512 327,596, 40,683, 45,629,297 34,083, 45,700,242 232,596, 40,683, 45,629,297 40,683, 45,529,297 |
|--|
| Amountin Amountin Amountin Text books 116,733,566 102,850, 702,746 2,019, 2,8283,909 12,543,4 Others 28,283,909 12,543,4 117,413,7 145,720,221 117,413,7 26. (Increase) in inventories of traded goods March 31, 2015 March 31, 2015 March 31, 2015 Amountin Opening stock A 33,647,181 24,284,4 Closing stock B 45,330,320 33,647,181 24,284,4 (1,683,139) (9,362,2) 35,647, (1,683,139) (9,362,2) 35,647, March 31, 2015 March 31, 2015 March 31, 2015 Amountin Amountin 37,596,59,297 35,700,246 237,596,85,629,297 84,083,85,629,297 |
| Text books 116,733,566 102,850, 702,746 2,019, 702,746 7,019, 702 |
| Paper 702,746 2,019, Others 28,283,909 12,543,4 26. (Increase) in inventories of traded goods 145,720,221 117,413,5 26. (Increase) in inventories of traded goods March 31, 2015 March 31, 2014 Openingstock A 33,647,181 24,284,9 Closing stock B 45,330,320 33,647, (Increase) in inventory of traded goods (A-B) (11,683,139) (9,362,20) 27. Cost of services 27. Cost of services March 31, 2015 March 31, 2015 Franchisee expenses 397,810,512 327,596, 85,629,297 84,083, Fourth thire expenses (Refer footnote i) 35,700,246 25,267, 35,700,246 25,267, |
| Others 28,283,909 12,543,4 145,720,221 117,413,7 26. (Increase) in inventories of traded goods March 31, 2015 March 31, 2015 March 31, 2015 Opening stock A 33,647,181 24,284,4 24,284,4 33,647,181 24,284,4 33,647,181 24,284,4 33,647,181 24,284,4 33,647,181 24,284,4 33,647,181 24,284,4 33,647,181 24,284,4 33,647,181 24,284,4 33,647,41 24,284,4 33,647,181 24,284,4 33,647,41 24,284,4 33,647,41 24,284,4 33,647,41 24,284,4 33,647,41 24,284,4 33,647,41 24,284,4 33,647,41 24,284,4 33,647,41 24,284,4 33,647,41 24,284,41 33,647,41 24,284,41 33,647,41 24,284,41 33,647,41 24,284,41 33,647,41 24,284,41 33,647,41 24,284,41 34,284,41 34,284,41 34,284,41 34,284,41 34,284,41 34,284,41 34,284,41 34,284,41 34,284,41 34,284,41 34,284,41 34,284,41 34,284,41 34,284,41 |
| 145,720,221117,413,726. (Increase) in inventories of traded goodsMarch 31, 2015 Amountin₹March 31, 2015 Amountin₹March 31, 2015 Amountin₹Opening stock Closing stock (Increase) in inventory of traded goodsA33,647,181 45,330,320 (1,683,139)24,284,4 (9,362,22)Opening stock Closing stock (Increase) in inventory of traded goodsA33,647,181 (1,683,139)24,284,4 (9,362,22)Opening stock Closing stock (Increase) in inventory of traded goodsMarch 31, 2015 (A-B)March 31, 2015 (1,683,139)March 31, 2016 (9,362,22)Pranchisee expenses Faculty expenses Equipment hire expenses (Refer footnote i)March 31, 2015 (A,083,4083,4083,4083,4083,4083,4083,4083, |
| March 31, 2015 Amountin₹March 31, 2015 Amountin₹March 31, 2014 Amountin₹Opening stock Closing stock (lncrease) in inventory of traded goodsA33,647,181 45,330,320 (A-B)24,284,4 45,330,320 (11,683,139)27. Cost of servicesB45,330,320 (11,683,139)33,647,181 (11,683,139)27. Cost of servicesMarch 31, 2015 Amountin₹March 31, 2015 Amountin₹Franchisee expenses Faculty expenses Equipment hire expenses (Refer footnote i)March 31, 2015 35,700,246March 31, 2014 27,267, |
| March 31, 2015 Amountin₹March 31, 2015 Amountin₹March 31, 2014 Amountin₹Opening stock Closing stock (lncrease) in inventory of traded goodsA33,647,181 45,330,320 (A-B)24,284,4 45,330,320 (11,683,139)27. Cost of servicesB45,330,320 (11,683,139)33,647,181 (11,683,139)27. Cost of servicesMarch 31, 2015 Amountin₹March 31, 2015 |
| Amountin₹Amountin₹Amountin₹OpeningstockA33,647,18124,284,4Closing stockB45,330,32033,647,4(Increase) in inventory of traded goods(A-B)(11,683,139)(9,362,227. Cost of servicesMarch 31, 2015March 31, 2015Amountin₹Franchisee expenses397,810,512327,596,Franchisee expenses397,810,512327,596,Faculty expenses85,629,29784,083,84,083,Equipment hire expenses (Refer footnote i)35,700,24625,267, |
| Openingstock Closing stock (lncrease) in inventory of traded goodsA B (A-B)33,647,181 (45,330,320 (11,683,139)24,284,4 (33,647, (11,683,139)27. Cost of servicesMarch 31, 2015 AmountinMarch 31, 2015 AmountinMarch 31, 2015 (11,683,139)Franchisee expenses Faculty expenses Equipment hire expenses (Refer footnote i)397,810,512 (35,700,246327,596, (35,700,246 |
| Closing stock (Increase) in inventory of traded goods B 45,330,320 33,647, (11,683,139) 27. Cost of services March 31, 2015 Amountin₹ March 31, 2015 Amountin₹ March 31, 2015 Amountin₹ Franchisee expenses 397,810,512 327,596, 85,629,297 34,083,, 84,083,, 25,700,246 Equipment hire expenses (Refer footnote i) 35,700,246 25,267, |
| Closing stock (Increase) in inventory of traded goods B 45,330,320 33,647, (11,683,139) 27. Cost of services March 31, 2015 Amountin₹ March 31, 2015 Amountin₹ March 31, 2015 Amountin₹ Franchisee expenses 397,810,512 327,596, 85,629,297 34,083,, 84,083,, 25,700,246 Equipment hire expenses (Refer footnote i) 35,700,246 25,267, |
| (Increase) in inventory of traded goods(A-B)(11,683,139)(9,362,227. Cost of servicesMarch 31, 2015 Amountin₹March 31, 2015 Amountin₹Franchisee expenses397,810,512327,596,Faculty expenses85,629,29784,083,,Equipment hire expenses (Refer footnote i)35,700,24625,267, |
| 27. Cost of servicesMarch 31, 2015 Amountin₹March 31, 2016 Amountin₹Franchisee expenses397,810,512327,596, 327,596, Faculty expensesFraulty expenses85,629,29784,083,- 25,267,Equipment hire expenses (Refer footnote i)35,700,24625,267, |
| March 31, 2015 AmountinMarch 31, 2015 AmountinFranchisee expenses397,810,512327,596,Faculty expenses85,629,29784,083,Equipment hire expenses (Refer footnote i)35,700,24625,267, |
| March 31, 2015 AmountinMarch 31, 2015 AmountinFranchisee expenses397,810,512327,596,Faculty expenses85,629,29784,083,Equipment hire expenses (Refer footnote i)35,700,24625,267, |
| Amountin₹Amountin₹Franchisee expenses397,810,512327,596,Faculty expenses85,629,29784,083,.Equipment hire expenses (Refer footnote i)35,700,24625,267, |
| Franchisee expenses 397,810,512 327,596, Faculty expenses 85,629,297 84,083,. Equipment hire expenses (Refer footnote i) 35,700,246 25,267, |
| Faculty expenses85,629,29784,083,Equipment hire expenses (Refer footnote i)35,700,24625,267, |
| Equipment hire expenses (Refer footnote i)35,700,24625,267, |
| |
| |
| Mobilizationexpenses 11,688,592 13,708, |
| Project monitoring charges - 837, |
| Placement support expenses 15,468,500 11,408, |
| Other test prep related consumables 1,962,651 2,271,8 |
| 587,381,022 477,069, |
| Footnotes |
| i. Includes expense from related party (refer Note 46). |
| |
| 28. Employee benefits expense |
| March 31, 2015 March 31, 2014 |
| Amountin₹ Amountin₹ Amountin₹ |
| Salary, wages, bonus and other benefits 217,053,182 203,229, |
| Contribution to provident and other funds (Refer note 36)6,232,2293,821,1 |
| Gratuity expense (Refer note 36) 3,659,715 2,909, |
| Leave encashment expense (Refer note 36)4,580,7033,181, |
| Expense on employee stock option (ESOP) scheme (Refer note 37)7,016,855853,9 |
| Staff welfare expenses7,213,5036,587, |
| 245,756,187 220,582, |
| 29. Finance costs |
| 29. Finance costs March 31, 2015 March 31, 2015 |
| Amountin₹ Amountin₹ |
| Interest expense on borrowings |
| |
| |
| -Overdratt 22.021.767 20.184 / |
| -Overdraft 32,921,767 30,184,4 |
| -Term loan 10,295,692 11,938,8 |
| -Term loan 10,295,692 11,938,4 Other borrowing costs |
| -Term loan10,295,69211,938,4Other borrowing costs Loan processing charges2,446,6391,541,9 |
| -Term loan10,295,69211,938,4Other borrowing costs Loan processing charges2,446,6391,541,9- Bank guarantee charges-110,9 |
| -Term loan10,295,69211,938,4Other borrowing costs Loan processing charges2,446,6391,541,4- Bank guarantee chargesInterest on delayed payment of1,200,000- |
| -Term loan10,295,69211,938,4Other borrowing costs Loan processing charges2,446,6391,541,9- Bank guarantee charges-110,9 |



| 30. Depreciation and amortisation expenses | March 31, 2015 | March 31, 2014 |
|---|-----------------------------|-----------------------------|
| | Amountin₹ | Amountin₹ |
| Depreciation of tangible assets (Refer note 12) | 28,263,319 | 17,621,703 |
| Amortisation of intangible assets (Refer note 13) | 22,578,509 | 19,853,783 |
| | 50,841,828 | 37,475,486 |
| 31. Other expenses | | |
| | March 31, 2015 Amountin₹ | March 31, 2014 Amountin₹ |
| Rent expenses (Refer note 40) | 70,572,676 | 58,775,267 |
| Office expenses | 25,788,869 | 30,107,739 |
| Travelling and conveyance expenses | 23,881,297 | 22,438,168 |
| Communication expenses | 16,933,777 | 16,594,488 |
| Water and electricity expenses | 11,973,684 | 11,670,790 |
| Legal and professional expenses (Refer note 38) | 11,399,464 | 10,746,254 |
| Repairs and maintenance expenses | | |
| -Building | 11,685,492 | 8,955,719 |
| -Others | 5,420,413 | 3,906,874 |
| Marketingresearch | 11,911,125 | 12,237,225 |
| Advertisement, publicity and sales promotion | 74,447,985 | 55,797,859 |
| Material development and printing expenses | 24,156,907 | 3,627,030 |
| Freight and cartage expenses | 4,012,727 | 3,333,010 |
| Printing and stationery expenses | 2,995,048 | 2,884,612 |
| Rates and taxes expenses | 3,125,955 | 18,865 |
| Provision for obsolescence of inventory | 584,094 | - |
| Newspaper, books and periodicals expenses | 889,245 | 755,416 |
| Insurance expenses | 1,295,190 | 1,322,287 |
| Recruitment, training and development expenses | 1,771,466 | 2,857,661 |
| Donations | 10,055 | 119,810 |
| Business service fee expenses | 2,400,000 | 2,400,000 |
| Bank charges (other than finance cost) | 4,571,184 | 2,984,365 |
| Business promotion expenses | 9,155,003 | 7,144,908 |
| Sales Incentive | 3,893,130 | 1,872,088 |
| Commission to non executive directors | 498,258 | 122,642 |
| Bad debts written off | 60,006,567 | 38,996,311 |
| Doubtful advances written-off | 1,238,946 | 505,688 |
| Miscellaneous balances written-off | 1,271,188 | 1,622,780 |
| Provision for doubtful advance | 200,000 | 340,333 |
| Provision for doubtful debts | 1,178,286 | - |
| Loss on Sales of Assets | 4,883,393 | - |
| Fixed assets written off | 325,048 | 679,602 |
| Miscellaneous expenses | 2,941,906 | 2,802,448 |
| | 395,418,378 | 305,620,239 |



32. Prior period expenses (net) March 31, 2015 March 31, 2014 Amountin₹ Amountin₹ **Prior period income** - Legal and professional expenses 500,000 - Other 52,596 552,596 Α **Prior period expenses** - Legal and professional expenses 844,000 - Miscellaneous expenses 187,500 1,031,500 В (A-B) 478,904 Prior period expenses (net) (A-B)

33. Basic and diluted earnings per equity share

The calculation of earnings per Share (EPS) has been made in accordance with Accounting Standard (AS)-20. A statement on calculation of Basic and Diluted EPS is as under.

| | Reference | Units | March 31, 2015 | March 31, 2014 |
|--|-----------|---------|----------------|----------------|
| Profit after tax | А | ₹ | 65,756,319 | 17,493,386 |
| Add: Exceptional expenses | | | - | 15,488,025 |
| Profit after tax but before exceptional expenses | В | | 65,756,319 | 32,981,411 |
| Weighted average numbers of equity shares | C | Numbers | 10,708,949 | 9,417,810 |
| Add: Dilutive potential equity shares (Refer footnote i) | D | Numbers | 161,790 | 304,946 |
| Number of equity shares for dilutive EPS | E=C+D | Numbers | 10,870,739 | 9,722,756 |
| Basic earnings per share before exceptional expenses | B/C | ₹ | 6.14 | 3.50 |
| Diluted earnings per share before exceptional expenses | B/E | ₹ | 6.05 | 3.39 |
| Basic earnings per share after exceptional expenses | A/C | ₹ | 6.14 | 1.86 |
| Diluted earnings per share after exceptional expenses | A/E | ₹ | 6.05 | 1.80 |

Footnotes:

i. Following are the potential equity shares considered to be dilutive in nature, hence these have been adjusted to arrive at the dilutive earnings per share:

| | March 31, 2015 | March 31, 2014 |
|---|----------------|----------------|
| Weighted average number of shares | In numbers | In numbers |
| Shares to be issued to Rakesh Mittal and Poonam Mittal (Refer footnote a) | - | 23,486 |
| Employee stock option outstanding (Refer footnote b) | 88,301 | 46,166 |
| Class-II shares-CCPS (Refer footnote c) | 60,415 | 193,433 |
| Class-III shares-OCPS (Refer footnote c) | 13,074 | 41,861 |
| | 161,790 | 304,946 |

For the year ended March 31, 2015

a. During the year, the Company has issued equity shares of CL Educate Limited to the promoters of G. K. Publication Private Limited for purchase of third and last tranche of equity share of G. K. Publication Private Limited (Refer note 5). Therefore, such shares are no more dilutive in nature and are added to the number of equity shares outstanding in the computation of basic earnings per share.

b. The Company has ESOP outstanding as on balance sheet date, shares which are outstanding and will be issued at, for a lesser consideration than its fair value. Such equity shares generate lesser proceeds and have no effect on the net profit attributable to equity shares outstanding. Therefore, value of such differential (fair value per share less exercising price per share) in respect of ESOP outstanding are considered dilutive and equalised number of ESOP outstanding derived by dividing such differential value with fair value per share is added to the number of equity shares outstanding in the computation of diluted earnings per share.



c. During the year, the Company has issued equity shares of CL Educate Limited to GPE (India) Limited and Gaja Trustee Company Private Limited for Class- III shares-OCPS as per terms mentioned in footnote D of note 3. Therefore, such shares have been treated as dilutive till the date of conversion.

For the year ended March 31, 2014

a. The Company has committed to issue equity shares of CL Educate Limited to the promoters of G. K. Publication Private Limited for purchase of third and last tranche of equity share of G. K. Publication Private Limited (Refer footnote i of note 15). As the numbers of shares and share price for such issue is determined as of the reporting date, the impact of the same as potential equity share for calculation of diluted earnings per share has been taken.

b. The Company has ESOP outstanding as on balance sheet date, shares which are outstanding and will be issued at, for a lesser consideration than its fair value. Such equity shares generate lesser proceeds and have no effect on the net profit attributable to equity shares outstanding. Therefore, value of such differential (fair value per share less exercising price per share) in respect of ESOP outstanding are considered dilutive and equalised number of ESOP outstanding derived by dividing such differential value with fair value per share is added to the number of equity shares outstanding in the computation of diluted earnings per share.

c. The Company has committed to issue equity shares of CL Educate Limited to GPE (India) Limited on conversion of Class- II shares-CCPS and Gaja Trustee Company Private Limited for Class- III shares-OCPS as per terms mentioned in footnote D of note 3. The conversion price 1 and 2 as mentioned in footnote D of note 3 of the financial statements has elapsed. Shareholders have right to seek the conversion of these shares at a price per equity shares of $\mathbf{\xi}$ 425 each as stipulated in conversion price 3. Hence, number of shares is determined as of the reporting date, therefore, such shares are considered as dilutive and are added to the number of equity shares outstanding in the computation of diluted earnings per share.



| 34. Contingent liabilities (to the extent not pro Particulars | wided for) | | | |
|---|--------------------------------|--|--|--|
| | | March 31, 2015 Amount in₹ | March 31, 2014 Amount in₹ | |
| Claims against the Company not acknowledged Corporate guarantees [Refer footnote (ii)] | as debt [Refer footnote (i)] | 319,293,266 355,000,000 674,293,266 | 319,293,266 380,000,000 699,293,266 | |
| Footnote i: Details of claims against the Company not acknowledged as debt | | | | |
| Particlulars | Year Pertaining | March 31, 2015 Amount in₹ | March 31, 2014 Amount in₹ | |
| Service Tax (a) | July 2003 to September 2008 | 142,013,412 | 142,013,412 | |
| Service Tax (a) | October 2008 to March 2009 | 7,372,308 | 7,372,308 | |
| Service Tax (a) | April 2009 to September 2009 | 10,664,476 | 10,664,476 | |
| Service Tax (a) | October 2009 to September 2010 | 71,756,945 | 71,756,945 | |
| Service Tax (b) | October 2010 to September 2011 | 16,635,768 | 16,635,768 | |
| Service Tax (b) | October 2011 to June 2012 | 12,553,238 | 12,553,238 | |
| Cenvat credit reversal (c) | September 2004 to March 2007 | 4,648,826 | 4,648,826 | |
| Cenvat credit reversal (c) | October 2007 to March 2008 | 1,569,481 | 1,569,481 | |
| Cenvat credit reversal (d) | April 2008 to March 2012 | 40,097,178 | 40,097,178 | |
| Other cases (e) | Various years | 11,981,634 | 11,981,634 | |
| | Total | 319,293,266 | 319,293,266 | |

Amount above includes:

a. Demand for service tax aggregating \notin 160,784,835 (previous year \notin 160,784,835) for the period July 1, 2003 to September 30, 2010 is disputed by the Company. Penalty of \notin 71,022,306 (previous year \notin 71,022,306 has also been imposed under Section 78 of the Finance Act, 1994. The Company has preferred an appeal with CESTAT against these orders of the Commissioner of Service tax. The Company has paid \notin 21,302,000 (previous year \notin 21,302,000) against the said demand under protest.

b. Demand for service tax aggregating ₹ 29,189,006 (previous year ₹ 29,189,006) for the period October 2010 to June 2012 is disputed by the Company against which the Company has filed an appeal before Commissioner (Appeals) of Service tax.

c. Demand for service tax aggregating \mathfrak{F} 3,118,307 (previous year \mathfrak{F} 3,118,307) for the period 2004-05 to 2007-08 due to incorrect availment of service tax cenvat credit is disputed by the Company . Penalty, aggregating \mathfrak{F} 3,100,000 (previous year \mathfrak{F} 3,100,000) has also been levied under Section 15 read with Rule 15 of Cenvat Credit Rules, 2004. During the year, the Company has received an order passed by Commissioner (Appeals) of Service tax. The Company has preferred an appeal with CESTAT against the order of the Commissioner (Appeals) of Service tax.

d. The Company had received a demand for service tax in earlier years aggregating \mathfrak{F} 40,097,178 (previous year \mathfrak{F} 40,097,178) for the period 2008-09 to 2011-12 due to incorrect availment of service tax cenvat credit. The Company has disputed the demand and has filed a reply with Commissioner (Appeals) of Service tax and preferred an appeal before CESTAT against the order of Commissioner (Appeals) of Service tax.

e. Other cases

The Company had been allotted a land located at Faridabad (Haryana) in an auction by Hon'ble High Court of Jharkhand. When the Company applied for transfer of ownership in the records of Haryana Urban Development Authority (HUDA), the transfer permission was granted with levy of extension fee of $\overline{\xi}$ 6,700,000 (previous year $\overline{\xi}$ 6,700,000) on account of various dues not paid by the erstwhile owner. The Company has disputed the demand and has preferred an appeal with the Administrator, HUDA.

Rashtriya advertising & Prabhatam Advertising Pvt Ltd, a service provider has filed a claim against the Company for recovery of an amount of ₹ 1,456,079 (previous year ₹ 1,456,079) with interest as balance of amounts due. The Company has disputed the demand and the case is under trial in the court of law.

Triangle Education, a franchisee of the Company in Jaipur, had arbitrarily terminated the agreement and started a competing business using the brand of CL Educate. The Company has filed a statement of claim before the sole Arbitrator amounting \mathfrak{T} 19,000,000 (previous year \mathfrak{T} 19,000,000) against triangle education. Triangle Education also filed a counter claim against the Company amounting \mathfrak{T} 3,205,961 (previous year \mathfrak{T} 3,205,961).

A student, has filled a case against the Company for refund of fees amounting $\stackrel{\textbf{F}}{\textbf{T}}$ 619,594 (previous year $\stackrel{\textbf{F}}{\textbf{T}}$ 619,954) on the ground that he paid fees to Brilliant Tutorials considering the fact that the Company has a tie-up with Brilliant Tutorial which was subsequently called off by the Company.



Based on the interpretations of the provisions of the relevant statutes involved, the Company is of the view that the demands referred above are likely to be deleted or substantially reduced and penalty waived off by appellate authorities at higher levels and accordingly no further provision is required.

| Footnote ii: Corporate guarantees | | | March 31, 2015 Amount in₹ | March 31, 2014 Amount in₹ |
|-----------------------------------|-----------------------|----------------------|------------------------------|------------------------------|
| Bank Name | Name of the guaranter | Name of the borrower | | |
| IndusInd Bank Limited | CL | Kestone | 75,000,000 | 75,000,000 |
| Kotak Mahindra Bank | CL | CLM | - | 25,000,000 |
| HDFC Limited | CL /CLEIS | CLIP | 280,000,000 | 280,000,000 |
| Total | | | 355,000,000 | 380,000,000 |

The Company has given an undertaking to continue to provide financial support to CL Higher Education Services Private Limited ('CLHES'), the subsidiary of the Company, to meet financial liabilities for winding up activities of CLHES.

| 2015 I₹ | March 31, 2014 Amount in₹ 10,800,000 |
|-----------------|--|
| ' | 10,800,000 |
| ' | 10,800,000 |
| · · · · · · · · | |
| 69,757 | - |
| - | 250,000 |
| | |
| 69,757 | 11,050,000 |
| | |
| 0,000 | 10,800,000 |
| 00,000 | 10,800,000 |
| | |
| 69,757 | 21,850,000 |
| 0 | - 169,757 00,000 00,000 00,000 |

36. Employee benefits obligations

The Company has in accordance with the Accounting Standard-15 'Employee Benefits' has calculated the various benefits provided to employees as under:

A. Defined contribution plans

During the year the Company has recognised the following amounts in the Statement of Profit and Loss:

| Particulars | | |
|--|------------------------------|------------------------------|
| | March 31, 2015 Amount in₹ | March 31, 2014 Amount in₹ |
| Employers contribution to provident fund | 6,112,506 | 3,699,184 |
| Employers contribution to employees' state insurance | | |
| | 119,723 | 122,344 |
| Total (Refer note 28) | 6,232,229 | 3,821,528 |

Defined benefit plans and other long term employee benefits:

The present value obligation in respect of gratuity and earned leave is determined based on actuarial valuation using the projected unit credit method, which recognises each period of service as giving rise to additional unit of employee benefit entitlement and measures each unit separately to build up the final obligations. The summarised positions of various defined benefits are as under:

I. Actuarial assumptions

| Particulars | Earned Leav | ve (unfunded) | Gratuity (f | funded) |
|---|----------------|----------------|----------------|----------------|
| | March 31, 2015 | March 31, 2014 | March 31, 2015 | Mar 31, 2014 |
| Discount rate (per annum) | 8.00% | 9.07% | 8.00% | 9.07% |
| Expected rate of increase in compensation levels | 8.00% | 7.39% | 8.00% | 7.39% |
| Expected rate of return on plan assets | N.A. | N.A. | 8.75% | 8.75% |
| Expected average remaining working lives of employees | 26.84 | 26.90 | 26.84 | 26.90 |
| (years) | | | | |
| Retirement age (Years) | 58 | 58 | 58 | 58 |
| Mortality table | IALM (2006-08) | IALM (2006-08) | IALM (2006-08) | IALM (2006-08) |
| Ages | Withdrawa | al Rate (%) | Withdraw | val Rate (%) |

| CL Educate Limited | | |
|---|---|---|
| Notes to the Financial Statements for the year ended March 31, 2015 | | |
| Up to 30 Years | 3 | 3 |
| From 31 to 44 years | 2 | 2 |
| Above 44 years | 1 | 1 |

Note:

The discount rate has been assumed at 8.00% (previous year 9.07%) which is determined by reference to market yield at the balance sheet date on government securities. The estimates of future salary increases, considered in actuarial valuation, take account of inflation, seniority, promotion and other relevant factors, such as supply and demand in the employment market.

II. Present value of obligation

| | | | | (Amount in₹) |
|--|--------------|----------------|--------------|----------------|
| Particulars | Earned Leave | (unfunded) | Gratuity | (funded) |
| | Mar 31, 2015 | March 31, 2014 | Mar 31, 2015 | March 31, 2014 |
| Present value of obligation at the beginning of the year | 7,377,071 | 5,917,117 | 7,792,400 | 5,930,320 |
| Current service cost | 2,055,412 | 1,343,014 | 2,485,673 | 1,698,003 |
| Interest cost | 669,100 | 473,369 | 706,771 | 474,426 |
| Past service cost | - | - | | - |
| Benefit paid | (1,448,113) | (1,721,733) | (591,086) | (1,197,117) |
| Actuarial loss on obligation | 1,856,191 | 1,365,304 | 552,988 | 886,768 |
| Present value of obligation at the end of the year | 10,509,661 | 7,377,071 | 10,946,746 | 7,792,400 |

III. Fair value of plan assets

| Particulars | Gratuity (funded) | | |
|--|----------------------------|------------------------------|--|
| | Mar 31, 2015 Amount in₹ | March 31, 2014 Amount in₹ | |
| Fair value of plan assets at the beginning of the year | 1,131,646 | 2,031,805 | |
| Expected return on plan assets | 99,019 | 177,783 | |
| Contributions | 898,537 | 88,063 | |
| Received from fund | | - | |
| Benefits paid | (591,086) | (1,138,271) | |
| Actuarial (loss) on plan assets | (13,302) | (27,734) | |
| Fair value of plan assets at the end of the year | 1,524,814 | 1,131,646 | |

IV. Expenses recognised in the Statement of Profit and Loss for the year

| iv. Expenses recognised in the statement of Front and Loss for the year | | | | |
|---|--------------|----------------|--------------|----------------|
| | | | | (Amount in₹) |
| Particulars | Earned leave | (unfunded) | Gratuity | (funded) |
| | Mar 31, 2015 | March 31, 2014 | Mar 31, 2015 | March 31, 2014 |
| Current service cost | 2,055,412 | 1,343,014 | 2,485,673 | 1,698,003 |
| Interest cost | 669,100 | 473,369 | 706,771 | 474,426 |
| Past service cost | | - | - | - |
| Expected return on plan assets | | - | (99,019) | (177,783) |
| Net actuarial loss to be recognized | 1,856,191 | 1,365,304 | 566,290 | 914,502 |
| Expense recognised in Statement of Profit and Loss | 4,580,703 | 3,181,687 | 3,659,715 | 2,909,148 |

V. Reconciliation of present value of defined benefit obligation and fair value of assets

| | | | | (Amount in₹) |
|--|-----------------------|----------------------|----------------------|----------------------|
| Particulars | Earned Leave | (unfunded) | Gratuity | (funded) |
| | Mar 31, 2015 | March 31, 2014 | Mar 31, 2015 | March 31, 2014 |
| Present value of obligation as at the end of the year (A) | 10,509,661 | 7,377,071 | 10,946,746 | 7,792,400 |
| Fair Value of plan assets as at the end of the year $({f B})$ | | - | 1,524,814 | 1,131,646 |
| Net liability recognized in Balance Sheet as at year end (A-B) Amount classified as: | 10,509,661 | 7,377,071 | 9,421,932 | 6,660,754 |
| Short term provision (Refer note 8) Long term provision (Refer note 8) | 340,342 10,169,319 | 308,592 7,068,479 | 162,679 9,259,253 | 150,473 6,510,281 |

VI. Net asset/(liability) and actuarial experience gain/(loss) for present benefit obligation ('PBO') and plan assets and employers best estimate for next year

(a) Gratuity (Funded)

| | | | (Amount in₹) |
|---------------------------------------|----------------|----------------|----------------|
| Particulars | | | |
| | March 31, 2015 | March 31, 2014 | March 31, 2013 |
| PBO | 10,946,746 | 7,792,400 | 5,930,320 |
| Plan assets | 1,524,814 | 1,131,646 | 2,031,805 |
| Net (liability) | (9,421,932) | (6,660,754) | (3,898,515) |
| Experience gain/(loss) on PBO | (1,739,727) | 452,704 | 924,288 |
| Experience gain/(loss) on plan assets | (13,302) | (37,893) | (2,879) |



| Particulars | March 31, 2012 | March 31, 2011 |
|---------------------------------------|----------------|----------------|
| PBO | 5,151,348 | 5,220,924 |
| Plan assets | 1,962,767 | 1,632,356 |
| Net (liability) | (3,188,581) | (3,588,568) |
| Experience gain/(loss) on PBO | 785,029 | (1,600,913) |
| Experience gain/(loss) on plan assets | 39,845 | (24,004) |

(b) Earned Leave (unfunded)

March 31, 2015 March 31, 2014 March 31, 2013 PBO 10,509,661 7,377,071 5,917,117 Plan assets Net (liability) (10,509,661) (7,377,071) (5,917,117) Experience (loss) on PBO (648,627) 119,956 (191,308) Experience gain/(loss) on plan assets Particulars March 31, 2012 March 31, 2011 PBO 5,003,743 4,919,119 Plan assets Net (liability) (5,003,743) (4,919,119) Experience (loss) on PBO (201,840) (442,554) Experience gain/(loss) on plan assets

The plan assets of the Company are managed by Life Insurance Corporation of India through a trust managed by the Company in terms of an insurance policy taken to fund obligations of the Company with respect to its gratuity plan. The categories of plan assets as a percentage of total plan assets is based on information provided by Life Insurance Corporation of India with respect to its investment pattern for group gratuity fund for investments managed in total for several other companies. Information on categories of plan assets as at March 31, 2015 and March 31, 2014 has not been provided by Life Insurance Corporation of India.

(c) Employer's best estimate for contribution during next year

| | 0 | Amount in₹ |
|---|---|------------------------|
| Particulars | | |
| Employees gratuity fund Earned leave | | 4,377,888 2,082,898 |

37. Employees share based payment plan

Pursuant to shareholder resolution dated March 6, 2008, the Company introduced "Employee Stock Option Plan 2008 (CL ESOP -2008)" which provides for the issue of 250,000 stock options to directors and employees of the Company and its subsidiaries companies. The plan entitles directors and employees to purchase equity shares in the Company at the stipulated exercise price, subject to compliance with vesting conditions. All exercised options shall be settled by physical delivery of equity shares. As per the plan holders of vesting options are entitle to purchase one equity share for each option. Till date 272,468 (previous year 248,968) stock options have been granted under this scheme.

The terms and conditions related to grant of the share options are as follows:

*Although a total of 250,000 options were available to be granted, these include grants that had been forfeited/lapsed, and pooled back, and granted again. At no point of time did the total number of options granted under the plan exceed 250,000.

| Employees entitled | No. of options | Vesting cor | ditions | Contractual life of options (in years) |
|--|--------------------|--|------------------------------|--|
| Directors of the Company (and its subsidiaries) Employees | 154,857 117,611 | 3 years' service from the grant date 3 years' service from the grant date | | 1.64 4.19 |
| Share based payment expenses | | | March 31, 2015 Amount in₹ | March 31, 2014 Amount in₹ |
| CL ESOP -2008 (Refer footnote) | | | 7,016,855 | 853,950 |

Footnote:

Includes reversal of liability amounting $\overline{\mathbf{T}}$ 1,279,308 in current year and expenses amounting $\overline{\mathbf{T}}$ 100,033 in the previous year on account of stock options of CLEIS, a subsidiary of the Company, to employees of the Company.



(Amount in₹)

The information concerning stock options granted, exercised, forfeited and outstanding at the year end is as follows: ESOP to directors of the Company

| Particulars | March 3 | i, 2015 | March 3 | 1, 2014 |
|--|---------------|------------------|---------------|------------------|
| | Number of | Weighted average | Number of | Weighted average |
| | Stock Options | exercise | Stock Options | exercise |
| | | Price (₹) | | Price (₹) |
| Employees Stock Option Plan 2008 | | | | |
| Outstanding at the beginning of the year | 9,600 | 300.00 | 9,600 | 300.00 |
| Granted during the year | - | | - | - |
| Exercised during the year | 2,400 | 300.00 | - | - |
| Forfeited during the year | - | | - | - |
| Expired during the year | 2,400 | 300.00 | - | - |
| Outstanding at the end of year | 4,800 | 300.00 | 9,600 | 300.00 |
| Exercisable at year end | 4,800 | 300.00 | 9,600 | 300.00 |
| Vested during the year | - | - | - | - |
| Weighted average grant date fair value per option for | | - | - | - |
| option granted during the year at less than fair value | | | | |

ESOP to person other than directors of the Company

| <u></u> | | | | (Amount in₹) |
|--|---------------|------------------|---------------|------------------|
| Particulars | March 31 | , 2015 | March 3 | 1, 2014 |
| | Number of | Weighted average | Number of | Weighted average |
| | Stock Options | exercise | Stock Options | exercise |
| Employees Stock Option Plan 2008 | | | | |
| Outstanding at the beginning of the year | 179,482 | 322.37 | 181,357 | 318.45 |
| Granted during the year | 23,500 | 430.00 | 5,000 | 262.00 |
| Exercised during the year | 500 | 175.00 | - | - |
| Forfeited during the year | - | | 4,250 | 175.00 |
| Expired during the year | 2,125 | 175.00 | 2,625 | 175.00 |
| Outstanding at the end of year | 200,357 | 336.92 | 179,482 | 322.37 |
| Exercisable at year end | 167,107 | 330.46 | 15,750 | 214.13 |
| Vested during the year | 11,125 | 207.58 | 8,500 | 217.64 |
| Weighted average grant date fair value per option for | 23,500 | 430.00 | 5,000 | 415.00 |
| option granted during the year at less than fair value | | | | |

The Black Scholes valuation model has been used for computing the weighted average fair value considering the following inputs:

| Particulars Dividend yield (%) | March 31, 2015 | March 31, 2014 |
|--------------------------------------|----------------|----------------|
| Expected volatility (%)* | 76.65% | 19.04% |
| Risk-free interest rate (%) | 8.00% | 8.70% |
| Weighted average share price (in ₹) | 488.00 | 334.00 |
| Exerciseprice(in₹) | 175-300 | 175-300 |

*Expected volatility has been determined using historical fluctuation in share issue prices of the Company.

38. Payment to auditors (excluding service tax)

Particulars

| | Amount in₹ | Amount in₹ |
|--|------------|------------|
| Statutory audit | 2,300,000 | 2,300,000 |
| Other services [including fee for Initial Public Offerings ('IPO')]* | 9,975,000 | 678,414 |
| Reimbursement of expenses | 274,161 | - |
| Total | 12,549,161 | 2,978,414 |

* Pending completion of IPO the same are recorded under loans and advances.



March 31, 2014

March 31, 2015

39. Segment reporting

Primary segment

The company has identified two reportable business segments as primary segments: Education and training programme (including sale of study material) and Vocational training. The segment have been identified and reported taking into account the nature of products, the differing risks and returns, the organisation structure and the internal financial reporting systems.

Education and training programme (including sale of study material) mainly include coaching for higher education entrances. Vocational training includes specific projects undertaken (including government projects).

Financial information about the primary segments is given below:

For the Year ended March 31, 2015

| Deutlaulaus | Education and | Manational | Otheres - | (Amount in₹) |
|---|--|------------------------|------------|---------------------------------|
| Particulars | Education and training programme (including sale of study material) | Vocational training | Others | Total |
| Revenue | | | | |
| External revenue | 1,175,922,410 | 313,126,332 | 7,320,873 | 1,496,369,61 |
| Total revenue | 1,175,922,410 | 313,126,332 | 7,320,873 | 1,496,369,61 |
| Results Segment | | | | |
| results | 150,157,814 | 66,800,625 | 7,320,874 | 224,279,31 |
| Unallocated expenses | | | | 141,344,19 |
| Operating profit | | | | 82,935,11 |
| Finance costs | | | | (47,165,885 |
| Other income including finance income | 17,473,598 | 1,264,965 | 34,481,122 | 53,219,68 |
| Prior period expenses(net) | | | | |
| Exceptional expenses | | | | |
| Profit before tax Income taxes | | | | 88,988,91 (23,232,599 |
| Net profit | | | | 65,756,31 |
| | | | | |
| As at March 31, 2015 Segment assets | 540 840 505 | 195 880 276 | | 4 005 700 89 |
| Unallocable assets | 549,813,505 | 485,889,376 | - | 1,035,702,88 2,186,143,848 |
| Total assets | | | | 3,221,846,72 |
| Segment liabilities | 336,222,066 | 149,612,424 | | 485,834,490 |
| Unallocable liabilities | 550,222,000 | 149,012,424 | | 374,352,39 |
| Total liabilities | | | | 860,186,88 |
| Other information | | | | |
| Capital expenditure-allocable | 39,112,545 | 35,350,000 | | 74,462,54 |
| Capital expenditure-unallocable | - | - | - | 2,031,53 |
| Depreciation and amortisation- allocable | 28,778,419 | 11,207,843 | - | 39,986,26 |
| Depreciation and amortisation-unallocable | | - | - | 10,855,560 |
| Other significant non-cash expenses (net)-allocable | 51,242,290 | 18,001,527 | - | 69,243,81 |
| Other significant non-cash expenses (net)-unallocable | - | - | - | 1,393,628 |



Secondary segment

The Company has identified Geographical Segment as Secondary Segment.

Financial information about the geographic segment is given below:

| | | | (Amount in₹) |
|----------------------|---------------|------------|---------------|
| Particulars | Within India | Overseas | Total |
| Segment revenue | 1,480,290,604 | 16,079,011 | 1,496,369,615 |
| Segment assets | 3,221,373,055 | 473,674 | 3,221,846,729 |
| Segment liabilities | 854,502,219 | 5,684,663 | 860,186,882 |
| Capital expenditures | 76,156,429 | 337,651 | 76,494,080 |

For the Year ended March 31, 2014

| | | | | (Amount in₹) |
|---|--|-------------------------|-----------|---|
| Particulars | Education and training programme (including sale of study material) | Vocational Training | Others | Total |
| Revenue | | | | |
| External revenue | 1,016,456,146 | 162,872,660 | 3,776,913 | 1,183,105,719 |
| Total revenue | 1,016,456,146 | 162,872,660 | 3,776,913 | 1,183,105,719 |
| Results | | | | |
| Segment results | 176,244,966 | 7,762,894 | 3,776,912 | 187,784,772 |
| Unallocated expenses Operating profit Finance costs Other income including finance income Prior period income (net) Exceptional expenses Profit before tax Income taxes Net profit | | | | 153,478,907 34,305,865 (44,133,349) 53,037,684 (478,904) (15,488,025) 27,243,270 (9,749,884) 17,493,386 |
| <u>As at March 31, 2014</u> Segment assets Unallocable assets Total assets | 421,294,545 | 180,973,555 | - | 602,268,100 1,211,103,001 1,813,371,101 |
| Segment liabilities Unallocable liabilities Total liabilities | 214,638,743 | 81,537,524 | - | 296,176,267 391,030,050 687,206,317 |
| Other information Capital expenditure-allocable Capital expenditure-unallocable Depreciation and amortisation- allocable Depreciation and amortisation-unallocable | 5,243,558 - 7,253,788 | 526,160 - 723,067 | - | 5,769,718 7,263,455 7,976,855 29,498,631 |
| Other significant non-cash expenses (net)-allocable Other significant non-cash expenses (net)-unallocable | - 46,073,747 - | - 867,399 - | - | 46,941,146 1,794,952 |



Secondary segment

The Company has identified Geographical Segment as Secondary Segment.

Financial information about the geographic segment is given below:

| | | | (Amount in₹) |
|----------------------|---------------|------------|---------------|
| Particulars | Within India | Overseas | Total |
| Segment revenue | 1,183,105,719 | - | 1,183,105,719 |
| Segment assets | 1,790,907,005 | 22,464,096 | 1,813,371,101 |
| Segment liabilities | 686,937,633 | 268,684 | 687,206,317 |
| Capital expenditures | 12,871,230 | 161,943 | 13,033,173 |

40. Leases

As lessee

The Company is a lessee under various operating leases for coaching centres across India. The lease terms of these premises range from 1 to 2 years and accordingly are short term leases. Rental expense for operating lease for the year ended March 31, 2015 and March 31, 2014 was $\stackrel{?}{\underbrace{<}}$ 70,572,676 and $\stackrel{?}{\underbrace{<}}$ 58,775,267 respectively. Total of future minimum lease payments under non-cancellable leases are as follows:

| Particulars | | |
|--|------------------------------|------------------------------|
| | March 31, 2015 Amount in₹ | March 31, 2014 Amount in₹ |
| Not later than one year | 10,396,400 | 1,700,426 |
| Later than one year but not later than 5 years | 7,223,806 | - |
| Later than 5 years | - | - |
| Total | 17,620,206 | 1,700,426 |
| | | |

As lessor

The Company has given a portion of its premises on cancellable operating lease to various franchisees.

Lease receipts are recognized in the Statement of Profit and Loss during the year amounting ₹ 1,525,588 (Previous year ₹ 293,750). There are no non cancellable leases and hence disclosure relating to minimum lease receipts has not been provided.

41. Expenditure in foreign currency

42. Earnings in foreign currency

| March 31, 2015 | March 31, 2014 |
|----------------|--|
| Amountin₹ | Amount in₹ |
| 1,130,726 | - |
| 83,160 | 46,009 |
| 1,431,749 | 407,375 |
| 1,562,316 | 2,196,836 |
| 10,604,173 | - |
| 3,526,708 | 69,835 |
| 18,338,832 | 2,720,055 |
| | 1,130,726 83,160 1,431,749 1,562,316 10,604,173 3,526,708 |

| Particulars | | |
|------------------------------------|----------------|----------------|
| | March 31, 2015 | March 31, 2014 |
| | Amount in ₹ | Amountin₹ |
| Test preparation training services | 10,255,213 | - |
| Sale of study material | 5,823,798 | - |
| Total | 16,079,011 | - |



43. Un-hedged foreign currency exposure

The year-end foreign currency exposures that have not been hedged by a derivative instrument or otherwise as follows:

| <u>Receivables in foreign currency</u> Particulars | | | | |
|---|------------------------------|------------------------------|--|--|
| | March 31, 2015 Amount in₹ | March 31, 2014 Amount in₹ | March 31, 2015 Amount in Original Currency | March 31, 2014 Amount in Original Currency |
| - Trade receivables | 26,661,672 | 14,242,769 | AED 1,465,765 QAR 100,000 | AED 773,930 QAR 100,000 |
| - Payable for expenses | 691,080 | - | AED 40,604 | - |
| - Short term loans and advances | 48,533,092 | 48,637,047 | SGD 174,867 USD 768,589 AED 36,853 | SGD 174,867 USD 768,589 AED 23,815 |
| - Cash and bank balances | 1,483,235 | 138,309 | AED 87,147 | AED 8,494 |

*Abbreviations: AED: United Arab Emirates Dirham, QAR: Qatari Rial, SGD: Singapore Dollar and USD: United States Dollar.

44. Section 135 of the Companies Act, 2013, which came into effect on April 1, 2014, requires the Company to constitute a Corporate Social Responsibility (CSR) Committee of Directors, adopt a CSR Policy and spend at least 2% of its average net profits made during the immediately preceding three financial years towards CSR activities as set out in Schedule VII to the Companies Act, 2013.

Accordingly, the board of directors approved CSR Policy of the Company at its meeting held on February 16, 2015. In accordance with the provisions of Section 135 of the Companies Act, 2013, the Company was required to spend $\stackrel{<}{}$ 224,239 on prescribed CSR activities. However, as the policy was approved towards the end of the financial year, the Company could not implement the same and thus neither any CSR activity was undertaken nor any amount was spent towards CSR during the year and the company expects to spend the same in next financial year. Further, in accordance with the guidance provided by the Institute of Chartered Accountants of India, no provision has been recorded in the books of account towards such unspent expenditure.

45. Disclosure relating to suppliers registered under Micro, Small and Medium Enterprise Development Act, 2006:

| Particulars | March 31, 2015 Amount in₹ | March 31, 2014 Amount in₹ |
|--|------------------------------|------------------------------|
| The principal amount and the interest due thereon | | |
| remaining unpaid to any supplier as at the end of each | | |
| accounting year included in | | |
| - Trade payables | 228,607,669 | 146,539,624 |
| Other current liabilities | | |
| - Payables for expenses | 59,258,181 | 45,801,692 |
| - Payables on purchase of fixed assets | 6,358,243 | 363,980 |
| Principal amount due to micro and small enterprises | - | - |
| Interest due on above | | - |
| | 294,224,093 | 192,705,296 |
| The amount of interest paid by the buyer in terms of section 16 of the MSMED ACT 2006 along with the amounts of the payment made to the supplier beyond day each accounting year. | | - |
| The amount of interest due and payable for the period of delay in making payment (which have been paid but beyond the appointment day during the year) but without adding the interest specified under the MSMED Act, 2006. | | - |
| The amount of interest accrued and remaining unpaid at the end of each accounting year. | - | |
| The amount of further interest remaining due and payable even in the succeeding years, until such date when the interest dues as above are actually paid to the small enterprise for the purpose of disallowance as a deductible expenditure under section 23 of the MSMED Act 2006. | | - |



46. Related party disclosure

The disclosure as required by the Accounting Standard -18 (Related Party Disclosure) are given below:

(A) List of related parties with whom transactions have taken place:

| Nature of relationship | Name of related party |
|---|---|
| Subsidiary companies (Including subsidiaries of subsidiaries) | i. Career Launcher USA Inc., USA (upto September 30, 2013) ii. Career Launcher Education Infrastructure & Services Ltd, India iii. CL Media Private Limited, India iv.CL Asia Educational Hub Pte Ltd, Singapore (upto December 4, 2013) |
| | v.Kestone Asia Educational Hub Pte Ltd, Singapore (from December 5, 2013) |
| | vi. Kestone Integrated Marketing Services Private Limited, India |
| | vii. Career Launcher Infrastructure Private Limited, India |
| | viii. CL Higher Education Services Private Limited, India |
| | ix. G K Publications Private limited, India |
| Enterprises in which key management personnel and their i | i. Career Launcher Education Foundation, India |
| relatives are able to exercise significant influence | ii. Career Launcher Employee Welfare Society |
| - | iii. Career Launcher Employee Group Gratuity Trust |
| | iv. Nalanda Foundation |
| | v. Bilakes Consulting Private Limited |
| Key Management Personnel | i. Mr. Satya Narayanan R |
| , | ii. Mr. Gautam Puri |
| | iii. Mr. Nikhil Mahajan |
| | |

(B) Details of related party transactions are as below:

| Particulars | | |
|---|------------------------------|------------------------------|
| | March 31, 2015 Amount in₹ | March 31, 2014 Amount in₹ |
| 1. Revenue from operations Other operating revenue | | |
| a. Advertising Income | | |
| - CL Media Private Limited | 12,322,445 | 10,989,830 |
| | | |
| 2. <u>Other income</u> | | |
| a. Interest on loans and advances | | |
| - Career Launcher Education Infrastructure and Services Limited | 1,139,541 | - |
| - G K Publications Private Limited | 2,754,305 | 1,769,587 |
| - CL Media Private Limited | 448,362 | - |
| - Nalanda Foundation | 9,835 | - |
| | 4,352,043 | 1,769,587 |
| b. Infrastructure Fees | | |
| - CL Media Private Limited | 900,000 | |
| - Career Launcher Education Infrastructure & Services Limited | 1,380,000 | 1,380,000 |
| | 2,280,000 | 1,380,000 |
| c. Rent income-others | | |
| - Career Launcher Education Infrastructure and Services Limited | 180,000 | 180,000 |
| career Education annabalactare and Services Elimited | 100,000 | 100,000 |



CL Educate Limited

Notes to the Financial Statements for the year ended March 31, 2015

| Particulars | March 31, 2015 Amount in₹ | March 31, 2014 Amount in₹ |
|--|------------------------------|------------------------------|
| 3. Other expenses | | |
| a. CL Media Private Limited | | |
| - Business service fee expense | 2,400,000 | 2,400,000 |
| - Material development and printing expenses | 18,160,000 | - |
| - Purchase of traded goods | 113,975,616 | 94,636,327 |
| | 134,535,616 | 97,036,327 |
| b. G.K. Publications Private Limited | | |
| - Purchase of traded goods | 11,899,619 | 6,464,998 |
| | | |
| c. Kestone Integrated Marketing Services Private Limited | | |
| - Equipment hiring charges | 27,416,219 | 25,267,255 |
| - Marketing expenses | 5,275,009 | 596,938 |
| - Legal and professional charges | 794,570 | 370,778 |
| - Mobilisation expenses | 5,366,314 | - |
| | 38,852,112 | 26,234,971 |
| d. Career Launcher Education Foundation | | |
| - Marketing research expenses | - | 2,200,000 |
| | - | 2,200,000 |
| e. Managerial remuneration* | | |
| - Mr. Gautam Puri | 8,840,000 | 5,609,352 |
| - Mr. Satya Narayanan R. | 8,840,000 | 5,609,352 |
| - Mr. Nikhil Mahajan | 8,668,000 | 5,459,352 |
| | 26,348,000 | 16,678,056 |
| | | ,,,,, |

*Does not include provision for incremental gratuity and leave encashment liabilities, since the provisions are based on actuarial valuation for the Company as a whole.

| 4.Reimbursement of expense from related parties - Career Launcher Education Infrastructure and Services Limited - Kestone Integrated Marketing Services Private Limited - Nalanda Foundation - CL Media Private Limited | 140,000 844,056 697,641 80,000 | 390,000 - - |
|---|--|---|
| - G K Publications Private Limited | 80,000 1,841,697 | 158,521 548,521 |
| 5.Reimbursement of expense to related parties - CL Media Private Limited - Career Launcher Education Infrastructure and Services Limited | 63,500 - 63,500 | 41,832 41,832 |
| 6.Amount received on behalf of related parties - CL Media Private Limited | | 7,680 |
| 7-Amount paid on behalf of related parties - CL Media Private Limited -Career Launcher Education Foundation - Kestone Integrated Marketing Services Private Limited | - - - | 519,623 7,979 201,977 729,579 |
| 8.Amount paid by related party for purchase of fixed assets - Kestone Integrated Marketing Services Private Limited - Career Launcher Infrastructure Private Limited | 1,010,991 225,359 1,236,350 | - - - |



CL Educate Limited

Notes to the Financial Statements for the year ended March 31, 2015

| • Lang given to related party· | Particulars | March 31, 2015 Amount in₹ | March 31, 2014 Amount in₹ |
|---|---|------------------------------|---|
| - Career Launcher Education Foundation - C. Media Private Limited - Nalanda Foundation - Nalanda Foundation - Kattone Akis Educational Hub Pre. Ltd. (formally known as Career Launcher Asia - Kattone Akis Educational Hub Pre. Ltd. (formally known as Career Launcher Asia - C. Higher Educations Forware Limited - C. Higher Education Services Private Limited - C. Libility taken over from and converted into ban - C. Libility taken over from and converted into ban - C. Libility taken over from and converted into ban - C. Libility taken over from and converted into ban - C. Libility taken over from and converted into ban - C. Libility taken over from and converted into ban - C. Libility taken over from and converted into ban - C. Libility taken over from and converted into ban - C. C. Hugher Education Forware Limited - C. Robel Education Infrastructure and Services Limited - Conversion of Interest limited - Conversion of Interest limited - Conversion of Interest limited - Conversion of Interest limited - C. Robel Libility taken over from and advances - C. Robel Libility over taken and advances - C. Robel Libility over taken and advances - C. Robel Libility over taken and advances services Limited - C. Robel Libility over taken and taken - Convert Limited - | | | |
| -C. Media Private Limited43578.3011.4- Kabada Foundation24,755.00028,158- Kubada Foundation24,755.00028,158- C. K Publications Private Limited20,00020,000- C. Ligher Education Services Private Limited105,85010,000- C. Ligher Education Services Private Limited105,8502,061,355- C. Lishility taken over from and converted into loan105,8502,061,355- C. Lishility taken over from and converted into loan24,95,8752,061,355- C. Kabadi Constrains Private Limited2,47,8,8752,061,355- C. Kabadi Constrains Private Limited2,47,8,8752,061,355- Namada Foundation43,555 Namada Foundation43,555 Nameda Foundation Infrastration Infrastra | | | - |
| Nakada Foundation24/255,000- Katorio Ada Kubation Hub Pe, Lid, formuly known as Career Launcher Asia Educational Hub Pe, Lid)100,000- G. K Publications Private Limited100,000- C. Higher Education Services Private Limited105,800- C. Higher Education Services Limited105,800- C. Higher Education Services Limited105,800- C. Higher Education Services Limited247,8875- C. Kubilcations Private Limited247,8975- C. Kubilcations Private Limit | | | /15,000 |
| - Kestone Asia Educational Hub Pee, Ltd. (formally known as Career Launcher Asia divatational Hub Pee, Ltd. (formally known as Career Launcher Asia educational Hub Pee, Ltd. (formally known as Career Launcher Asia educational Hub Pee, Ltd. (formally known as Career Launcher Asia educational Hub Pee, Ltd. (formally known as Career Launcher Asia educational Hub Pee, Ltd. (formally known as Career Launcher Asia educational Hub Pee, Ltd. (formally known as Career Launcher Asia educational Hub Pee, Ltd. (formally known as Career Launcher Asia educational Hub Pee, Ltd. (formally known as Career Launcher Asia educational Hub Pee, Ltd. (formally known as Career Launcher Asia educational Hub Pee, Ltd. (formally known as Career Launcher Education Infrastructure and Services Limited educational Hub Pee, Ltd. (formally known as Career Launcher Education Infrastructure and Services Limited educational Hub Pee, Ltd. (formally known as Career Launcher Asia educations Private Limited education Infrastructure and Services Limited education Private Limited education Infrastructure and Services Limited education Services Private Limited education Infrastructure and Services Limited education Infrastructure and Services Limited education Infrastructure and Services Limited education Infrastructure and Services Limited education Services Private Limited education Infrastructure and Services Private Limited education Infrastructure and Services | | | - |
| - C. R. Hublications Private Limited- 17,900,000 130,000130,000 130,000- C. Hublicer Education Services Private Limited- 00,000 130,000130,000- C. Hublications Services Inneted- 00,000 100,000- 00,000 100,000- C. R. Hublications Private Limited- 00,000 100,000- 0,000 100,000- C. R. Hublications Private Limited- 2,475,875 8,851- 0,000 100,000- C. C. Media Private Limited- 0,000 100,000- 0,000 100,000- C. C. Media Private Limited- 0,000 100,000- 0,000- C. C. Media Private Limited- 0,000- 0,000- C. K. Hublications Private Limited- 0,000- 0,000- C. Ander Parkage Science S | | - | 218,158 |
| · C.L Higher Education Services Private Limited100,000 (1, 0, 0, 0, 0) (1, 0, 0, 0, 0) (1, 0, 0, 0) (1, 0, 0, 0)100,000 (1, 0, 0, 0, 0) (1, 0, 0, 0)· C.L Higher Education Services Limitedrus,5mrus,5mrus,5m· C. Mubilications Frivate Limited2,475,875 (3,555) (3,565) (3,555) (3,565) (3,555) (3,565) (3,576) (3,577) (3,500)2,475,875 (3,555) (3,555) (3,555) (3,575) (3,576) (3,577) (3,500) (3,576) (3,577) (3,577) (3,576) (3,577) (3,576)2,475,875 (3,575) (3,575) (3,575) (3,576) (3,577) (3,577) (3,577) (3,577) (3,576)2,475,875 (3,575) (3,575) (3,576) (3,576) (3,577) (3,577) (3,577) (3,576)2,475,875 (3,575) (3,576) (3,576) (3,576)· C. K. Publications Private Limited · C. K. Publications Private Limited · C. K. Publications Private Limited · C. S. Publications Private Limited · C. Publications Private Limited · C. S. Publications Private Limited · C. Publications | Educational Hub Pte. Ltd) | | |
| I. Lobility taken over from and converted into loan • C. Higher Education Services limited105,8101.6• C. Nublications Services limited2,476,875 4,855 4,955552,061,335 4,8551 4,955552,061,3355 4,95555• C. C. Nublications Fiviate limited2,476,875 4,955552,061,3355 4,955552,061,3355 4,95555• C. C. Media Private limited2,273,3392,061,3355 4,955552,061,3355 4,95555• C. Conversion of receivable into loans and advances • C. Conversion of receivable for fleed assets into loan • C. K. Nublications Private limited2,273,3392,500,000• S. Conversion of receivable for fleed assets into loan • C. K. Nublications Private limited3,35,000 1,357,45,000 1,357,45,000 1,357,45,000 1,357,45,000 1,356,0003,37,45,000 1,357,45,000 1,357,45,000 1,356,000• C. K. Nublications Private limited3,35,800 1,357,45,000 1,356,0003,35,800 1,357,45,000 1,356,000• C. K. Nublications Services Introde3,35,800 2,207,3391,58,354 3,35,800• C. Nublications Services Introde Interest3,35,800 3,35,8001,36,334 3,35,800• Loans and advances witten off • Loans and advances witten off • Coarset Launcher Educational Hub Pre. Ltd. (formally knownes written Imited • Loans and advances witten off • Coarset Launcher Employee Welfare Society3,35,800 3,248,334• Loans and advances adjusted2,400,000 4,06,4122,400,000 4,06,412• Loans and advances adjusted Imited • Coarset Launcher Employee Welfare Society2,400,000 4,06,412• Loans and advances adjusted Imited <b< td=""><td>- G K Publications Private Limited</td><td>-</td><td>17,900,000</td></b<> | - G K Publications Private Limited | - | 17,900,000 |
| I. Lability Laken over from and converted into lean 1000000000000000000000000000000000000 | - CL Higher Education Services Private Limited | | |
| - C. Figher Education Services Limited105,800 | | 88,588,301 | 18,953,158 |
| - C. Figher Education Services Limited105,800- G. K. Bulications Private Limited2,461,851 8,851 4,953,262 2,2691,3522,061,353 4,953,262 2,2691,352- C. Media Private Limited427,3392,061,353 4,953,262- C. Coversion of receivable into loans and advances - Career Launcher Education Infrastructure and Services Limited427,3393,000,000- G. K. Bublications Private Limited3,850,000 1,500,0001,500,0001,500,000- G. K. Bublications Private Limited3,850,000 1,500,0001,500,0001,500,000- G. K. Bublications Private Limited3,850,000 1,500,0001,500,0001,500,000- C. L. Media Private Limited3,95,800 1,500,0001,500,0001,500,000- G. K. Bublications Private Limited3,95,800 1,500,0001,500,0001,500,000- C. L. Media Private Limited3,95,800 1,500,0001,500,0001,500,000- C. L. Media Private Limited3,95,800 1,500,0001,500,0001,500,000- Loans and advances and private Limited3,95,800 1,524,5551,264,324 1,264,3241,264,324- Loans and advances adjusted3,95,800 1,264,9241,264,324 1,264,3241,264,324- Loans and advances adjusted2,400,000 4,65,4922,400,000 4,65,4922,400,000 2,400,000- Career Launcher Education Infrastructure and Services Private Limited2,400,000 4,65,4922,400,000 2,400,000- S. Sale of Investment to subsidiaries from others - Career Launcher Education Infrastructure and Services Ilmited2,400,000 2,400, | 10. Liability taken over from and converted into loan | | |
| I. Conversion of interest into loan2,478,8752,061,355• C. Media Private Limited8,8594,355• C. Media Private Limited427,3392,061,355• C. Onversion of receivable into loans and advances427,3392,061,355• C. Conversion of receivable for fixed assets into loan427,3392,061,355• C. K. Publications Private Limited427,3395,000,000• C. K. Publications Private Limited8,850,00013,714,500• C. K. Publications Private Limited8,850,00013,714,500• C. K. Publications Private Limited8,850,00013,714,500• C. R. Publications Private Limited8,850,00013,714,500• C. R. Publications Private Limited8,850,00013,714,500• C. R. Publications Private Limited3,95,81013,714,500• C. R. Publications Private Limited3,95,81013,714,500• C. R. Publications Private Limited3,95,81013,714,500• L. Higher Education Infrastructure and Services Limited3,95,81013,714,500• L. Higher Education Services Private Limited3,95,8101,84,324• Le Regarment of Iona steen3,95,8101,84,324• Leans and advances adjusted3,95,8101,84,324• Leans and advances adjusted3,95,8101,84,324• Leans and advances adjusted3,96,9122,400,000• Leans and advances adjusted2,400,0002,400,000• Career Launcher Education Infrastructure and Services Limited2,400,000• Career Launcher Education Infrastructure and Serv | | 105,810 | - |
| - G K Publications Private Limited2,478,8792,061,835- Nahada Foundation8,851 CL Media Private Limited2,891,9232,061,835- Conversion of receivable into loans and advances2,891,9232,061,835- Career Launcher Education Infrastructure and Services Limited427,339 C K Publications Private Limited427,339 C K Publications Private Limited8,850,00015,714,500- C K Publications Private Limited8,850,000 C K Publications Private Limited3,714,500 Career Launcher Education Infrastructure and Services Limited3,35,810 Career Launcher Employee Welfare Society3,35,810 Career Launcher Employee Welfare Society2,400,000 Career Launcher Employee Welfare Society2,400,000 Career Launcher Education Infrastructure and Services Private Limited Career Launcher Education Infrastructure and Services Private Limited </td <td></td> <td></td> <td></td> | | | |
| - Nalanda Foundation4,8,51- CL. Media Private Limited493,526- C. Conversion of receivable into loans and advances2,289,522- Conversion of receivable into loans and advances427,339- C. Greer Launcher Education Infrastructure and Services Limited427,339- G. K Publications Private Limited5,000,000- G. K Publications Private Limited8,850,000- G. K Publications Private Limited8,850,000- G. K Publications Private Limited13,744,500- G. K Publications Private Limited13,744,500- C. Media Private Limited13,574,500- C. Karper Launcher Education Infrastructure and Services Limited325,810- C. Media Private Limited325,810- Loans and advances given adjusted/written off325,810- Leans and advances adjusted325,810- Leans and advances adjusted325,810- Leans and advances adjusted1,284,324- Career Launcher Education Hub Pe. Ltd)325,810- Career Launcher Enployee Welfare Society2,400,000- Career Launcher Employee Welfare Society2,400,000- Career Launcher Enployee Welfare Society2,400,000- Career Launcher Enployee Welfare Society2,400,000- Content purchased2,400,000- Career Launcher Education Infrastructure and Services Limited1,024,000- Content purchased2,400,000- Career Launcher Education Infrastructure and Services Limited1,024,000,000- Content purchased2,400,000- Content purchased2,400,000 </td <td></td> <td></td> <td></td> | | | |
| - CL Media Private Limited493526 | | | 2,061,355 |
| 12. Conversion of receivable into lans and advances2,89,1522,061,3552. Career Launcher Education Infrastructure and Services Limited427,339-3. Conversion of receivable for fixed assets into loan5,000,0004. Repayment of loan given5,000,000- G. K Publications Private Limited8,850,000- G. K Publications Private Limited15,000,000- C. L. Media Private Limited15,000,000- C. L. Media Private Limited15,000,000- C. L. Media Private Limited32,007,339- C. L. Media Private Limited32,007,339- L. Lans balances given adjusted/writen off325,810C. L. Higher Education Services Private Limited325,810- Launcher Education Services Private Limited325,810- Launcher Education Services Private Limited325,810- Loans and advances adjusted325,810- Career Launcher Asia Educational Hub Pre. Ltd)325,810- Career Launcher Employee Wefare Society32,400,000- Career Launcher Employee Wefare Society2,400,000- D. Media Private Limited2,400,000- Career Launcher Education Infrastructure and Services Limited2,400,000- Career Launcher Education Infrastructure and Services Limited100,777,395- Career Launcher Education Infrastructure and Services Limited1007,777,395- Career Launcher Education Infrastructure and | | | - |
| 1.2. Conversion of receivable into loams and advances 427,339 2. Career Launcher Education Infrastructure and Services Limited 5,000,000 5,000,000 14. Repayment of loan given 8,850,000 13,714,500 2. G. K. Publications Private Limited 8,850,000 13,714,500 2. G. K. Publications Private Limited 8,850,000 13,714,500 2. G. K. Publications Private Limited 8,850,000 13,714,500 2. C. Media Private Limited 11,500,000 11,500,000 2. C. Aredia Private Limited 11,500,000 11,500,000 2. Career Launcher Education Infrastructure and Services Limited 325,810 325,810 2. Loans and advances withen off 325,810 1,284,324 2. Loans and advances vieture for a load vieture for the Education Hub Pte. Ltd. 325,810 1,284,324 1. G. Repayment of Ioan taken 2,400,000 32,400,000 2. Purchase of assets from related party 2,400,000 2,400,000 2. Media Private Limited 2,400,000 2,400,000 2. Purchase of Investment in subsidiaries from others 2,400,000 3,406,142 2. Note in thegrated Marketing Services Private Limited 2,400,000 3,406,142 2. Sale of Investment in subsidiaries from others 3,406,142 3,400,000 2. Sale of Investment in | | | 2,061,355 |
| is. Conversion of receivable for fixed sasets into loan 5,000,000 is. Conversion S Private Limited 5,000,000 is. Conversion S Private Limited 8,850,000 is. Conversion S Private Limited 8,850,000 is. Conversion S Private Limited 8,850,000 is. Conversion S Private Limited 2,002,339 is. Conversion S Private Limited 2,2,027,339 is. Cons. balances given adjusted/writen. off 325,810 is. Cons. balances given adjusted/writen off 325,810 is. Cons. and advances writen off 325,810 is. Convention alkones 1,284,324 is. Green Launcher Faburational Hub Pte. Ltd. 1,284,324 is. Repayment of loan taken 2,400,000 is. Private Limited 2,400,000 is. Sale of investment in subsidiaries from celted party 2,400,000 is. Sale of investment to related party 665,692 is. Sale of investment in subsidiaries from celters 1,072,777,393 is. Convert E United 1,072,777,393 | 12. Conversion of receivable into loans and advances | | , ,,,,,,,,,,,,,,,,,,,,,,,,,,,,,,,,,,,,, |
| - G K Publications Private Limited5,000,000 14. Repayment of loan given - G K Publications Private Limited8,850,000- G K Publications Private Limited13,714,500- C K Publications Private Limited13,714,500- C K Publications Private Limited22,027,339 15. Loans balances given adjusted/written off CL Higher Education Infrastructure and Services Limited335,810 15. Loans and advances written off - Kestone Asia Educational Hub Pte. Ltd. (formally known as Career Launcher Asia Educational Hub Pte. Ltd.)335,810(formally known as Career Launcher Asia Educational Hub Pte. Ltd.)335,810 16. Repayment of Ioan taken - Career Launcher Educational Hub Pte. Ltd.)335,810 17. Purchase of assets from related party - Career Launcher Educational Hub Pte. Ltd.)2,400,000 17. Purchase of assets from related party - Career Launcher Educational Hub Pte. Limited2,400,000 17. Purchase of investment to related party - Kestone Integrated Marketing Services Private Limited2,400,000 19. Purchase of investment to subsidiaries from others - Career Luncher Education Infrastructure and Services Limited1,072,777,393 19. Purchase of investment in subsidiaries from others - Care Publications Private Limited1,072,777,393 | - Career Launcher Education Infrastructure and Services Limited | 427,339 | - |
| - G K Publications Private Limited5,000,000 14. Repayment of loan given - G K Publications Private Limited8,850,000- G K Publications Private Limited13,714,500- C K Publications Private Limited13,714,500- C K Publications Private Limited22,027,339 15. Loans balances given adjusted/written off CL Higher Education Infrastructure and Services Limited335,810 15. Loans and advances written off - Kestone Asia Educational Hub Pte. Ltd. (formally known as Career Launcher Asia Educational Hub Pte. Ltd.)335,810(formally known as Career Launcher Asia Educational Hub Pte. Ltd.)335,810 16. Repayment of Ioan taken - Career Launcher Educational Hub Pte. Ltd.)335,810 17. Purchase of assets from related party - Career Launcher Educational Hub Pte. Ltd.)2,400,000 17. Purchase of assets from related party - Career Launcher Educational Hub Pte. Limited2,400,000 17. Purchase of investment to related party - Kestone Integrated Marketing Services Private Limited2,400,000 19. Purchase of investment to subsidiaries from others - Career Luncher Education Infrastructure and Services Limited1,072,777,393 19. Purchase of investment in subsidiaries from others - Care Publications Private Limited1,072,777,393 | | | |
| 14. Repayment of loan given 5, betweet 15. Kepsyment of loan given 8,850,000 13,714,500 11,500,000 1. Media Private Limited 22,027,339 15. Loans balances given adjusted/written off 22,027,339 15. Loans balances given adjusted/written off 325,810 1. Kestone Asia Educational Hub Pte. Ltd. 325,810 (formally known as Career Launcher Asia Educational Hub Pte. Ltd) 325,810 1. Restone Asia Educational Hub Pte. Ltd. 325,810 1. Restone Integrated Market Employee Welfare Society 890,000 7. Purchase of assets from related party 890,000 . Content purchased 2,400,000 . Intellectual property rights 2,400,000 . Intellectual property rights 665,692 | | | |
| - G K Publications Private Limited8,850,00013,714,500- C. Media Private Limited11,500,00011,500,000- Career Launcher Education Infrastructure and Services Limited22,027,33915,874,555 15. Loans balances given adjusted/written off - Loans and advances written off325,810325,810- Kestone Asia Educational Hub Pte. Ltd. (formally known as Career Launcher Education Hub Pte. Ltd.)325,8101,284,324- Loans and advances adjusted325,8101,284,3241,284,324- Career Launcher Employee Welfare Society325,8101,284,3241,284,324- Career Launcher Employee Welfare Society325,8101,284,3241,284,324- Content purchased2,400,0002,400,0002,400,0002,400,000- Intellectual property rights2,400,0002,400,0002,400,0002,606,142- Sestone Integrated Marketing Services Private Limited2,606,1422,606,1422,606,142- Sestore Integrated Marketing Services Private Limited1,072,777,393-655,692- G K Publications Private Limited1,072,777,39334,413,282 | - G K Publications Private Limited | - | 5,000,000 |
| CL Media Private Limited11,500,0001.1.1.1.1.1.1.1.1.1.1.1.1.1.1.1.1.1.1. | 14. <u>Repayment of loan given</u> | | |
| - Career Launcher Education Infrastructure and Services Limited22,027,3392,160,05515. Loans balances given adjusted/written off CL. Higher Education Services Private Limited325,810325,810- Loans and advances written off - Kestone Asia Educational Hub Pte. Ltd. (formally known as Career Launcher Asia Educational Hub Pte. Ltd.)325,810325,810- Loans and advances written off - Kestone Asia Educational Hub Pte. Ltd. (formally known as Career Launcher Asia Educational Hub Pte. Ltd.)325,8101,284,324- Loans and advances adjusted1,284,3241,284,3241,284,324- Career Launcher Employee Welfare Society890,000890,0007. Purchase of assets from related party - Cuncent purchased - intellectual property rights2,400,0003,400,00018. Sale of investment to related party - Kestone Integrated Marketing Services Private Limited - Career Launcher Education Infrastructure and Services Limited - Career Launcher Education Infrastructure and Services Limited - Career Launcher Education Infrastructure and Services Limited1,072,777,39319. Purchase of investment to related party - Career Launcher Education Infrastructure and Services Limited - Career Launcher Education Infrastructure and Services Limited1,072,777,39319. Purchase of investment to insubsidiaries from others - Career Launcher Education Infrastructure and Services Limited1,072,777,393- Career Launcher Education Infrastructure and Services Limited1,072,777,393- Career Launcher Education Infrastructure and Services Limited3,04,413,282 | - G K Publications Private Limited | | 13,714,500 |
| 15. Loans balances given adjusted/written off 325,810 15,87,359 15. Loans and advances written off 325,810 325,810 1. Kestone Asia Educational Hub Pte. Ltd. 325,810 1,284,324 (formally known as Career Launcher Asia Educational Hub Pte. Ltd) 325,810 1,284,324 1. Loans and advances adjusted 1,284,324 1,284,324 1. Restone Asia Educational Hub Pte. Ltd) 325,810 1,284,324 1. Restone Asia Educational Hub Pte. Ltd) 325,810 1,284,324 1. Restone Asia Educational Hub Pte. Ltd) 325,810 1,284,324 1. Restone Asia Educational Hub Pte. Ltd) 325,810 1,284,324 1. Restone Satis from related party 890,000 890,000 2. Adon,000 2,400,000 2,400,000 2. Adon,000 2,400,000 2,400,000 2. Adon,000 2,400,000 2,400,000 1. Intellectual property rights 2,400,000 2,400,000 1. Sale of investment to related party 665,692 665,692 19. Purchase of investment to subsidiaries from others 1,072,777,393 665,692 19. Purchase of investment Limited 3,4413,282 3,4413,282 <td></td> <td></td> <td>-</td> | | | - |
| 15. Loans balances given adjusted/written off 31000000000000000000000000000000000000 | - Career Launcher Education Infrastructure and Services Limited | | |
| CL Higher Education Services Private Limited 325,810 - Loans and advances written off 325,810 - Kestone Asia Educational Hub Pte. Ltd. 1,284,324 (formally known as Career Launcher Asia Educational Hub Pte. Ltd.) 325,810 - Loans and advances adjusted 1,284,324 16. Repayment of loan taken 325,810 - Career Launcher Employee Welfare Society 890,000 17. Purchase of assets from related party 2,400,000 CL Media Private Limited 2,400,000 - Content purchased 2,400,000 - Intellectual property rights 2,400,000 - Kestone Integrated Marketing Services Private Limited 665,692 - Career Launcher Education Infrastructure and Services Limited 1,072,777,393 - Career Launcher Education Infrastructure and Services Limited 3,072,777,393 | | 4210//1009 | 15,0/4,555 |
| Loans and advances written off325,810Kestorne Asia Educational Hub Pte. Ltd. (formally known as Career Launcher Asia Educational Hub Pte. Ltd)1,284,324Loans and advances adjusted1,284,324Loans and advances adjusted1,284,324i6. Repayment of loan taken - Career Launcher Employee Welfare Society890,0007. Purchase of assets from related party CL. Media Private Limited2,400,000- Ontent purchased2,400,000- Intellectual property rights2,400,00018. Sale of investment to related party - Kestone Integrated Marketing Services Private Limited665,69219. Purchase of investment in subsidiaries from others - Career Launcher Education Infrastructure and Services Limited1,072,777,393- G K Publications Private Limited34,413,282 | | | |
| · Kestone Asia Educational Hub Pte. Ltd. (formally known as Career Launcher Asia Educational Hub Pte. Ltd)· Loans and advances adjusted· 1,284,324 325,810• Loans and advances adjusted1,284,324 325,8101,284,324 325,8101,284,324 325,810• G. Repayment of loan taken - Career Launcher Employee Welfare Society890,000890,000• Career Launcher Employee Welfare Society2,400,000 406,1422,400,000 406,142• C. Media Private Limited - Content purchased - Intellectual property rights2,400,000 406,1422,400,000 406,142• I8. Sale of investment to related party - Kestone Integrated Marketing Services Private Limited - Career Launcher Education Infrastructure and Services Limited1,072,777,393 34,413,282 | | 225 810 | |
| (formally known as Career Launcher Asia Educational Hub Pte. Ltd). Loans and advances adjusted1,284,324• Loans and advances adjusted325,8101,284,32416. Repayment of loan taken - Career Launcher Employee Welfare Society890,00017. Purchase of assets from related party CL Media Private Limited - Content purchased2,400,000- Content purchased - Intellectual property rights2,400,00018. Sale of investment to related party - Kestone Integrated Marketing Services Private Limited - Career Launcher Education Infrastructure and Services Limited1,072,777,393• Career Launcher Education Infrastructure and Services Limited - Career Launcher Education Private Limited1,072,777,393• Career Launcher Education Infrastructure and Services Limited - Career Launcher Education Private Limited1,072,777,393• Career Launcher Education Private Limited - Career Launcher Education Private Limited34,413,282 | | 525,010 | - |
| 16. Repayment of loan taken - Career Launcher Employee Welfare Society325,8101,284,32416. Repayment of loan taken - Career Launcher Employee Welfare Society890,000890,00017. Purchase of assets from related party CL Media Private Limited - Content purchased - Intellectual property rights2,400,0002,400,0002.100,000 - Intellectual property rights2,400,0002,400,0002,400,00018. Sale of investment to related party - Kestone Integrated Marketing Services Private Limited665,692665,69219. Purchase of investment in subsidiaries from others - Career Launcher Education Infrastructure and Services Limited1,072,777,393665,69234,413,28234,413,28234,413,28234,413,282 | | | |
| 16. Repayment of loan taken 890,000 17. Purchase of assets from related party 2,400,000 CL Media Private Limited 2,400,000 -Content purchased 2,400,000 -Intellectual property rights 2,400,000 18. Sale of investment to related party 665,692 - Kestone Integrated Marketing Services Private Limited 1,072,777,393 - Career Launcher Education Infrastructure and Services Limited 34,413,282 | - Loans and advances adjusted | - | 1,284,324 |
| - Career Launcher Employee Welfare Society- 890,00017. Purchase of assets from related party CL Media Private Limited -Content purchased -Intellectual property rights2,400,000 2,400,000 2,400,000 2,806,14218. Sale of investment to related party - Kestone Integrated Marketing Services Private Limited - Career Launcher Education Infrastructure and Services Limited1,072,777,393 34,413,282 | | 325,810 | 1,284,324 |
| - Career Launcher Employee Welfare Society- 890,00017. Purchase of assets from related party CL Media Private Limited -Content purchased -Intellectual property rights2,400,000 2,400,000 2,400,000 2,806,14218. Sale of investment to related party - Kestone Integrated Marketing Services Private Limited - Career Launcher Education Infrastructure and Services Limited665,692 34,413,282 | 16. <u>Repayment of loan taken</u> | | |
| CL Media Private Limited 2,400,000 2,400,000 -Content purchased 2,400,000 406,142 -Intellectual property rights 2,400,000 2,806,142 18. Sale of investment to related party - Kestone Integrated Marketing Services Private Limited 665,692 19. Purchase of investment in subsidiaries from others 1,072,777,393 - 65,692 - Career Launcher Education Infrastructure and Services Limited 34,413,282 | | - | 890,000 |
| CL Media Private Limited 2,400,000 2,400,000 -Content purchased 2,400,000 406,142 -Intellectual property rights 2,400,000 2,806,142 18. Sale of investment to related party - Kestone Integrated Marketing Services Private Limited 665,692 19. Purchase of investment in subsidiaries from others 1,072,777,393 - 65,692 - Career Launcher Education Infrastructure and Services Limited 34,413,282 | | | |
| -Content purchased2,400,0002,400,000-Intellectual property rights406,142 18. Sale of investment to related party2,400,000- Kestone Integrated Marketing Services Private Limited665,692 19. Purchase of investment in subsidiaries from others1,072,777,393- C areer Launcher Education Infrastructure and Services Limited1,072,777,393- G K Publications Private Limited34,413,282 | | | |
| -Intellectual property rights406,142-Intellectual property rights2,400,0002,806,14218. Sale of investment to related party - Kestone Integrated Marketing Services Private Limited665,69219. Purchase of investment in subsidiaries from others - Career Launcher Education Infrastructure and Services Limited1,072,777,393- G K Publications Private Limited34,413,282 | | 2,400,000 | 2 400 000 |
| 2,400,0002,806,14218. Sale of investment to related party - Kestone Integrated Marketing Services Private Limited665,69219. Purchase of investment in subsidiaries from others - Career Launcher Education Infrastructure and Services Limited1,072,777,393- G K Publications Private Limited34,413,282 | | - | |
| - Kestone Integrated Marketing Services Private Limited 665,692 - 19. Purchase of investment in subsidiaries from others - Career Launcher Education Infrastructure and Services Limited 1,072,777,393 - G K Publications Private Limited 34,413,282 | | 2,400,000 | |
| - Kestone Integrated Marketing Services Private Limited 665,692 - 19. Purchase of investment in subsidiaries from others - Career Launcher Education Infrastructure and Services Limited 1,072,777,393 - G K Publications Private Limited 34,413,282 | | | |
| 19. Purchase of investment in subsidiaries from others - - - Career Launcher Education Infrastructure and Services Limited 1,072,777,393 - - G K Publications Private Limited 34,413,282 | | | |
| - Career Launcher Education Infrastructure and Services Limited 1,072,777,393 - - G K Publications Private Limited 34,413,282 | - Kestone Integrated Marketing Services Private Limited | - | 665,692 |
| - Career Launcher Education Infrastructure and Services Limited 1,072,777,393 - - G K Publications Private Limited 34,413,282 | | | - |
| - Career Launcher Education Infrastructure and Services Limited 1,072,777,393 - G K Publications Private Limited 34,413,282 | 19. Purchase of investment in subsidiaries from others | | |
| | | 1,072,777,393 | - |
| 1,072,777,393 34,413,282 | - G K Publications Private Limited | - | 34,413,282 |
| | | 1,072,777,393 | 34,413,282 |



| C 1 | E de s | icate | 1.1 | 1 I |
|------------|--------|--------|--------|-----|
| | FOU | icate. | 1 1111 | пеа |
| | Luu | icate | | neu |

Notes to the Financial Statements for the year ended March 31, 2015

| Particulars | March 31, 2015 Amount in₹ | March 31, 2014 Amount in₹ |
|--|-------------------------------|---------------------------------|
| 20. <u>Exceptional expenses (Refer note 48)</u> Balances written- off/provided for of related parties balances: | | |
| i. Career Launcher Education Foundation - Loans and advances written off | | |
| - Loans and advances written on | - | 15,488,025 |
| (C) Balance outstanding with or from related parties as at: Particulars | March 31, 2015 | March 31, 2014 |
| 1. Long term loans and advances | Amountin₹ | Amount in₹ |
| - Career Launcher Employee Group Gratuity Trust | 24,859 | 24,859 |
| 2. <u>Trade receivable</u> - CL Media Private Limited | 6,921,218 | |
| | 0, j= .j= .0 | |
| 3. <u>Short-term loans and advances</u> a. Loans and advance to related parties | | |
| - Kestone Asia Educational Hub Pte. Ltd. (formally known as Career Launcher Asia Educational Hub Pte. Ltd)* | 7,956,186 | 8,296,325 |
| - Career Launcher Education Foundation - Nalanda Foundation | 52,892,571 24,763,851 | 52,337,571 |
| - CL Media Private Limited | 30,481,827 | |
| - GK Publications Private Limited - CL Higher Education Services Private Limited | 14,275,730 | 20,646,855 120,000 |
| tinduding restatoment of foreign exchange | 130,370,165 | 81,400,751 |
| *including restatement of foreign exchange | | |
| b. Receivables on account of transfer of fixed assets - Career Launcher Infrastructure Private Limited | 1,393,621 | 1,618,979 |
| c. Other dues from related parties | 1,393,621 | 1,618,979 |
| c. Other dues from related parties: - Career Launcher Education Infrastructure and Services Limited | 140,000 | 427,339 |
| - GK Publications Private Limited - Kestone Integrated Marketing Services Private Limited | 238,521 844,056 | 158,521 - |
| - CL Media Private Limited - Nalanda Foundation | 80,000 697,640 | - |
| | 2,000,217 | 585,860 |
| 4. Other current assets | | |
| - Career Launcher Education Infrastructure and Services Limited | 22,841,122 | - |
| 5.Provisions | | |
| a. Career Launcher Higher Education Services Private Limited - Provision for Impairment of investment | 65,760 | 65,760 |
| b. Kestone Asia Educational Hub Pte. Ltd. | | |
| - Provision for doubtful loans and advances | 1,404,371 1,404,371 | 1,404,371 |
| | יזכנדסדני | 1,404,371 |
| 6. <u>Trade payable</u> - CL Media Private Limited | 67,038,640 | 61,209,359 |
| - GK Publications Private Limited | 13,536,140 66,742,518 | 2,986,521 |
| - Kestone Integrated Marketing Services Private Limited | 147,317,298 | 34,388,865 98,584,745 |
| 7. Other current liabilities | | |
| a. Payable for expenses - CL Media Private Limited | 11,192,840 | 272,748 |
| | 11,192,840 | 272,748 |



CL Educate Limited

Notes to the Financial Statements for the year ended March 31, 2015

| Particulars | March 31, 2015 Amount in₹ | March 31, 2014 Amount in₹ |
|---|---|------------------------------|
| b. Payable for Fixed assets | | |
| - Kestone Integrated Marketing Services Private Limited | 1,010,991 | - |
| | | |
| c. Employee related payables | | |
| - Mr.Gautam Puri | 2,766,569 | 513,792 |
| - Mr. Satya Narayanan R | 2,766,569 | 513,792 |
| - Mr. Nikhil Mahajan | 2,756,491 | 511,512 |
| | 8,289,629 | 1,539,096 |
| | 0,20,9,029 | 1,553,030 |
| 8. <u>Guarantees given on behalf of (Refer note 35</u>): | | |
| Kestone Integrated Marketing Services Private Limited | 75,000,000 | 75 000 000 |
| (Guarantee to bank for loan taken by the Company) | 75,000,000 | 75,000,000 |
| | | |
| CL Media Private Limited | - | 25,000,000 |
| (Guarantee to bank for loan taken by the Company) | | |
| Career Launcher Infrastructure Private Limited | 280,000,000 | 280,000,000 |
| (Guarantee to bank for loan taken by the Company) | | |
| Total | 355,000,000 | 380,000,000 |
| | ,,,,,,,,,,,,,,,,,,,,,,,,,,,,,,,,,,,,,,, | 380,000,000 |
| 9. Guarantees given to Company: | | |
| Bilakes Consulting Private Limited | 45,758,320 | 45,758,320 |
| | 4,5,7,50,520 | 45,750,520 |
| (Guarantee against loans given to Career Launcher Education Foundation) | | |
| Total | 45,758,320 | 45,758,320 |
| 47. Exceptional expenses | | |
| Particulars | | |
| | March 31, 2015 | March 31, 2014 |
| | Amount in₹ | Amount in₹ |
| Balances written off of related party balances | Anountin | Announting |
| i. Career Launcher Education Foundation (Refer footnote) | | |
| - Loans and advances written off | | 15,488,025 |
| | | 15,488,025 |
| | - | 15,400,025 |

Footnote:

In the previous year, the Company had written off balances due in the nature of short terms loans and advances ('referred as balances') recoverable from Career Launcher Education Foundation, enterprise in which key management personnel and their relatives are able to exercise significant influence, as the loans and advances are considered unrecoverable on account of inability of Career Launcher Education Foundation to repay such amounts.

48. In the financial year 2009-10, the Company had given a franchisee to Ms Monica Oli in the name of Comprehensive Education and IT Training Institute to provide test preparation services in Dubai (UAE). In the financial year 2012-13, the Company had terminated the franchise agreement on account of non-recovery of fees collected by the franchisee from students. At the time of the cancellation of agreement the total amount of receivables from and payable to Ms Monica Oli in the name of Comprehensive Education and IT Training Institute were AED 1,019,842 (₹ 15,088,052) and AED 261,318 (₹ 3,866,069) respectively. The details of the amount recoverable are as follows:

1. An amount of AED 625,775 on account of short deposit of fee collected by Monica Oli in the name of the Company from the students;

2. An amount of AED 1,392,200 on account of fee collected by Monika Oli against the installment due as on January 31, 2013 and not deposited in the bank account of the Company.

3. An amount of AED 18,120 on account of settlement of wage account and cancellation of visa of Mr. Yogeshwar Singh Batyal by the Company;

4. An amount of AED 4,300 on account of payment of outstanding dues of bill in respect of communication expenses of Mr. Akhilesh Jha, an employee and erstwhile center manager of Dubai office of the Company.

In the previous year, the Company had adjusted/squared off traded receivables of AED 261,318 (\mathfrak{F} 3,866,069) against the amounts payable to AED 261,318 (\mathfrak{F} 3,866,069) on account of its share in the books of account.

In the previous year, the Company had initiated legal actions against Monica Oli to recover the said amounts. The Company had sent legal notice dated November 6, 2013 to Monica Oli asking her to pay the following amounts to the Company.

1) An amount of AED 2,040,395 as mentioned above;

2) An amount of AED 50,000 on account of losses suffered by the Company due to non-communication by Monika Oli regarding termination of agreement;

3) An amount of AED 1,000,000 on account of damages for starting a same/similar business in violation of terms of the agreement and unauthorizedly using data/information, manuals etc. pertaining to the Company;

The Company had preferred arbitration in the matter and the Hon'ble Arbitrator had issued notices to parties for appearance.

During the year, on March 16, 2015 the Hon'ble Arbritrator has passed an award amounting AED 2,063,267 (equivalent to ₹ 35,137,437) in favour of the Company.



CL Educate Limited Notes to the Financial Statements for the year ended March 31, 2015

49. The Company is in the process of conducting a Transfer Pricing Study for the financial year 2014-15 using the services of an independent chartered accountant for Specified Domestic Transactions ('SDT') with its associated parties domiciled in India as stipulated in Section 92BA of the Income Tax Act, 1961, applicable in India, to determine whether such SDT with associated parties in India are being undertaken at "arm's length basis".

The management is of the opinion that all transactions with associated enterprises are undertaken at negotiated contracted prices on usual commercial terms and are at arms' length, and there will not be any impact on the financial statements as a consequence of the legislation.

50. The Company has filed legal cases against its debtors for recovery of outstanding receivables amounting Rs. 13,172,289. The company is of the view that all such balances are fully recoverable and no provision is required. Further, the Company has also filed cases against certain parties for recovery of damages amounting Rs. 52,038,864 arising from fraudulent use of company's brand name, violation of terms and conditions of employment etc. The Company is hopeful of favorable outcome of such cases. However, the amount likely to be realized on settlement of such cases is currently not ascertainable realistically. The Company does not expect any adverse impact on the financial position as a consequence of these legal cases. The Company has recorded all expenses pertaining to legal & professional charges in respect of all such cases.

51. The Company has reclassified/regrouped previous year figures where necessary to conform to the current year's classification.

As per our report of even date For **Haribhakti & Co. LLP** Chartered Accountants ICAI Firm Registration No.:103523W

Sd/-**Raj Kumar Agarwal** Partner ICAI Membership No.:074715

Place: New Delhi Date : June 23, 2015 For and on behalf of Board of Directors of **CL Educate Limited**

Sd/-Gautam Puri Managing Director DIN: 00033548

Place: New Delhi Date : June 23, 2015 Sd/-Nikhil Mahajan Director & CFO DIN: 00033404 Sd/-Rachna Sharma Company Secretary ICSI M. No.: A17780

CL Educate Financials - Consolidated

Independent Auditor's Report

To the Members of CL Educate Limited Report on the Consolidated Financial Statements

We have audited the accompanying consolidated financial statements of CL Educate Limited (hereinafter referred to as "the Holding Company") and its subsidiaries (the Holding Company and its subsidiaries together referred to as "the Group") comprising of the Consolidated Balance Sheet as at March 31, 2015, the Consolidated Statement of Profit and Loss and the Consolidated Cash Flow Statement for the year then ended, and a summary of the significant accounting policies and other explanatory information (hereinafter referred to as "the Consolidated Financial Statements").

Management's Responsibility for the Consolidated Financial Statements

The Holding Company's Board of Directors is responsible for the preparation of these consolidated financial statements in terms of the requirements of the Companies Act, 2013 (hereinafter referred to as "the Act") that give a true and fair view of the consolidated financial position, consolidated financial performance and consolidated cash flows of the Group in accordance with the accounting principles generally accepted in India, including the Accounting Standards specified under Section 133 of the Act, read with Rule 7 of the Companies (Accounts) Rules, 2014. The respective Board of Directors of the companies included in the Group are responsible for maintenance of adequate accounting records in accordance with the provisions of the Act for safeguarding the assets of the Group and for preventing and detecting frauds and other irregularities; the selection and application of appropriate accounting policies; making judgments and estimates that are reasonable and prudent; and design, implementation and maintenance of adequate internal financial controls, that were operating effectively for ensuring the accuracy and completeness of the accounting records, relevant to the preparation and presentation of the financial statements that give a true and fair view and are free from material misstatement, whether due to fraud or error, which have been used for the purpose of preparation of the consolidated financial statements by the Directors of the Holding Company, as aforesaid.

Auditors' Responsibility

Our responsibility is to express an opinion on these consolidated financial statements based on our audit. While conducting the audit, we have taken into account the provisions of the Act, the accounting and auditing standards and matters which are required to be included in the audit report under the provisions of the Act and the Rules made thereunder.

We conducted our audit in accordance with the Standards on Auditing specified under Section 143(10) of the Act. Those Standards require that we comply with ethical requirements and plan and perform the audit to obtain reasonable assurance about whether the consolidated financial statements are free from material misstatement.

An audit involves performing procedures to obtain audit evidence about the amounts and disclosures in the consolidated financial statements. The procedures selected depend on the auditor's judgment, including the assessment of the risks of material misstatement of the consolidated financial statements, whether due to fraud or error. In making those risk assessments, the auditor considers internal financial control relevant to the Holding Company's preparation of the consolidated financial statements that give a true and fair view in order to design audit procedures that are appropriate in the circumstances, but not for the purpose of expressing an opinion on whether the Holding Company has an adequate internal financial controls system over financial reporting in place and the operating effectiveness of such controls. An audit also includes evaluating the appropriateness of accounting policies used and the reasonableness of the accounting estimates made by the Holding Company's Board of Directors, as well as evaluating the overall presentation of the consolidated financial statements.



We believe that the audit evidence obtained by us is sufficient and appropriate to provide a basis for our audit opinion on the consolidated financial statements.

Opinion

In our opinion and to the best of our information and according to the explanations given to us, the aforesaid consolidated financial statements give the information required by the Act in the manner so required and give a true and fair view in conformity with the accounting principles generally accepted in India, of the consolidated state of affairs of the Group as at March 31, 2015, their consolidated profit and their consolidated cash flows for the year ended on that date.

Other Matter

(a) We did not audit the financial statements of 1 subsidiary whose financial statements reflects total assets of ₹ 190,971 as at March 31, 2015, total revenues of ₹ Nil and net cash outflows amounting to ₹ 65,762 for the year ended

on that date, as considered in the consolidated financial statements. These financial statements are unaudited and have been furnished to us by the Management and our opinion on the consolidated financial statements, in so far as it relates to the amounts and disclosures included in respect of this subsidiary and our report in terms of sub-sections (3) and (11) of Section 143 of the Act, in so far as it relates to the aforesaid subsidiary is based solely on such unaudited financial statements. In our opinion and according to the information and explanations given to us by the

Our opinion on the consolidated financial statements and our report on the Other Legal and Regulatory Requirements below, is not modified in respect of the above matter with respect to our reliance on the financial statements certified by the management.

Report on Other Legal and Regulatory Requirements

(1) As required by the Companies (Auditors' Report) Order, 2015 ("the Order") issued by the Central Government of India in terms of sub-section (11) of Section 143 of the Act, based on the comments in the auditor's report of the Holding Company and subsidiary companies, we give in the Annexure, a statement on the matters specified in paragraphs 3 and 4 of the Order, to the extent applicable.

(2) As required by Section 143(3) of the Act, we report, to the extent applicable, that:

a. We have sought and obtained all the information and explanations which to the best of our knowledge and belief were necessary for the purposes of our audit of the aforesaid consolidated financial statements;

b. In our opinion, proper books of account as required by law relating to preparation of the aforesaid consolidated financial statements have been kept by the Company so far as it appears from our examination of those books;

c. The Consolidated Balance Sheet, the Consolidated Statement of Profit and Loss and the Consolidated Cash Flow Statement dealt with by this Report are in agreement with the relevant books of account maintained for the purpose of preparation of the consolidated financial statements;

d. In our opinion, the aforesaid consolidated financial statements comply with the Accounting Standards specified under Section 133 of the Act read with Rule 7 of the Companies (Accounts) Rules, 2014;



e. On the basis of written representations received from the directors of the Holding Company as on March 31, 2015 taken on record by the Board of Directors of the Holding Company and the reports of the statutory auditors of its subsidiaries companies, none of the directors of the Group companies is disqualified as on March 31, 2015 from being appointed as a director in terms of Section 164 (2) of the Act;

f. With respect to the other matters to be included in the Auditor's Report in accordance with Rule 11 of the Companies (Audit and Auditors) Rules, 2014, in our opinion and to the best of our information and according to the explanations given to us:

(i) The consolidated financial statements disclose the impact of pending litigations on the consolidated financial position of the Group – Refer Note 33 to the financial statements in respect of contingent liabilities and Note 52 in respect of other pending litigations;

(ii) The Group did not have any long term contract including derivative contract hence, the question of any material foreseeable losses does not arise;

(iii) There were no amounts which were required to be transferred to the Investor Education and Protection Fund by the Holding Company and its subsidiaries companies incorporated in India.

For **Haribhakti & Co. LLP** Chartered Accountants ICAI Firm Registration No.103523W

Sd/-**Raj Kumar Agarwal** Partner Membership No. 074715

Date: June 23, 2015 Place: New Delhi



Annexure to Independent Auditors' Report

[Referred to in paragraph 1 under 'Report on Other Legal and Regulatory Requirements' in the Independent Auditors' Report of even date to the members of CL Educate Limited on the consolidated financial statements for the year ended March 31, 2015]

(i) (a) The Group has maintained proper records showing full particulars, including quantitative details and situation of fixed assets.

(b) During the year, the fixed assets of the Group have been physically verified by the management of the respective entities and as informed, no material discrepancies were noticed on such verification. In our opinion, the frequency of verification is reasonable having regard to the size of the Group and the nature of its assets.

(ii) (a) The inventory of the Group, including inventory lying with third parties, has been physically verified by the management of the respective entities during the year. In our opinion, the frequency of verification is reasonable.

(b) The procedures of physical verification of inventory followed by the management of the Group are reasonable and adequate in relation to their size and the nature of its business.

(c) The Group is maintaining proper records of inventory. As informed, discrepancies noticed in physical verification during the year have been properly dealt with in the books of account.

(iii) (a)The Company and its subsidiary have granted unsecured interest free loan to one party and unsecured loan to one party covered in the register maintained under Section 189 of the Act. In our opinion and according to the information and explanations given by the management of Group, the rates of interest, wherever charged, are not, *prima facie*, prejudicial to the interest of the respective loan granting entities. However, other terms and conditions related to loans granted to the parties are, *prima facie*, prejudicial to the interest of the respective loan granting entities.

(b) In respect of the aforesaid loans, there is no overdue amount in excess of ₹ 100,000 in respect of loans granted to companies, firms or other parties listed in the register maintained under section 189 of the Act.

(iv) In our opinion and according to the information and explanations given by the management of the Group, there exists an adequate internal control system commensurate with the size of the Group and the nature of its business for the purchase of inventory and fixed assets and for the sale of goods and services except for event management services wherein the internal control system needs to be strengthened to be commensurate with the size of the Group and the nature of its business.

During the course of our audit, except for continuing failure to correct major weakness in internal control system of the Group with regard to the sale of services related to event management, we have not observed any continuing failure to correct major weaknesses in internal control system of the Group.

(v) In our opinion and according to the information and explanations given by the management of the Group, the respective entities have not accepted any deposits from the public within the provisions of Sections 73 to 76 of the Act and the rules framed there under.



- (vi) We have broadly reviewed the books of account maintained by the Group in respect of business activities where the maintenance of cost records has been specified by the Central Government under sub-section (1) of Section 148 of the Act and the rules framed there under and we are of the opinion that *prima facie*, the prescribed accounts and records have been made and maintained. We have not, however, made a detailed examination of the records with a view to determine whether they are accurate or complete.
- (vii) (a) The Group is generally regular in depositing with appropriate authorities, undisputed statutory dues including provident fund, employees' state insurance, income tax, sales tax, wealth tax, service tax, value added tax, customs duty, excise duty, cess and any other material statutory dues applicable to it.

According to the information and explanations given by the management of Group, undisputed dues in respect of provident fund, employees' state insurance, income tax, sales tax, wealth tax, service tax, value added tax, customs duty, excise duty, cess and any other material statutory dues applicable to it, which were outstanding, at the yearend for a period of more than six months from the date they became payable are as follows:

| Name | Nature | Amount | Period to which | Due Date | Date | |
|----------------|-------------|----------------|--------------------|---------------|--------------|--|
| of the statute | of the dues | ₹ | the amount relates | | of Payment | |
| | | | | | | |
| Income | Advance Tax | 15,100,122 | April 2014 to pte | mber 15, 2014 | Not yet paid | |
| Tax Act, 1961 | | September 2014 | | | | |

(b) According to the information and explanation given by the management of Group, the dues outstanding with respect to, income tax, sales tax, wealth tax, service tax, value added tax, customs duty, excise duty, cess and any other material statutory dues applicable to it, on account of any dispute, are as follows:

| Name of the statute | Nature of the dues | Amount including penalty (in₹) | Period to which the amount relates | Forum where dispute is pending |
|------------------------|-----------------------|--------------------------------------|--|--|
| Finance Act, 1994 | Service Tax | 120,711,412 | July 2003 to September 2008 | Central Excise and Service Tax Appellate Tribunal, New Delhi |
| Finance Act, 1994 | Service Tax | 7,372,308 | October 2008 to March 2009 | Central Excise and Service Tax Appellate Tribunal, New Delhi |
| Finance Act, 1994 | Service Tax | 10,664,476 | April 2009 to September 2009 | Central Excise and Service Tax Appellate Tribunal, New Delhi |
| Finance Act, 1994 | Service Tax | 71,756,945 | October 2009 to September 2010 | Central Excise and Service Tax Appellate Tribunal, New Delhi |
| Finance Act, 1994 | Service Tax | 16,635,768 | October 2010 to September 2011 | Commissioner of Service Tax (Appeals), New Delhi |
| Finance Act, 1994 | Service Tax | 12,553,238 | October 2011 to June 2012 | Commissioner of Service Tax (Appeals), New Delhi |



| Name of the statute | Nature of the dues | Amount including penalty (in ₹) | Period to which the amount relates | Forum where dispute is pending |
|-------------------------|---------------------------|--|--|--|
| Finance Act, 1994 | CENVAT credit Reversal | 4,648,826 | September 2004 to March 2007 | Central Excise and Service Tax Appellate Tribunal, New Delhi |
| Finance Act, 1994 | T credit reversal | 1,569,481 | tober 2007 to March 2008 | Commissioner of Service Tax (Appeals), New Delhi |
| Finance Act, 1994 | T credit reversal | 40,097,178 | April 2008 to March 2012 | Commissioner of Service Tax (Appeals), New Delhi |
| Income Tax Act, 1961 | Tax deducted at Source | 35,557,912 | FY 2002-03 to FY 2005-06 | Income Tax Appellate Tribunal, New Delhi |
| Income Tax Act, 1961 | Tax deducted at Source | 27,330,519 | FY 2006-07 to 2008-09 | Income Tax Appellate Tribunal, New Delhi |
| Income Tax Act, 1961 | Tax deducted at Source | 38,064,894 | FY 2009-10 | Income Tax Appellate Tribunal, New Delhi |
| Income Tax Act, 1961 | Tax deducted at Source | 15,716,776 | FY 2010-11 | Commissioner of Income Tax (Appeals), New Delhi |
| Income Tax Act, 1961 | Tax deducted at Source | 87,668,910 | FY 2011-12 | Income Tax Appellate Tribunal, New Delhi |

(c) According to the information and explanations given by the management of Group, there were no amounts which were required to be transferred to the Investor Education and Protection Fund by the respective entities.

(viii) The Company and its subsidiaries except a subsidiary, Career Launcher Infrastructure Private Limited, does not have accumulated losses at the end of the financial year nor has incurred cash losses in the current and immediately preceding financial year.

In our opinion, in case of Career Launcher Infrastructure Private Limited accumulated losses at the end of the financial year are less than fifty percent of its net worth. Further the Subsidiary has incurred cash losses during the financial year covered by our audit and in the immediately preceding financial year.

- (ix) According to the information and explanations given by the management of Group, the respective entities have not defaulted in repayment of dues to any bank or financial institutions. The Group has not issued any debentures.
- (x) According to the information and explanations given by the management of Group, the terms and conditions of the guarantees given by the respective entities, for loans taken by others from banks or financial institutions during the year are not, *prima facie*, prejudicial to the interest of the respective entities except in case of a subsidiary Career Launcher Education Infrastructure and Services Limited (CLEIS), where in our opinion, the terms and conditions of the guarantee amounting ₹ 15,000,000 given by such subsidiary for loan taken from bank by an entity over which Key Managerial Personnel have significant influence are prejudicial to the interests of CLEIS.
- (xi) According to the information and explanations given by the management of Group, the term loans have been applied for the purpose for which the loans were obtained.



(xii) During the course of examination of the books and records of the Group carried out in accordance with the generally accepted auditing practices in India, and according to the information and explanations given, we have neither come across any instance of fraud on or by the respective entities, noticed or reported during the year, nor have we been informed of any such instance by the management of the respective entities.

For **Haribhakti & Co. LLP** Chartered Accountants ICAI Firm Registration No.103523W

Sd/-**Raj Kumar Agarwal** Partner Membership No. 074715

Date: June 23, 2015 Place: New Delhi

| CL Educate Limited | | | |
|---|----------|----------------|----------------|
| Consolidated Balance Sheet as at March 31, 2015 | | | |
| | | | |
| Particulars | Notes | March 31, 2015 | March 31, 2014 |
| | | Amount in₹ | Amount in₹ |
| EQUITY AND LIABILITIES | | | |
| Shareholders' funds | | | |
| Share capital | 3 | 116,451,550 | 99,178,100 |
| Reserves and surplus | 4 | 1,961,581,733 | 1,388,292,681 |
| | | 2,078,033,283 | 1,487,470,781 |
| | | | |
| Share application money pending allotment | 5 | - | 13,856,563 |
| | | | |
| Minority interest | | 13,621,171 | 285,596,657 |
| N | | | |
| Non-current liabilities | <i>.</i> | | <i>,</i> |
| Long-term borrowings | 6 | 249,000,209 | 235,016,513 |
| Deferred tax liabilities (net) | 7 | 18,548,855 | 23,302,806 |
| Other long-term liabilities | 8 | 2,590,000 | 1,190,000 |
| Long-term provisions | 9 | 29,067,346 | 20,392,171 |
| | | 299,206,410 | 279,901,490 |
| Current liabilities | | 0 | 0 |
| Short-term borrowings | 10 | 309,428,079 | 340,803,493 |
| Trade payables | 11 | 200,181,872 | 169,853,087 |
| Other current liabilities | 12 | 478,073,482 | 405,137,070 |
| Short-term provisions | 9 | 25,030,548 | 25,677,560 |
| | | 1,012,713,981 | 941,471,210 |
| Total | | 3,403,574,845 | 3,008,296,701 |

ASSETS

Non-current assets

During the year, pursuant to Share Subscription and Amendment Agreement dated August 12, 2014 between the Company, individual promoters and a shareholder GPE (India) Limited, Mauritius the Company has issued 467,293 equity shares of Rs. 10 each at a price of Rs. 590 per share to GPE (India) Limited, Mauritius in two tranches of 230,000 equity shares and 237,293 equity shares on September 05, 2014 and September 16, 2014 respectively.

| -Tangible assets | 13 | 781,526,763 | 755,866,264 |
|--|----|---------------|---------------|
| During the year, pursuant to the Share Subscription Agreement date | 14 | 126,246,290 | 110,247,787 |
| -Capital work-in-progress | 46 | 6,312,785 | 6,312,785 |
| Goodwill on consolidation | 45 | 195,959,853 | 195,959,853 |
| Non-current investments | 15 | 16,998,932 | 17,205,810 |
| Deferred tax assets (net) | 7 | 3,279,534 | 1,600,942 |
| Long-term loans and advances | 16 | 214,146,518 | 207,233,270 |
| Other non-current assets | 17 | 114,798,505 | 132,430,427 |
| | | 1,459,269,180 | 1,426,857,138 |



| CL Educate Limited Consolidated Balance Sheet as at March 31, 2015 | | | |
|---|-------|------------------------------|------------------------------|
| Particulars | Notes | March 31, 2015 Amount in₹ | March 31, 2014 Amount in₹ |
| | | | |
| Current assets | | | |
| Inventories Trade | 18 | 88,147,827 | 105,716,848 |
| receivables | 19 | 865,998,275 | 647,638,239 |
| Cash and bank balances | 20 | 193,566,063 | 114,021,313 |
| Short-term loans and advances | 16 | 630,639,917 | 561,944,656 |
| Other current assets | 21 | 165,953,583 | 152,118,507 |
| | | 1,944,305,665 | 1,581,439,563 |
| | | 3,403,574,845 | 3,008,296,701 |
| Summary of significant accounting policies | 2 | | |

The accompanying notes are an integral part of the Consolidated Financial Statements.

As per our report of even date

CL Educato Limit

For **Haribhakti & Co. LLP** Chartered Accountants ICAI Firm Registration No.:103523W

Sd/-**Raj Kumar Agarwal** Partner Membership No.:074715

Place: New Delhi Date : June 23, 2015 For and on behalf of the Board of Directors of **CL Educate Limited**

Sd/-Gautam Puri Managing Director DIN: 00033548

Vivek Garg Senior Vice-President-Finance

Place: New Delhi Date : June 23, 2015 Sd/-Nikhil Mahajan Director and CFO DIN: 00033404

Rachna Sharma Company Secretary ICSI M. No.: A17780



| Consolidated Statement of Profit and Loss for the year ended March 3 | ,2013 | | |
|---|-------|-----------------------------|-----------------------------|
| Particulars | Notes | March 31, 2015 Amountin₹ | March 31, 2014 Amountin₹ |
| Income | | | |
| Revenue from operations | 22 | 2,736,216,862 | 2,186,847,135 |
| Otherincome | 23 | 95,231,199 | 89,694,660 |
| Total revenue (I) | | 2,831,448,061 | 2,276,541,795 |
| Expenses | | | |
| Cost of raw material and components consumed | 24A | 62,160,690 | 93,655,209 |
| Cost of services | 24B | 634,468,667 | 519,437,428 |
| Purchases of traded goods | 25 | 19,811,383 | 16,312,474 |
| Decrease/(increase) in inventories of finished goods, work-in-progress and traded goods | 26 | 23,433,778 | (39,909,280) |
| Employee benefit expenses | 27 | 749,693,992 | 686,573,553 |
| Finance costs | 28 | 93,568,132 | 89,710,517 |
| Depreciation and amortisation expense | 29 | 77,394,268 | 54,697,892 |
| Other expenses | 30 | 878,230,218 | 659,081,124 |
| Total expenses (II) | | 2,538,761,128 | 2,079,558,917 |
| Profit before exceptional items, prior period items, tax and minority interest (I - II) | | 292,686,933 | 196,982,878 |
| Exceptionalitems (net) | 47 | 22,841,122 | 13,258,993 |
| Profit before extraordinary items, prior period items, tax and minority interest | | 269,845,811 | 183,723,885 |
| Prior period expenses (net) | 31 | - | 1,898,506 |
| Profit before tax and minority interest | | 269,845,811 | 181,825,379 |
| Income tax expense: | | | |
| For current year: | | | |
| -Current tax | | 83,795,196 | 47,731,437 |
| -Minimum alternate tax ('MAT') credit | | (15,167,132) | (24,907,463) |
| -Deferred tax charge/(benefit) | | (8,131,708) | (675,095) |

During the year, pursuant to Share Subscription and Amendment Agreement dated August 12, 2014 between the Company, individual promoters and a shareholder GPE (India) Limited, Mauritius the Company has issued 467,293 equity shares of Rs. 10 each at a price of Rs. 590 per share to GPE (India) Limited, Mauritius in two tranches of 230,000 equity shares and 237,293 equity shares on September 05, 2014 and September 16, 2014 respectively.

| -Tax adjustment/expenses | (274,487) | 2,339,538 |
|---|-------------|-------------|
| Total tax expenses | 60,221,869 | 24,488,417 |
| Profit after tax before minority interest | 209,623,942 | 157,336,962 |
| Share of minority in (loss)/profit for the year | (221,572) | 9,339,771 |
| Profit after tax | 209,845,514 | 147,997,191 |



CLEducate Limited

| CL Educate Limited | | | |
|--|-------------------|----------------------------------|----------------------------------|
| Consolidated Statement of Profit and Loss for the year ende | ed March 31, 2015 | | |
| Particulars | Notes | March 31, 2015 Amountin₹ | March 31, 2014 Amountin₹ |
| Basic before exceptional expenses Basic after exceptional expenses Diluted before exceptional expenses Diluted after exceptional expenses | 32 | 21.73 19.60 21.40 19.30 | 17.12 15.71 16.59 15.22 |
| Summary of significant accounting policies | 2 | | |

The accompanying notes are an integral part of the Consolidated Financial Statements.

As per our report of even date

For **Haribhakti & Co. LLP** Chartered Accountants ICAI Firm Registration No.:103523W

Sd/-**Raj Kumar Agarwal** Partner Membership No.:074715

Place: New Delhi Date : June 23, 2015 For and on behalf of the Board of directors of **CLEducate Limited**

Sd/-Gautam Puri Managing Director DIN: 00033548

Vivek Garg SeniorVice-President-Finance

Place: New Delhi Date : June 23, 2015 Sd/-**Nikhil Mahajan** Director and CFO DIN:00033404

Rachna Sharma Company Secretary ICSI M. No.: A17780



| Consolidated (ash Flow Statement for the year ended March 3, 2015 Amount int March 3, 2015 Amount int March 3, 2015 Amount int A Cash flow from operating activities Net profit before tax and minority interest and after prior period items 269,845,811 18,825,379 Adjustments for: Depreciation and amortisation Depreciation and amortisation investment property 206,878 213,520 Depreciation and amortisation on investment property Interest expense 32,394,926 2,564,401 Loam processing charges 32,394,926 2,564,401 Interest income (62,844,766) (55,778,893) Dividend Paid 2,747 26,318 (Gain) on faid 1,156,942 675,652 Interest income 7,036,553 853,950 Transfer to employee stock option outstanding 7,036,553 853,950 Advances and deposits written off 67,723,932 47,107,803 Bad debts recovered (59,69,87) (58,09,687) (58,075,04) Lability no longer required written back (24,553,177) (18,090,9322) 10,705,655 Provision for doubtiff advances for toxotion 13,756,993 318,046,794 - Durbage requised writt | CL | Educate Limited | | |
|--|-----|--|--------------|---------------|
| A Cash flow from operating activities Net profit before tax and minority interest and after prior period itemsAmount int a 269,845,811Amount int a 18,825,379A Cash flow from operating activities net met properties269,845,81118,825,379Adjustments for: Depreciation and amortisation on investment property206,847313,502Depreciation and amortisation on investment property306,874313,502Depreciation and amortisation77,394,26864,402,444Loan processing charges (Gain) on fixed assets soid3,249,3262,564,401Interest expense (Gain) on fixed assets soid-(c43,993)Dividend Paid2,74725,218Gain) on fixed assets soid-(c43,993)Transfer to employee stock option outstanding Bad debts recovered(p50,588)(63,7594)Bad debts written off67,772,39347,470,7803Rent on investment properties Bad debts recovered(p50,588)(63,7594)Bad debts recovered(p50,588)(f3,95,589)Provision for obsolescence of inventory Exceptional non cash terms Advances written off13,25,593Advances written off22,841,122-Urrealised foreign exchange gain Other on current tasets(f3,4,56,649)Dur Operating profit before working capital changes(f4,6,704,533Advances and advances (f3,07,64,635)(f4,6,74,64)Dur Operating profit before working capital changes(f3,64,6794Dur Operating profit before working capital changes(f4,6,704,533Other current isabilities <br< th=""><th>Cor</th><th>nsolidated Cash Flow Statement for the year ended March 31, 2015</th><th></th><th></th></br<> | Cor | nsolidated Cash Flow Statement for the year ended March 31, 2015 | | |
| Net profit before tax and minority interest and after prior period items269,845,811181,825,379Adjustments for: Depreciation and amortisation Depreciation and amortisation Depreciation and amortisation Depreciation and amortisation Interest expense (62,844,4766)77,394,268 (84,992,42854,4697,892 (84,992,428Loam processing charges (Gain) on fixed assets sold (Gain) on outstanding (Gain) on fixed assets sold (Gain) on outstanding (Gain) on fixed assets sold (Gain) on fixed assets sold (Gain) on the data second exposition (Gain) on fixed assets sold (Gain) on fixed assets sold (Gain) on the data second exposition (Gain) on cash items: (Gain) on | | | | |
| ItemsAdjustments for: Depreciation and amortisation Depreciation and amortisation on investment property Depreciation and amortisation on investment property 266,87854,697,892 215,703Depreciation and amortisation on investment property Interest expense206,878213,750Depreciation and amortisation on investment property Interest expense3,294,92,43884,162,444Loan processing charges3,294,92,43884,162,444Loan processing charges3,244,9262,564,407Interest income(Gaily on fixed assets sold2,74726,318(Gaily on fixed assets written off1,158,942679,602Transfer to employee stock option outstanding7,068,95853,959Advances and deposits written off2,482,4402,183,448Bad debts written off(3,45,588)(0,37,750)Bad debts recovered(950,587)(607,504)Liability no longer required written back(2,4559,770)(16,809,332)Provision for doubtful advances Provision1,975,32981,087no longer required written back(2,4559,770)(1,528,993)Advances written off1,3,258,993(1,528,993)Provision for obsolescence of Inventory584,09494,445,907Dur Operating profit before working capital changes(2,84,17,04,416)(1,454,456,756)Dur Operating profit before working capital changes(4,45,704,523318,046,794Dur Adjustments for (Increase)/decrease in operating liabilities(3,807,661)(4,1674,416)Other current labilities(3,807,663)(4,1 | Α | | | |
| Adjustments for: Depreciation and amortisation77,394,263 206,87854,697,892 213,259Depreciation and amortisation on investment property206,878213,259Interest expense84,992,41884,162,444Loan processing charges3,294,9262,564,401Interest income(6,244,4766)(6,25,728,093)Officed Paid2,74726,318(Gain) on fixed assets sold-(243,993)Transfer to employee stock option outstanding7,016,855855,990Transfer to employee stock option outstanding7,016,855855,990Advances and deposits written off2,182,4402,182,440Bad debts written off6,77,22,93247,107,803Rent on investment properties(1,345,588)(293,750)Bad debts written off(2,553,377)(80,7504)Lability no longer required written back(2,553,327)(80,7504)Provision for doubtful advances Provision1,97,53,29851,087no longer required written back(2,553,347)(3,078,958)Provision for obstescence of inventory584,094-Exceptional non cash items:-13,258,693Advances written off-13,258,693- Expense on employee stock option (ESOP) scheme22,841,122 Unrealised foreign exchange gain(1,02,86,755)-Dur Operating profit before working capital changes(284,201,064)(154,265,038)Other current labilities1,23,28,693Other current labilities1,23,28,09 | | Net profit before tax and minority interest and after prior period | 269,845,811 | 181,825,379 |
| Depreciation and amortisation 77,394,868 \$4,697,892 Depreciation and amortisation on investment property 206,678 215,792 Interest expense 84,992,428 84,162,444 Loan processing charges 3,294,936 2,564,401 Interest income (62,844,766) (55,728,893) Dividend Paid 2,747 16,218 G(ain) on fixed assets sold - (243,992) Fixed assets written off 2,184,440 2,184,440 Bad debts written off 67,722,932 47,107,803 Rent on investment properties (1,345,588) (293,750) Bad debts written off (24,559,377) (16,90,90,322) Provision for doubtful advances Provision 1,975,3329 851,087 no longer required written back (24,559,377) (16,90,90,322) Provision for doubtful advances Provision 1,975,332,93 851,087 no longer sequired written back (24,559,377) (16,90,90,322) Provision for doubtful advances Provision 1,975,332,93 851,087 Nor longer sequired written back (24,59,177,5 - < | | items | | |
| Depreciation and amortisation 77,394,868 \$4,697,892 Depreciation and amortisation on investment property 206,678 215,792 Interest expense 84,992,428 84,162,444 Loan processing charges 3,294,936 2,564,401 Interest income (62,844,766) (55,728,893) Dividend Paid 2,747 16,218 G(ain) on fixed assets sold - (243,992) Fixed assets written off 2,184,440 2,184,440 Bad debts written off 67,722,932 47,107,803 Rent on investment properties (1,345,588) (293,750) Bad debts written off (24,559,377) (16,90,90,322) Provision for doubtful advances Provision 1,975,3329 851,087 no longer required written back (24,559,377) (16,90,90,322) Provision for doubtful advances Provision 1,975,332,93 851,087 no longer sequired written back (24,559,377) (16,90,90,322) Provision for doubtful advances Provision 1,975,332,93 851,087 Nor longer sequired written back (24,59,177,5 - < | | Adjustments for | | |
| Depreciation and amortisation on investment property 206,878 313,730 Interest expense 3,294,926 23,564,471 Interest income (62,844,766) (55,728,893) Dividend Paid 2,747 26,188 (Gain) on fixed assets sold - (243,992) Fixed assets written off 1,158,942 679,692 Transfer to employee stock option outstanding 7,016,855 853,950 Advances and deposits written off 2,182,440 2,184,468 Bad debts recovered (950,687) (807,504) Liability no longer required written back (24,559,770) (18,499,536) Provision for doubtful advances Provision 1,197,533 851,087 no longer required written back (2,555,347) (3,078,958) Provision for obsolescence of inventory 52,841,472,24 - Advances written off - 13,258,993 Advances written off - 13,258,993 Provision for obsolescence of inventory 52,841,422 - Advances written off - 13,258,993 Other currency transl | | | 77 304 268 | 54 607 802 |
| Interest expense 84,992,428 84,152,444 Loan processing charges 2,564,401 Interest income (62,844,766) (55,78,893) Dividend Paid 2,747 26,318 (Gain) on fixed assets sold 1,158,942 679,602 Transfer to employee stock option outstanding 7,016,855 853,950 Advances and deposits written off 67,722,932 47,107,803 Rent on investment properties (13,45,588) (23,750) Bad debts recovered (950,587) (80,7504) Liability no longer required written back (24,559,770) (18,090,522) Provision for doubtful advances Provision 19,75,339 85,087 no longer required written back (24,559,770) (18,090,522) Provision for obsolescence of inventory 584,094 - Exceptional no rash items: - - Advances written off - - - - Spense on employee stock option (ESOP) scheme - - - - Dur Operating profit before working capital changes - - - - Trade recelvables (15,450,084) (10,0,086,359) | | | | |
| Loan processing charges 3,294,926 2,564,81 Interest income (62,844,766) (55,728,893) Dividend Paid 2,747 76,218 (Cain) on fixed assets sold - (243,992) Fixed assets written off 1,158,942 679,602 Transfer to employee stock option outstanding 7,066,855 853,950 Advances and deposits written off 2,182,440 2,128,440 Bad debts written off 67,722,932 47,107,803 Rent on investment properties (1,345,588) (293,750) Bad debts recovered (950,587) (807,504) Liability no longer required written back (2,585,347) (1,50,690,322) Provision for doubtful advances Provision 1,975,329 851,087 no longer required written back (2,585,347) (3,078,958) Provision for obsolescence of inventory 584,094 59,093 Exceptional non cash items: - 13,258,993 Advances written off - 13,258,993 Other aurent sastis (1,528,675) 5,360,604) Dur Adjustments for (incre | | | | |
| Interest income (62,844,766) (55,728,893) Dividend Paid 2,747 26,18 (Gain) on fixed assets sold - (243,992) Fixed assets written off 1,158,942 679,602 Transfer to employee stock option outstanding 7,076,855 853,950 Advances and deposits written off 2,182,440 2,184,468 Bad debts written off 67,722,932 47,107,803 Rent on investment properties (1345,588) (293,750) Bad debts written off (24,559,770) ((5,090,322) Provision for doubtful advances Provision 1,975,329 851,087 no longer required written back (2,458,347) (3,578,58) Provision for obsolescence of inventory 584,094 22,841,122 - Advances written off - 13,258,993 - - Expense on employee stock option (ESOP) scheme 22,841,122 - - Dur Operating profit before working capital changes (464,704,523 318,046,794 Dur Adjustments for (increase)/decrease in operating assets 17,543,475 - Trade receivables (15,820,666) 246,658 35,706,163) < | | | | |
| Dividend Paid 2,747 26,218 (Gain) on fixed assets sold - (243,992) Fixed assets written off 1,158,642 679,662 Transfer to employee stock option outstanding 7,016,855 853,950 Advances and deposits written off 2,182,440 2,128,446 Bad debts written off 67,722,932 47,107,803 Rent on investment properties (1,345,588) (293,750) Bad debts recovered (950,587) (80,7504) Liability no longer required written back (24,559,770) (18,090,322) Provision for doubtful advances Provision 1,975,329 851,087 no longer required written back (2,585,347) (3,078,958) Provision for doubtful advances Provision (ESOP) scheme 22,841,122 - Unrealised foreign exchange gain (228,191) (1,528,675) Foreign currency translation reserve 9,448,901 - Dur Adjustments for (increase)/decrease in operating assets (284,201,064) (10,646,359) Coher current assets (35,706,163) (41,674,416) - Inventories (35,706,163) (41,674,416) - | | | | |
| (Cain) on fixed assets sold - (243,992) Fixed assets written off 1,158,942 679,602 Transfer to employee stock option outstanding 7,016,855 853,950 Advances and deposits written off 2,182,440 2,128,468 Bad debts written off 2,182,440 2,128,468 Bad debts written off (950,587) (807,504) Bad debts written off (950,587) (807,504) Liability no longer required written back (24,559,770) (18,090,322) Provision for dobutful advances Provision 1,975,329 851,087 no longer required written back (22,585,347) (3,078,958) Provision for obsolescence of inventory 584,094 1,528,993 Exceptional non cash items: - 13,258,993 Advances written off - 13,258,993 - Spense on employee stock option (ESOP) scheme 22,841,122 - Uhrealised foreign exchange gain (284,201,064) (154,265,038) Dur Adjustments for (increase)/decrease in operating assets - - Trade receivables (1,822,966) 246,638 Other current assets (1,822,966) | | | | |
| Fixed assets written off 1,158,942 679,602 Transfer to employee stock option outstanding 7,016,855 833,950 Advances and deposits written off 2,182,440 2,128,468 Bad debts written off 67,722,932 47,107,803 Rent on investment properties (1,345,588) (233,750) Bad debts recovered (950,587) (807,504) Liability no longer required written back (24,559,770) (18,090,322) Provision for doubtful advances Provision 1,975,329 851,087 no longer required written back (2,585,347) (3,078,958) Provision for doubtful advances Provision 1,975,329 851,087 no longer required written back (2,285,947) (3,078,958) Provision for doubtful advances Provision 1,975,329 851,087 Nances written off . 13,258,993 . Exceptional non cash items: . . 13,258,993 - Tade receivables . . . Dur Adjustments for (Increase)/decrease in operating assets . . . Trade receivables | | | -// // | |
| Transfer to employee stock option outstanding 7,016,855 85,3950 Advances and deposits written off 2,182,440 2,182,440 2,128,468 Bad debts written off 67,722,933 47,107,803 Rent on investment properties (1,345,588) (293,750) Bad debts recovered (1,345,588) (293,750) Bad debts recovered (1,345,588) (293,750) Provision for doubtil advances Provision 19,575,329 85,1087 no longer required written back (2,585,347) (3,078,958) Provision for doubtil advances Provision 19,375,329 85,1087 no longer required written back (2,585,347) (3,078,958) Provision for doubtil advances (1,528,675) Foreign currency translation reserve 9,448,904 Dur Regised foreign exchange gain (228,191) (1,528,675) Foreign currency translation reserve 9,448,904 Dur Adjustments for (increase)/decrease in operating assets (36,084) (1,622,966) 246,638 Other current assets (1,622,966) 246,638 24,653,827 (38,055,569) Long term loans and advances (1,622,966) 246,638 24,653,827 (38,055 | | | 1,158,942 | |
| 1 Advances and deposits written off 2,182,440 2,128,468 Bad debts written off 67,722,932 47,107,803 Rent on investment properties (1,345,588) (293,750) Bad debts written off (950,587) (80,75,64) Liability no longer required written back (24,559,770) (18,090,322) Provision for doubtful advances Provision 1,975,329 851,087 no longer required written back (24,559,770) (18,090,322) Provision for doubtful advances Provision 1,975,329 851,087 Provision for obsolescence of inventory 584,094 13,258,993 Exceptional non cash items: - 13,258,993 - - 13,258,993 - - 13,258,993 - - - 13,258,993 - - - 13,258,993 - - - 13,258,993 - - - 13,258,993 - - - - Dur Adjustments for (increase)/decrease in operating assets - - - - - - | | | | |
| Bad debts written off 67,722,932 47,107,803 Rent on investment properties (1345,588) (235,750) Bad debts recovered (950,587) (807,504) Liability no longer required written back (24,559,770) (18,090,322) Provision for doubtful advances Provision 1,975,339 851,087 no longer required written back (2,585,347) (3,078,958) Provision for obsolescence of inventory 584,094 (2,285,347) Exceptional non cash items: - 13,258,993 Advances written off - 13,258,993 - Expense on employee stock option (ESOP) scheme 22,841,122 - Unrealised foreign exchange gain (228,191) (1,528,675) Foreign currency translation reserve 9,448,901 - Dur Adjustments for (increase)/decrease in operating assets - - Trade receivables (1,822,666) (24,65,56) Other current assets (1,822,666) (24,65,56) Long term loans and advances (1,822,666) (24,65,56) Adjustments for increase/(decrease) in operating liabilities 79,222,640 22,859,928 Non current liabiliti | 1 | | | |
| Rent on investment properties(1345,588)(293,750)Bad debts recovered(950,587)(807,504)Liability no longer required written back(24,559,770)(18,090,322)Provision for doubtful advances Provision1,975,329851,087no longer required written back(2,585,347)(3,078,958)Provision for doubtful advances Provision1,975,329854,094Exceptional non cash items:584,0941Advances written off-13,258,993- Expense on employee stock option (ESOP) scheme22,841,122-Unrealised foreign exchange gain(228,191)(1,528,673)Por offit before working capital changes446,704,523318,046,794Dur Adjustments for (increase)/decrease in operating assets(284,201,064)(154,265,038)Trade receivables(2,580,084)(1,0,086,359)-Other non current assets(1,522,665)(44,674,465)-Jung term loans and advances(35,706,163)(41,674,446)Inventories16,984,927(38,055,569)46,638Other current liabilities79,222,64022,859,928Non current liabilities79,222,64022,859,928Non current liabilities1,400,00088,100Long term provisions8,675,7758,253,627Short term provisions8,675,7758,253,627Short term provisions23,994,86149,009,315Cash generated from operations27,3594,56315,34,63,382Taxes paid (net of refund including interest on refund)< | | • | | |
| Bad debts recovered(950,587)(807,504)Liability no longer required written back(24,559,770)(18,090,322)Provision for doubtful advances Provision1,975,329851,087no longer required written back(2,858,347)(3,078,958)Provision for obsolescence of inventory584,094-Exceptional non cash items:-13,258,993- Expense on employee stock option (ESOP) scheme22,841,122-Unrealised foreign exchange gain(228,191)(1,528,675)Foreign currency translation reserve9,448,901Dur Operating profit before working capital changes(284,201,064)(154,265,038)Other non current assets(2,84,10,064)(10,086,359)Long term loans and advances(3,5,706,163)(41,674,416)Inventories16,984,927(38,055,569)Adjustments for increase/(decrease) in operating liabilities79,222,64022,859,928Other current liabilities79,222,64022,859,928Non current liabilities79,222,64022,859,928Non current liabilities79,222,64022,859,928Non current liabilities79,222,64022,859,928Non current liabilities600,239(959,658)Trade payables29,994,86149,009,315Cash generated from operations273,594,563153,463,382Taxes paid (net of refund including interest on refund)(74,892,536)(55,292,593) | | | | |
| Liability no longer required written back(24,559,770)(18,090,322)Provision for doubtful advances Provision1,975,329851,087no longer required written back(2,585,347)(3,078,958)Provision for obsolescence of inventory584,094Exceptional non cash items:-13,258,993- Expense on employee stock option (ESOP) scheme22,841,122-Unrealised foreign exchange gain(228,191)(1,528,677)Foreign currency translation reserve9,448,901Dur Operating profit before working capital changes (284,201,064)(154,265,038)Other non current assets(1,822,966)246,638Other current assets(1,822,966)246,638Short term loans and advances(35,706,163)(41,674,416)Inventories16,984,927(38,055,569)Adjustments for increase/(decrease) in operating liabilities79,222,64022,859,928Non current liabilities79,222,64022,859,928Non current liabilities79,222,64022,859,928Non current liabilities1,400,00088,100Long term provisions8,675,1758,253,627Short term provisions600,339(959,658)Trade payables29,994,86149,009,315Cash generated from operations273,594,563153,463,382Taxes paid (net of refund including interest on refund)(74,892,536)(55,292,593) | | | | |
| Provision for doubtful advances Provision1,975,329851,087no longer required written back(2,585,347)(3,078,958)Provision for obsolescence of inventory584,094Exceptional non cash items:-13,258,993- Exceptional non cash items:-13,258,993- Exceptional non cash items:-13,258,993- Exceptional non cash items:-13,258,993- Exceptional non cash items:-13,258,993- Unrealised foreign exchange gain(228,191)(1,528,675)Poreign currency translation reserve9,448,0949,448,094Dur Operating profit before working capital changes 446,704,523318,046,794Dur Adjustments for (increase)/decrease in operating assets Trade receivables(284,201,064)(15,4265,038)Other current assets(1,822,966)246,638Short term loans and advances(3,5,706,163)(41,674,416)Inventories16,984,927(38,055,569)Adjustments for increase/(decrease) in operating liabilities79,222,64022,859,928Non current liabilities79,222,64022,859,928Non current liabilities79,222,64022,859,928Non current liabilities600,239(959,638)Trade payables29,994,86149,009,315Cash generated from operations273,594,563153,463,382Taxes paid (net of refund including interest on refund)(74,892,536)(55,292,593) | | | | |
| no longer required written back(2,585,347)(3,078,958)Provision for obsolescence of inventory584,094Exceptional non cash items:13,258,993Advances written off13,258,993- Expense on employee stock option (ESOP) scheme22,841,122Unrealised foreign exchange gain(228,191)Dur Operating profit before working capital changes446,704,523Trade receivables(154,265,038)Other current stasts(284,201,064)Other current assets(154,265,038)Other non current assets(1,822,966)Long term loans and advances(1,822,966)Short term loans and advances(35,706,163)Adjustments for increase/(decrease) in operating liabilities79,222,640Cher current liabilities79,222,640Cher current liabilities79,222,640Cother current liabilities8,607,175Short term provisions8,607,175Short term provisions600,239Long term provisions29,994,861Adjustments for increase/(decrease) in operating liabilitiesCher current liabilities79,222,640Long term provisions8,607,175Short term provisions600,239Long term provisions29,994,861Adyo.9,563829,994,861Trade payables29,994,861Long term provisions23,994,861Long term provisions20,925,563Long term provisions29,994,861Long term provisions29,994,861Long term provisions29,994,861 <td></td> <td></td> <td></td> <td></td> | | | | |
| Provision for obsolescence of inventory584,094Exceptional non cash items:13,258,993Advances written off13,258,993- Expense on employee stock option (ESOP) scheme22,841,122- Unrealised foreign exchange gain(228,191)Foreign currency translation reserve9,448,901Dur Operating profit before working capital changes 446,704,523Jur Adjustments for (increase)/decrease in operating assets(284,201,064)Trade receivables(1,54,265,038)Other non current assets(5,801,084)Other current assets(5,801,084)Long term loans and advances(1,622,666)246,638(1,622,966)Short term loans and advances(35,706,163)Other current liabilities79,222,640Other current liabilities22,859,928Non current liabilities14,00,000Short term provisions8,675,175Short term provisions8,675,175Short term provisions9,994,861Adjustments for increase/(decrease) in operating liabilities29,994,861Other current liabilities1,400,000Short term provisions8,675,175Short term provisions29,994,861Adjustment for increase29,994,861Adjustment for | | | | |
| Exceptional non cash items: Advances written off13,258,993- Expense on employee stock option (ESOP) scheme22,841,122Unrealised foreign exchange gain(15,28,675)Foreign currency translation reserve9,448,901Dur Operating profit before working capital changes446,704,523Dur Operating profit before working capital changes(284,201,064)Other non current assets(284,201,064)Other current assets(154,265,038)Other current assets(1,822,966)24,6638(1,822,966)Short term loans and advances(1,822,966)Short term loans and advances(35,706,163)Unventories16,984,927Other current liabilities79,222,640Non current liabilities8,675,175Short term provisions8,675,175Short term provisions8,675,175Short term provisions29,994,8614,900,9315273,594,563Trade payables273,594,563Taxes paid (net of refund including interest on refund)(74,892,536) | | | | ())-1-())-) |
| Advances written off13,258,993- Expense on employee stock option (ESOP) scheme22,841,122Unrealised foreign exchange gain(228,191)Foreign currency translation reserve9,448,901Dur Operating profit before working capital changes446,704,523Dur Adjustments for (increase)/decrease in operating assets17,543,475Trade receivables(284,201,064)Other non current assets(5,801,084)Other non current assets(5,801,084)Other current lassets(154,265,038)Other current lassets(35,706,163)Unventories(15,22,965)Adjustments for increase/(decrease) in operating liabilities79,222,640Other current liabilities79,222,640Other current liabilities14,90,000Non current liabilities8,675,175Short term provisions8,675,175Short term provisions600,239Other current liabilities23,994,861Adjustment for moperations27,3594,563Trade payables27,3594,563Trade payables27,3594,563Taxes paid (net of refund including interest on refund)(74,892,536)Taxes paid (net of refund including interest on refund)(74,892,536) | | - | 5-16-51 | |
| - Expense on employee stock option (ESOP) scheme22,841,122Unrealised foreign exchange gain(228,191)Foreign currency translation reserve9,448,901Dur Operating profit before working capital changes446,704,523318,046,794318,046,794Dur Adjustments for (increase)/decrease in operating assets(284,201,064)Trade receivables(284,201,064)Other on current assets(5,801,084)Other current assets(5,801,084)Long term loans and advances(1,822,966)Short term loans and advances(35,706,163)Unventories(35,706,163)Adjustments for increase/(decrease) in operating liabilities79,222,640Other current liabilities79,222,640Other current liabilities8,675,175Short term provisions8,675,175Short term provisions600,239Inde payables29,994,86149,009,315273,594,563Cash generated from operations273,594,563Taxes paid (net of refund including interest on refund)(74,892,536) | | • | | 12 258 0.02 |
| Unrealised foreign exchange gain(1,528,675)Foreign currency translation reserve9,448,901Dur Operating profit before working capital changes446,704,523Dur Adjustments for (increase)/decrease in operating assets(284,201,064)Trade receivables(284,201,064)Other non current assets(1,528,675)Other current assets(5,801,084)Long term loans and advances(1,822,966)Short term loans and advances(1,628,416)Other current liabilities(1,984,927)Other current liabilities(35,706,163)Other current liabilities(38,055,569)Adjustments for increase/(decrease) in operating liabilities79,222,640Other current liabilities1,400,000Cher current liabilities(959,638)Trade payables29,994,861Adjustmented from operations273,594,563Trade payables273,594,563Taxes paid (net of refund including interest on refund)(74,892,536) | | | 22.841.122 | - |
| Foreign currency translation reserve9,448,901Dur Operating profit before working capital changes446,704,523318,046,794Dur Adjustments for (increase)/decrease in operating assets(284,201,064)(154,265,038)Other non current assets17,543,475-Other current assets(5,801,084)(10,086,359)Long term loans and advances(35,706,163)(41,674,416)Inventories(35,706,163)(41,674,416)Other current liabilities79,222,64022,859,928Non current liabilities79,222,64022,859,928Non current liabilities8,675,1758,253,627Short term provisions8,675,1758,253,627Short term provisions600,239(959,638)Trade payables29,994,86149,009,315Cash generated from operations273,594,563153,463,382Taxes paid (net of refund including interest on refund)(74,892,536)(55,292,593) | | | | (1.528.675) |
| Dur Operating profit before working capital changes446,704,523318,046,794Dur Adjustments for (increase)/decrease in operating assets(284,201,064)(154,265,038)Trade receivables(284,201,064)(154,265,038)Other non current assets(5,801,084)(10,086,359)Long term loans and advances(1,822,966)246,638Short term loans and advances(35,706,163)(41,674,416)Inventories16,984,927(38,055,569)Adjustments for increase/(decrease) in operating liabilities79,222,64022,859,928Non current liabilities1,400,00088,100Long term provisions8,675,1758,253,627Short term provisions600,239(959,638)Trade payables29,994,86149,009,315Cash generated from operations273,594,563153,463,382Taxes paid (net of refund including interest on refund)(74,892,536)(55,292,593) | | | (220,191) | |
| Trade receivables (284,201,064) (154,265,038) Other non current assets 17,543,475 - Other current assets (5,801,084) (10,086,359) Long term loans and advances (1,822,966) 246,638 Short term loans and advances (35,706,163) (41,674,416) Inventories 16,984,927 (38,055,569) Adjustments for increase/(decrease) in operating liabilities 79,222,640 22,859,928 Non current liabilities 1,400,000 88,100 Long term provisions 8,675,175 8,253,627 Short term provisions 600,239 (959,638) Trade payables 29,994,861 49,009,315 Cash generated from operations 273,594,563 153,463,382 Taxes paid (net of refund including interest on refund) (74,892,536) (55,292,593) | Du | | 446,704,523 | |
| Trade receivables (284,201,064) (154,265,038) Other non current assets 17,543,475 - Other current assets (5,801,084) (10,086,359) Long term loans and advances (1,822,966) 246,638 Short term loans and advances (35,706,163) (41,674,416) Inventories 16,984,927 (38,055,569) Adjustments for increase/(decrease) in operating liabilities 79,222,640 22,859,928 Non current liabilities 1,400,000 88,100 Long term provisions 8,675,175 8,253,627 Short term provisions 600,239 (959,638) Trade payables 29,994,861 49,009,315 Cash generated from operations 273,594,563 153,463,382 Taxes paid (net of refund including interest on refund) (74,892,536) (55,292,593) | - | | | |
| Other non current assets 17,543,475 - Other current assets (5,801,084) (10,086,359) Long term loans and advances (35,706,163) (41,674,416) Short term loans and advances (35,706,163) (41,674,416) Inventories 16,984,927 (38,055,569) Adjustments for increase/(decrease) in operating liabilities 79,222,640 22,859,928 Other current liabilities 79,222,640 22,859,928 Non current liabilities 1,400,000 88,100 Long term provisions 8,675,175 8,253,627 Short term provisions 600,239 (959,638) Trade payables 29,994,861 49,009,315 Cash generated from operations 273,594,563 153,463,382 Taxes paid (net of refund including interest on refund) (74,892,536) (55,292,593) | Du | | | |
| Other current assets(10,086,359)Long term loans and advances(1822,966)Short term loans and advances(35,706,163)Inventories(35,706,163)Adjustments for increase/(decrease) in operating liabilitiesOther current liabilities79,222,640Other current liabilities22,859,928Non current liabilities1,400,000Long term provisions8,675,175Short term provisions600,239Trade payables29,994,861Cash generated from operations273,594,563Taxes paid (net of refund including interest on refund)(74,892,536) | | | | (154,265,038) |
| Long term loans and advances(1,822,966)246,638Short term loans and advances(35,706,163)(41,674,416)Inventories16,984,927(38,055,569)Adjustments for increase/(decrease) in operating liabilities79,222,64022,859,928Other current liabilities1,400,00088,100Long term provisions8,675,1758,253,627Short term provisions600,239(959,638)Trade payables29,994,86149,009,315Cash generated from operations273,594,563153,463,382Taxes paid (net of refund including interest on refund)(74,892,536)(55,292,593) | | | | - |
| Short term loans and advances(35,706,163)(41,674,416)Inventories16,984,927(38,055,569)Adjustments for increase/(decrease) in operating liabilities79,222,64022,859,928Other current liabilities1,400,00088,100Long term provisions8,675,1758,253,627Short term provisions600,239(959,638)Trade payables29,994,86149,009,315Cash generated from operations273,594,563153,463,382Taxes paid (net of refund including interest on refund)(74,892,536)(55,292,593) | | | | |
| Inventories16,984,927(38,055,569)Adjustments for increase/(decrease) in operating liabilities79,222,64022,859,928Other current liabilities1,400,00088,100Long term provisions8,675,1758,253,627Short term provisions600,239(959,638)Trade payables29,994,86149,009,315Cash generated from operations273,594,563153,463,382Taxes paid (net of refund including interest on refund)(74,892,536)(55,292,593) | | - | | |
| Adjustments for increase/(decrease) in operating liabilitiesOther current liabilities79,222,640Non current liabilities1,400,000Long term provisions8,675,175Short term provisions600,239Trade payables29,994,861Cash generated from operations273,594,563Taxes paid (net of refund including interest on refund)(74,892,536) | | | | |
| Other current liabilities79,222,64022,859,928Non current liabilities1,400,00088,100Long term provisions8,675,1758,253,627Short term provisions600,239(959,638)Trade payables29,994,86149,009,315Cash generated from operations273,594,563153,463,382Taxes paid (net of refund including interest on refund)(74,892,536)(55,292,593) | | Inventories | 16,984,927 | (38,055,569) |
| Other current liabilities79,222,64022,859,928Non current liabilities1,400,00088,100Long term provisions8,675,1758,253,627Short term provisions600,239(959,638)Trade payables29,994,86149,009,315Cash generated from operations273,594,563153,463,382Taxes paid (net of refund including interest on refund)(74,892,536)(55,292,593) | | Adjustments for increase/(decrease) in operating liabilities | | |
| Non current liabilities1,400,00088,100Long term provisions8,675,1758,253,627Short term provisions600,239(959,638)Trade payables29,994,86149,009,315Cash generated from operations273,594,563153,463,382Taxes paid (net of refund including interest on refund)(74,892,536)(55,292,593) | | | 79,222,640 | 22,859,928 |
| Short term provisions600,239(959,638)Trade payables29,994,86149,009,315Cash generated from operations273,594,563153,463,382Taxes paid (net of refund including interest on refund)(74,892,536)(55,292,593) | | Non current liabilities | | |
| Short term provisions600,239(959,638)Trade payables29,994,86149,009,315Cash generated from operations273,594,563153,463,382Taxes paid (net of refund including interest on refund)(74,892,536)(55,292,593) | | Long term provisions | | 8,253,627 |
| Trade payables29,994,86149,009,315Cash generated from operations273,594,563153,463,382Taxes paid (net of refund including interest on refund)(74,892,536)(55,292,593) | | | 600,239 | (959,638) |
| Cash generated from operations273,594,563153,463,382Taxes paid (net of refund including interest on refund)(74,892,536)(55,292,593) | | | | |
| | | | | |
| Net cash generated from operating activities 198,702,027 98,170,789 | | Taxes paid (net of refund including interest on refund) | (74,892,536) | (55,292,593) |
| | | Net cash generated from operating activities | 198,702,027 | 98,170,789 |



| CL Educate Limited | | |
|--|------------------------------|------------------------------|
| Consolidated Cash Flow Statement for the year ended March 31, 2015 | | |
| | March 31, 2015 Amount in₹ | March 31, 2014 Amount in₹ |
| | | |
| B Cash flow from investing activities: | | |
| Purchase of fixed assets (including capital advances and fixed assets related payable) | (125,921,157) | (43,605,970) |
| Proceeds from sale of fixed assets | 6,515,107 | 357,401 |
| Purchase of investment of in subsidiaries | (1,072,777,393) | (47,913,314) |
| Inter-corporate deposits (net) | 121,634 | (13,610) |
| Realisation from fixed deposits (net) | (64,019,179) | 75,851,118 |
| Loan given | (126,790,968) | (92,478,057 |
| Proceeds from realisation of loan given | 89,200,978 | 44,018,026 |
| Rental income | 1,345,588 | 293,750 |
| Interest received | 54,899,221 | 52,236,838 |
| Net cash used in Investing activities | (1,237,426,169) | (11,253,818) |
| C Cash Flow from financing activities: | | |
| Proceeds from issue of equity shares of subsidiary company (net | 75,000 | 2,126,335 |
| of minority adjustments) | | |
| Proceeds from issue of equity shares of holding company | 17,273,450 | - |
| Security premium | 1,157,745,590 | 350,000 |
| Share application money received (utilised) (net) | (13,856,563) | 13,856,563 |
| Proceeds from long-term borrowings (including current maturities) | 50,000,000 | 35,000,000 |
| Repayment of long-term borrowings | (26,435,113) | (116,958,699) |
| Proceeds from short-term borrowings (net) | (31,375,414) | 59,116,975 |
| Loan processing fee paid | (3,294,926) | (2,564,401 |
| Dividend paid | (2,747) | (26,218 |
| Share issue expenses | (11,220,468) | (33,567 |
| Interest paid (include interest capitalised) | (84,692,079) | (84,797,000) |
| Net cash flow from financing activities | 1,054,216,730 | (93,930,012) |
| Net increase/(decrease) in cash and cash equivalents | 15,492,588 | (7,013,041) |
| Unrealised foreign exchange gain on cash and cash equivalents | 35,730 | 22,017 |
| Cash and cash equivalents at beginning of the year Adjustment on account of acquisition of subsidiary | 53,813,069 | 60,804,093 |
| Cash and cash equivalents at end of the year | 69,341,387 | - 53,813,069 |
| Cash and cash equivalents comprise | | |
| Balances with banks: | | |
| – on current accounts | 60,861,703 | 46,902,245 |
| | 4,486,231 | 2,898,968 |
| Cheques/drafts on hand | | |
| Cheques/ drafts on hand Cash on hand | 3,993,453 | 4,011,856 |



| Consolidated Cash Flow Statement for the year ended March 31, 2015 | March 31, 2015 Amount in₹ | March 31, 2014 Amount in₹ |
|---|-----------------------------------|----------------------------------|
| Add: Fixed deposits shown under cash and bank balances Total cash and bank balances at end of the year | 124,224,676 193,566,063 | 60,208,244 114,021,313 |

Notes :

1. The above Consolidated Cash Flow Statement has been prepared under the indirect method set out in AS-3 "Cash Flow Statements" as specified under Section 133 of the Companies Act, 2013, read with Rule 7 of the Companies (Accounts) Rules, 2014.

2. Notes to the financials statements are integral part of the Consolidated Cash Flow Statement.

This is the Consolidated Cash Flow Statement referred to in our report of even date attached.

For **Haribhakti & Co. LLP** Chartered Accountants ICAI Firm Registration No.:103523W

Sd/-**Raj Kumar Agarwal** Partner Membership No.:074715 For and on behalf of the Board of Directors of **CL Educate Limited**

Sd/-Gautam Puri Managing Director DIN: 00033548 Sd/-Nikhil Mahajan Director and CFO DIN: 00033404

Vivek Garg Senior Vice-President- Finance

Place: New Delhi Date: June 23, 2015 Rachna Sharma Company Secretary ICSI M. No.: A17780

Place: New Delhi Date: June 23, 2015



1. Background

CL Educate Limited ('the Company' or 'the Holding Company') was incorporated in India on April 25, 1996 to conduct various educational and consulting programs. 67.47 % (previous year 68.58%) of the shares are being held by the promoters / directors of the Company and their relatives and the balance 32.53 % (previous year 31.42%) of the shares are being held by other individuals and companies.

Further, the Group has also entered into the business of/or related to education infrastructure services, event management, manpower resourcing and publication of books through formation/acquisition of various subsidiaries.

The accompanying Consolidated Financial Statements reflect results of activities undertaken by the Company and its subsidiaries (collectively referred to as 'the Group') during the year April 1, 2014 to March 31, 2015.

2. Significant accounting policies

a. Basis of preparation of Consolidated Financial Statements

The Consolidated Financial Statements have been prepared to comply with the accounting principles generally accepted in India, including the Accounting Standards specified under Section 133 of the Companies Act, 2013 ("the Act"), read with Rule 7 of the Companies (Accounts) Rules, 2014. The Consolidated Financial Statements have been prepared on a going concern basis under the historical cost convention on accrual basis. The accounting policies have been consistently applied by the Group and are consistent with those used in the previous year.

b. Principles of consolidation

The Consolidated Financial Statements include the financial statements of the Company and its subsidiaries.

The Consolidated Financial Statements have been prepared in accordance with Accounting Standard (AS-21) on "Consolidated Financial Statements" specified under Section 133 of the Act, read with Rule 7 of the Companies (Accounts) Rules, 2014. The Consolidated Financial Statements are prepared on the following basis:

- i. Consolidated Financial Statements include Consolidated Balance Sheet, Consolidated Statement of Profit and Loss, Consolidated Cash Flow Statement and notes to Consolidated Financial Statements, other statements and explanatory material that form an integral part thereof. The Consolidated Financial Statements are presented, to the extent possible, in the same format as adapted by the Company for its standalone financial statements.
- ii. The Consolidated Financial Statements have been combined on a line by line basis by adding the book values of like items of assets, liabilities, income and expenses after eliminating intra-group balances/transactions and resulting unrealised profits in full. The amounts shown in respect of reserves comprise the amount of the relevant reserves as per the Balance Sheet of the Company and its share in the post-acquisition increase/ (decrease) in the relevant reserves of the entity to be consolidated. This procedure has been performed using the audited Standalone Financial Statements of CL Educate Limited and its subsidiaries.
- iii. As per Accounting Standard 21 on Consolidated Financial Statements, notes involving items which are material need to be disclosed. Materiality for this purpose is assessed in relation to the information contained in the Consolidated Financial Statements.
- iv. The Consolidated Financial Statements have been drawn to keep all the information as contained in the Audited Financial Statements of the Company for the year ended March 31, 2015 on standalone basis.



c. Basis for Consolidation

The Consolidated Financial Statements include the financial statements of CL Educate limited and its subsidiaries (collectively known as "the Group").

| Subsidiaries | Effective shareholding | | |
|---|------------------------|----------------|--|
| | March 31, 2015 | March 31, 2014 | |
| Kestone Integrated Marketing Services Private Limited (Kestone) (India) | 100.00% | 100.00% | |
| Kestone Asia Hub Pte Ltd (Singapore) | 99.99% | 99.99% | |
| G. K. Publications Private Limited (GKP) (India) (Refer footnote i) | 100.00% | 100.00% | |
| CL Media Private Limited (CLM) (India) | 100.00% | 100.00% | |
| C L Higher Education Services Private Limited (CLHES) (India) | 65.76% | 65.76% | |
| Career Launcher Education Infrastructure and Services Limited (India) (CLEIS) (Refer footnote iii) | 97.94% | 57.55% | |
| Career Launcher Infrastructure Private Limited (CLIP) (India) (Refer footnote iii) | 97.94% | 57.55% | |

- (i) This subsidiary was acquired by the Company with effect from October 1, 2011. During the year 2013-14, on March 29, 2014, the Company acquired remaining 24% share.
- (ii) During the year, the Company purchased additional shares of this subsidiary from other shareholders, resultantly, the share of Company further increased from 57.55% to 97.94%.
- (iii) This Company is a wholly owned subsidiary company of "CLEIS" and accordingly shareholding has increased in CLIP, due to increase in shareholding in CLEIS.

Entities acquired/ sold during the year have been consolidated from/upto the respective date of their acquisition/ disposal and there are no subsidiaries, joint ventures and associates which have not been consolidated in the financial statements.

d. Use of estimates

The preparation of financial statements in conformity with Generally Accepted Accounting Principles requires management to make estimates and assumptions that affect the reported amounts of assets, liabilities and contingent liabilities at the reported date and the reported amounts of revenues and expenses during the reporting period. Although these estimates are based on the managements' best knowledge of current events and actions, actual results could differ from these estimates. Any revision in accounting estimate is recognised prospectively in current and future periods.

e. Revenue recognition

Revenue is recognised to the extent that it is probable that the economic benefit will flow to the Group and revenue can be reliably measured.

Educational and training business of the Group includes revenue from services and sales of text books.

- Revenue from services

Revenue in respect of educational and training fees received from students is recognised on time basis over the period of the course. Fee is recorded at invoice value, net of discounts, if any.



Revenue in respect of vocational training is recognised over the period of the training period, after taking into account the uncertainty involved in conditions to be fulfilled under the terms of the contract.

- Revenue from sale of text books

Sale of text books for full course is recognised at the time of receipt of first payment on account of test preparation services provided by the Group.

Advertisement income

Revenue is recognised on accrual basis, if the right to receive payment is established by the Balance Sheet date.

Infrastructure fees and soft skill fees

Revenue in respect of infrastructure fee and soft skills fee are charged from different institutions on revenue sharing basis and are recognised on accrual basis over the year of rendering services.

Event management service income

Revenue in respect of event management service is recognised on proportionate completion method by relating the revenue with work accomplished and certainty of consideration available.

Manpower resourcing service income

Revenue in respect of managed manpower services is recognised on an accrual basis, in accordance with the terms of the respective contract.

Sale of books (other than as explained in education and training businesses)

Revenue is recognised when the significant risks and rewards of ownership have passed on to the buyer and is disclosed net of sales return and trade discounts. Allowances for sales returns are estimated and provided for in the year of sales.

Other operating revenues

Revenue from consultancy services and seminar and alliance income is recognised as and when services are actually rendered.

Revenue in respect of training fee, school fee and subscription fee is recognised on accrual basis in the year to which it pertains.

Passthrough revenue arises on account of facility provided to customers, in which debtors of the customers are realised through the Group. Revenue is generally a portion of such realisation and recognition of such revenue is made on receipt of request of such realisation from customers.

License fee

Revenue in respect of one-time license fee received from the franchisees is recognised on execution of the contract.

Revenue from licensing of content given for a long term period and dependent on percentage of revenue earned by the licensee is recognised when the right to receive payment is established.



License fee on account of grant of brand on non exclusive basis is one-time fee charged from different schools and is recognised in the year in which contract is executed.

Royalty income

Revenue from royalty is recognised on an accrual basis in accordance with the terms of the relevant agreement.

Content development income

Content development fee is recognised on accrual basis on raising of bill for the period for which services are provided.

Subscription fee

Revenue is recognised on accrual basis over the period to which it relates.

Unbilled revenue

Unbilled revenue, included in other current assets, represents amounts recognised based on services performed in advance of billing in accordance with service terms.

Unearned revenue

Amounts billed and received or recoverable prior to the reporting date for services to be performed after the reporting date are recorded as unearned revenue in other current liabilities.

Other Income

Interest income

Revenue from interest on time deposits, inter-corporate loans and other loans are recognised on the time proportion method taking into consideration the amount outstanding and the applicable interest rates.

Dividend income

Dividends income is recognised when the right to receive the same is established.

f. Grant

Government grants available to the Group are recognised when both the following conditions are satisfied:

- (a) where there is reasonable assurance that the group will comply with the conditions attached to them; and
- (b) where such benefits have been earned by the Group and it is reasonably certain that the ultimate collection will be made.

Grants related to specific fixed assets are shown as a deduction from the gross value of the asset concerned in arriving at its book value. The grant is thus recognised in the Consolidated Statement of Profit and Loss over the useful life of a depreciable asset by way of a reduced depreciation charge. Where the grant equals the whole, or virtually the whole, of the cost of the asset, the asset is shown in the Balance Sheet at a nominal



value. Grants for various government projects carried out by the Company are disclosed in other operating income as grant income.

g. Fixed Assets

Tangible Assets

Tangible fixed assets are stated at cost of acquisition net of recoverable taxes (wherever applicable), less accumulated depreciation and impairment losses, if any. Cost comprises the purchase price and any cost attributable to bringing the assets to its working condition for its intended use.

Subsequent expenditure related to an item of fixed asset is added to its book value only if it increases the future benefits from the existing asset beyond its previously assessed standard of performance. All other expenses on existing fixed assets, including day to day repair and maintenance and cost of replacing parts, are charged to the Statement of Profit and Loss for the period during which such expenses are incurred.

Fixed assets retired from active use and held for disposal are stated at lower of book value and net realisable value as estimated by the Group and are shown separately in the financial statements under other current assets. Loss determined, if any, is recognised immediately in the Statement of Profit and Loss, whereas profit and sale of such assets is recognised only upon completion of sale thereof.

Intangible Assets

An intangible asset is recognised when it is probable that the future economic benefits attributable to the asset will flow to the enterprise and where its cost can be reliably measured. Intangible assets are stated at cost of acquisition less accumulated amortization and impairment losses, if any. Cost comprises the purchase price and any cost attributable to bringing the assets to its working condition for its intended use.

Losses arising from the retirement of, and gain or losses arising from disposal of an intangible asset are determined as the difference between the net disposal proceeds and the carrying amount of asset and recognised as income or expense in the Statement of Profit and Loss.

h. Depreciation and amortisation

Depreciation has been calculated on Straight Line Method at the useful lives specified in schedule II to the Act. Amortisation has been calculated on straight line method at the useful lives, based on management estimates and in accordance with AS-26.

Depreciation and amortisation on addition to fixed assets is provided on pro-rata basis from the date the assets are ready for intended use. Depreciation and amortisation on sale/discard from fixed assets is provided for up to the date of sale, deduction or discard of fixed assets as the case may be.

Schedule II to the Companies Act 2013 has become applicable to the Company with effect from April 1, 2014. Accordingly, the Company has determined the useful life of its assets as per Schedule II. Revised useful lives and earlier useful lives are as under:

| Particulars | Revised useful life (years) | Existing useful life (years) |
|------------------|--------------------------------|---------------------------------|
| Tangible Assets: | | |
| Building | 60 | 60 |
| Leasehold land | 90 (period of lease) 166 | 90 (period of lease) |

CL Educate Limited Notes to the Consolidated Financial Statements for the year ended March 31, 2015

| Plant and machinery | | 10-15 | 10–15 |
|--|--------------|---------------------------------------|-------|
| Furniture and fixtures | | 8-10 | 5 -16 |
| Office equipment | | 5 | 5 -21 |
| Vehicle | | 8-10 | 10 |
| Computer equipment | | 3-6 | 5 |
| Leasehold improvements improvements | and building | Lesser of 3 years and period of lease | 1-3 |

Intangible assets: (Life ascertained in accordance with AS-26)

| intaligible assets: (Ene ascer tailled in accordance with | I AJ-20) | |
|---|---|---|
| Trademark | 5 | 5 |
| Software | 1-10 | 1 – 10 |
| CAT online module | 4 | 4 |
| Intellectual property rights | Amortised over a period of 10 years using straight line method based on the management's assessment of useful life. | Amortised over a period of 10 years using straight line method based on the management's assessment of useful life. |
| Goodwill | 5 years from the date of acquisition of business. | 5 years from the date of acquisition of business. |
| Non-compete fee Website | 5 5 | 5 5 |
| License fees | Over the period of license | Over the period of license |
| | | |

^Goodwill reflects the excess of cost of acquisition over the book value of net assets acquired on the date of the acquisition. Goodwill is tested for impairment on an annual basis.

In accordance with the transitional provisions of Schedule II, in respect of assets where the remaining useful life is 'Nil', their carrying amount aggregating ₹ 10,291,918 and deferred tax thereon after retaining the residual value as on April 1, 2014 as determined by the management has been adjusted against the opening balance of retained earnings as on that date.

As a consequence, had the company not adopted Schedule II to the Companies Act, 2013, depreciation for the year would have been lower by $\overline{\mathbf{x}}$ 8,430,279, profit for the year would have been higher by $\overline{\mathbf{x}}$ 8,430,279 and the written down value of assets as at March 31, 2015 would have been $\overline{\mathbf{x}}$ 929,537,441 as against reported written down value of $\overline{\mathbf{x}}$ 907,773,053. Impact of change in estimates of useful lives on subsequent periods is not realistically ascertainable.

i. Impairment of assets

The carrying amounts of assets are reviewed at each Balance Sheet date if there is any indication of impairment based on internal/external factors. An impairment loss is recognised wherever the carrying amount of an asset exceeds its recoverable amount. The recoverable amount is the greater of the asset's net selling price and value in use. In assessing value in use, the estimated future cash flows are discounted to their present value at the weighted average cost of capital.

After impairment, depreciation/amortisation is provided on the revised carrying amount of the asset over its remaining useful life.

j. Borrowing costs



Borrowing costs relating to acquisition or construction or production of assets which take substantial period of time to get ready for its intended use are included as cost of such assets to the extent they relate to the period till such assets are ready to be put to use. Other borrowing costs are recognised as an expense in the period in which they are incurred.

k. Leases

Where the Group is lessee

Finance leases, which effectively transfer to the group substantially all the risks and benefits incidental to ownership of the leased item, are capitalised at the inception of the lease term at the lower of the fair value of the leased property and present value of minimum lease payments. Lease payments are apportioned between the finance charges and reduction of the lease liability so as to achieve a constant rate of interest on the remaining balance of the liability. Finance charges are recognised as finance costs in the Consolidated Statement of Profit and Loss. Lease management fees, legal charges and other initial direct costs of lease are capitalised.

A leased asset is depreciated on a straight-line basis over the useful life of the asset or the useful life envisaged in Schedule II to the Act, whichever is lower. However, if there is no reasonable certainty that the Group will obtain the ownership by the end of the lease term, the capitalised asset is depreciated on a straight-line basis over the shorter of the estimated useful life of the asset, the lease term and the useful life envisaged in Schedule II to the Act.

Leases, where the lessor effectively retains substantially all the risks and benefits of ownership of the leased item, are classified as operating leases. Operating lease payments are recognised as an expense in the Consolidated Statement of Profit and Loss on a straight-line basis over the lease term.

Where the Group is lessor

Leases in which the Group transfers substantially all the risks and benefits of ownership of the asset are classified as finance leases. Assets given under finance lease are recognised as a receivable at an amount equal to the net investment in the lease. After initial recognition, the Group apportions lease rentals between the principal repayment and interest income so as to achieve a constant periodic rate of return on the net investment outstanding in respect of the finance lease. The interest income is recognised in the Consolidated Statement of Profit and Loss. Initial direct costs such as legal costs, brokerage costs, etc. are recognised immediately in the Consolidated Statement of Profit and Loss.

Leases in which the Group does not transfer substantially all the risks and benefits of ownership of the asset are classified as operating leases. Assets subject to operating leases are included in fixed assets. Lease income on an operating lease is recognised in the Consolidated Statement of Profit and Loss on a straight-line basis over the lease term. Costs, including depreciation, are recognised as an expense in the Consolidated Statement of Profit and Loss. Initial direct costs such as legal costs, brokerage costs, etc. related to lease are recognised immediately in the Consolidated Statement of Profit and Loss.

I. Investment property

An investment in land or buildings, which is not intended to be occupied substantially for use by, or in the operations of, the Group, is classified as investment property. Investment properties are stated at cost, net of accumulated depreciation and accumulated impairment losses, if any.



The cost comprises purchase price and directly attributable cost of bringing the investment property to its working condition for the intended use. Any trade discounts and rebates are deducted in arriving at the purchase price.

Depreciation on building component of investment property is calculated on a straight-line basis using the rate arrived at based on the useful life estimated by the management, or that prescribed under the Schedule II to the Act.

On disposal of an investment, the difference between its carrying amount and net disposal proceeds is charged or credited to the Consolidated Statement of Profit and Loss.

m. Investments other than investments property

Accounting treatment

Investments, which are readily realisable and intended to be held for not more than one year from the date on which such investments are made, are classified as current investments. All other investments are classified as long-term investments.

On initial recognition, all investments are measured at cost. The cost comprises purchase price and directly attributable acquisition charges such as brokerage, fees and duties. If an investment is acquired, or partly acquired, by the issue of shares or other securities, the acquisition cost is the fair value of the securities issued. If an investment is acquired in exchange for another asset, the acquisition is determined by reference to the fair value of the saset given up or by reference to the fair value of the investment acquired, whichever is more clearly evident.

Current investments are carried in the financial statements at lower of cost and fair value determined on an individual investment basis. Long-term investments are carried at cost. However, provision for diminution in value is made to recognise a decline other than temporary in the value of long term investments on individual investment basis.

On disposal of an investment, the difference between its carrying amount and net disposal proceeds is charged or credited to the Consolidated Statement of Profit and Loss.

Classification in the financial statements as per requirements of Schedule III

Investments that are realisable within the period of twelve months from the Balance Sheet date are classified as current investments. All other investments are classified as non-current investments.

n. Inventories

- i. Raw materials are valued at lower of cost and net realisable value. The comparison of cost and net realisable value is made on an item by item basis. Cost includes purchase price, (excluding those subsequently recoverable by the enterprise from the concerned revenue authorities), freight inwards and other expenditure incurred in bringing such inventories to their present location and condition. In determining the cost, first in first out method is used.
- ii. Work in progress, manufactured finished goods and traded goods are valued at the lower of cost and net realisable value. The comparison of cost and net realisable value is made on an item by item basis. Cost of work in progress and manufactured finished goods is determined on the first in first out basis and comprises direct material, cost of conversion and other costs incurred in bringing these inventories to their present location and condition. Cost of traded goods is determined on a first in first out basis.
- iii. Provision of obsolescence on inventories is considered on the basis of management's estimate based on demand and market of the inventories.



o. Employee Benefits

i) Short term employee benefits:

All employee benefits payable wholly within twelve months of rendering the service are classified as short term employee benefits. Benefits such as salaries, wages, and bonus etc are recognised in the Consolidated Statement of Profit and Loss in the period in which the employee renders the related service.

ii) Long term employee benefits:

(a) Defined contribution plan: Provident Fund

Employees of the Company and certain subsidiaries are entitled to receive benefits under the Provident Fund, which is a defined contribution plan. Both the employee and the employer make monthly contributions to the plan at a predetermined rate as per the provisions of The Employees Provident Fund and Miscellaneous Provisions Act, 1952). These contributions are made to the fund administered and managed by the Government of India.

The Group's contributions to the scheme are expensed off in the Consolidated Statement of Profit and Loss. The Group has no further obligations under these plans beyond its monthly contributions.

Defined contribution plan: Employee state insurance

Employees whose wages/salary is within the prescribed limit in accordance with the Employee State Insurance Act, 1948, are covered under this scheme. These contributions are made to the fund administered and managed by the Government of India.

The Group's contributions to the scheme are expensed off in the Consolidated Statement of Profit and Loss. The Group has no further obligations under these plans beyond its monthly contributions.

(b) Defined Benefit Plan: Gratuity

The Company and certain subsidiaries provide for retirement benefits in the form of Gratuity. Benefits payable to eligible employees of the company with respect to gratuity, a defined benefit plan are accounted for on the basis of an actuarial valuation as at the Balance Sheet date. In accordance with the Payment of Gratuity Act, 1972, the plan provides for lump sum payments to vested employees on retirement, death while in service or on termination of employment in an amount equivalent to 15 days basic salary for each completed year of service. Vesting occurs upon completion of five years of service. The present value of such obligation is determined by the projected unit credit method and adjusted for past service cost and fair value of plan assets as at the Balance Sheet date through which the obligations are to be settled. The resultant actuarial gain or loss on change in present value of the defined benefit obligation or change in return of the plan assets is recognised as an income or expense in the Consolidated Statement of Profit and Loss. The expected return on plan assets is based on the assumed rate of return of such assets.

The Company and its subsidiaries contribute to a trust set up by them, which further contribute to a policy taken from the Life Insurance Corporation of India except in case of G.K. Publications Private Limited.

(c) Other long-term benefits: Leave encashment

Benefits under the company's and certain subsidiaries' leave encashment scheme constitute other employee benefits. The liability in respect of leave encashment is provided on the basis of an actuarial valuation done by



an independent actuary at the end of the year. Actuarial gains and losses are recognised immediately in the Consolidated Statement of Profit and Loss.

iii) Employee stock option scheme

The Employee Stock Option Scheme ('the Scheme') provides for the grant of equity shares of the Group to its employees. The Scheme provides that employees are granted an option to acquire equity shares of the Group that vests in a graded manner. The options may be exercised within a specified period. The Group follows the fair value method to account for its stock-based employee compensation plans. Compensation cost is measured using Independent valuation by a firm of Chartered Accountants using Black-Scholes model and in accordance with the guidance note issued by the Institute of Chartered Accountants of India. Compensation cost, if any, is amortised over the vesting period.

p. Foreign currency transactions

The reporting currency of the Group is the Indian Rupee. However, the local currencies of non-integral overseas subsidiaries are different from the reporting currency of the Group.

Transactions in foreign currency are recorded at the exchange rate prevailing at the date of the transaction. Exchange differences arising on foreign currency transactions settled during the year are recognised in the Consolidated Statement of Profit and Loss.

Monetary assets and liabilities denominated in foreign currencies as at the Balance Sheet date, not covered by forward exchange contracts, are translated at year end rates. The resultant exchange differences are recognised in the Consolidated Statement of Profit and Loss. Non-monetary assets are recorded at the rates prevailing on the date of the transaction. Profit and Loss items at representative offices located outside India are translated at the respective monthly average rates. Monetary Balance Sheet items at representative offices at the Balance Sheet date are translated using the year-end rates. Non-monetary Balance Sheet items are recorded at the rates prevailing on the date of the transaction.

Statement of Profit and Loss items at branch offices located outside India are translated at daily average rates. Monetary Balance Sheet items at branch offices at the Balance Sheet date are translated using the year-end rates. Non monetary Balance Sheet items are recorded at the rates prevailing on the date of the transaction.

q. Integral and non-integral foreign operations

The Consolidated Financial Statements of the foreign integral subsidiaries and representative offices (collectively referred to as the 'Foreign Integral Operations') are translated into Indian Rupees as follows:-

- Non-monetary Balance Sheet items, other than inventories, are translated using the exchange rate at the date of transaction i.e., the date when they were acquired.
- Monetary Balance Sheet items and inventory are translated using year-end rates.
- Profit and Loss items, except opening and closing inventories and depreciation, are translated at the respective monthly average rates. Opening and closing inventories are translated at the rates prevalent at the commencement and close respectively of the accounting period. Depreciation is translated at the rates used for the translation of the values of the assets on which depreciation is calculated.
- Contingent liabilities are translated at the closing rate.
- The net exchange difference resulting from the translation of items in the financial statements of foreign integral operations is recognised as income or expense for the year.



The financial statements of the foreign non integral subsidiaries and joint venture (collectively referred to as the 'foreign non integral operations') are translated into Indian Rupees as follows:-

- Share capital and opening reserves and surplus are carried at historical cost.
- All assets and liabilities, both monetary and non-monetary, (excluding share capital, opening reserves and surplus) are translated using the year-end rates.
- Profit and Loss items are translated at the respective monthly average rates.
- Contingent liabilities are translated at the closing rate.
- The resulting net exchange difference is credited or debited to the foreign currency translation reserve.

A reclassification from foreign integral operations to foreign non-integral operations or vice versa is made consequent to change in the way operations of entities are financed and operates. The translated amounts for non-monetary items of reclassified entities on the date of such reclassification are treated as the historical cost for those items in the period of change and subsequent periods. Exchange differences which have been deferred in foreign currency translation reserve are not recognised as income or expenses until the disposal of that entity.

r. Income taxes

Income tax expense comprises current tax (i.e. amount of tax for the year determined in accordance with the Income-tax law), deferred tax charge or credit and MAT credit entitlement.

Deferred tax charge or credit reflects the tax effects of timing differences between accounting income and taxable income for the period. The deferred tax charge or credit and the corresponding deferred tax liabilities or assets are recognised using the tax rates that have been enacted or substantively enacted by the Balance Sheet date. Deferred tax assets are recognised only to the extent there is reasonable certainty that the assets can be realised in future; however, where there is unabsorbed depreciation or carry forward of losses, deferred tax assets are recognised only if there is a virtual certainty of realisation of such assets. Deferred tax assets are reviewed at each Balance Sheet date and are written-down or written up to reflect the amount that is reasonably / virtually certain (as the case may be) to be realised.

The break-up of the major components of the deferred tax assets and liabilities as at Balance Sheet date has been arrived at after setting off deferred tax assets and liabilities where the entity has a legally enforceable right to set-off assets against liabilities and where such assets and liabilities relate to taxes on income levied by the same governing taxation laws.

Minimum Alternate Tax ('MAT') payable under the provisions of the Income Tax Act 1961 is recognised as an asset in the year in which credit becomes eligible and is set off to the extent allowed in the year in which the Company or respective subsidiary becomes liable to pay income taxes at the enacted tax rates. MAT credit is recognised as an asset only when and to the extent there is convincing evidence that the company or respective subsidiary will pay normal income tax during the specified period. In the year in which the MAT credit becomes eligible to be recognised as an asset in accordance with the recommendations contained in Guidance Note issued by the Institute of Chartered Accountants of India, the said asset is created by way of a credit to the Consolidated Statement of Profit and Loss and shown as MAT Credit recoverable. The Company reviews the same at each Balance Sheet date and writes down the carrying amount of MAT Credit receivable to the extent there is no longer convincing evidence to the effect that Company will pay normal Income Tax during the specified period.

s. Provisions, contingent liabilities and contingent assets

Provisions



The Group creates a provision when there is present obligation as a result of a past event that probably requires an outflow of resources and a reliable estimate can be made of the amount of obligation.

Contingent liabilities

A disclosure for a contingent liability is made when there is a possible obligation or a present obligation that probably will not require an outflow of resources or where a reliable estimate of the obligation cannot be made.

Contingent assets

Contingent assets are neither recorded nor disclosed in the financial statements.

t. Cash and cash equivalents

Cash and cash equivalents include cash in hand, demand deposits with banks, other short term highly liquid investments with original maturities of three months or less.

u. Exceptional items

Items of income or expense from ordinary activities which are of such size, nature or incidence that, their disclosure is relevant to explain the performance of the enterprise for the period, are disclosed separately in the Consolidated Statement of Profit and Loss.

v. Earnings per share

Basic earnings per share are calculated by dividing the net profit or loss for the year attributable to equity shareholders by the weighted average number of equity shares outstanding during the year. The weighted average number of equity shares outstanding during the period is adjusted for events of bonus issue, share split or consolidation of shares.

For calculating diluted earnings per share, the net profit or loss for the year attributable to equity shareholders and the weighted average number of shares outstanding during the year are adjusted for the effects of all dilutive potential equity shares. The dilutive potential equity shares are deemed converted as of the beginning of the period, unless they have been issued at a later date.

w. Segment reporting

The Company identifies primary segments based on the dominant source, nature of risks and returns and the internal organisation and management structure. The operating segments are the segments for which separate financial information is available and for which operating profit/loss amounts are evaluated regularly by the executive Management in deciding how to allocate resources and in assessing performance.

The accounting policies adopted for segment reporting are in line with the accounting policies of the Company. Segment revenue, segment expenses, segment assets and segment liabilities have been identified to segments on the basis of their relationship to the operating activities of the segment.

Inter-segment revenue is accounted on the basis of transactions which are primarily determined based on market /fair value factors.

Revenue, expenses, assets and liabilities which relate to the Company as a whole and are not allocable to segments on reasonable basis have been included under "unallocated revenue / expenses / assets / liabilities".



x. Share issue expenses

Share issue expenses are adjusted against the securities premium account as permissible under Section 52 of the Act, to the extent balance is available for utilization in the securities premium account. The balance of share issue expenses in excess of securities premium account, if any, are charged to Statement of Profit and Loss.

y. Material events

Material events occurring after the Balance Sheet date are taken into cognizance.



CLEducate Limited Notes to the Consolidated Financial Statements for the year ended March 31, 2015

3. Share capital

a) The Company has one class of shares i.e. Equity Shares [previous year three classes of shares i.e. Equity shares (Class-I), Compulsorily convertible 0.01% non cumulative preference shares (CCPS)(Class -II) and Optionally convertible 0.01% non cumulative preference shares (OCPS)(Class- III)], having aparvalue of ₹ 10 per share.

| Particulars | March 3 | 1,2015 | March 31, | 2014 |
|--|------------|-------------|------------|-------------|
| | Numbers | Amountin₹ | Numbers | Amountin₹ |
| Authorised | | | | |
| Equity shares of ₹ 10 each (previous year ₹ 10) with equal voting rights | 16,000,000 | 160,000,000 | 13,000,000 | 130,000,000 |
| Preference shares of ₹ 10 each (previous year ₹ 10) | - | - | 2,000,000 | 20,000,000 |
| | 16,000,000 | 160,000,000 | 15,000,000 | 150,000,000 |
| Issued, subscribed and fully paid up | | | | |
| Equity shares of ₹ 10 each (previous year | 11,645,155 | 116,451,550 | 9,417,810 | 94,178,100 |
| ₹ 10) with equal voting rights (Class -I) | | | | |
| Compulsorily convertible 0.01% non cumulative preference | - | - | 411,045 | 4,110,450 |
| shares (CCPS) of ₹ 10 each (previous year ₹ 10) (Class -II) | | | | |
| Optionally convertible 0.01% non cumulative preference | - | - | 88,955 | 889,550 |
| shares(OCPS) of ₹ 10 each (Previous year ₹ 10)(Class-III) | | | | |
| | | | _ | _ |
| | 11,645,155 | 116,451,550 | 9,917,810 | 99,178,100 |

b) Reconciliation of shares outstanding as at the beginning and at the end of the reporting period

1)Class-Ishares-Equityshares

| Particulars | March 31, 2015 | | March 31, 2014 | |
|--|----------------|-------------|----------------|------------|
| | Numbers | Amountin₹ | Numbers | Amountin₹ |
| At the beginning of reporting year | 9,417,810 | 94,178,100 | 9,417,810 | 94,178,100 |
| Add: Share issued during the year by way of: | | | | |
| -Allotment of share for a consideration in cash (Refer | 1,064,426 | 10,644,260 | - | - |
| footnotei) | | | | |
| -Allotment of share for a consideration other than in cash | 1,162,919 | 11,629,190 | - | - |
| (Refer footnote ii, iii and iv) | , ,,,,,, | | | |
| Outstanding at the end of the year | 11,645,155 | 116,451,550 | 9,417,810 | 94,178,100 |

Footnote i.

During the year, pursuant to Share Subscription and Amendment Agreement dated August 12, 2014 between the Company, individual promoters and a shareholder GPE (India) Limited, Mauritius the Company has issued 467,293 equity shares of Rs. 10 each at a price of Rs. 590 per share to GPE (India) Limited, Mauritius in two tranches of 230,000 equity shares and 237,293 equity shares on September 05, 2014 and September 16, 2014 respectively.

During the year, pursuant to the Share Subscription Agreement dated September 05, 2014 between the Company, individual promoters and a shareholder Housing Development Finance Corporation Limited (HDFC Limited) the Company has issued 594,233 equity shares of Rs. 10 each at a price of Rs. 590 per share to HDFC Limited on September 05, 2014.

Footnote ii.

The Board of Directors of the Company at its meeting held on August 11, 2014 proposed a scheme wherein eligible domestic shareholders of a subsidiary company, Career Launcher Education and Infrastructure Services ("CLEIS Investor") holding equity shares of CLEIS were given a "share swap option" to swap shares of CLEIS with shares of CL Educate Limited at an agreed share swap ratio. This share swap option was proposed with an objective to consolidate Company's shareholding in CLEIS.



CLEducate Limited Notes to the Consolidated Financial Statements for the year ended March 31, 2015

Pursuant to such share swap option, the Board of Directors of the Company at its meeting held on September 05, 2014 approved to allot 1 equity share of the Company of Rs. 10 each, for 2.10 equity shares of CLEIS held by the eligible CLEIS investors subject to adjustment and rounding up. Such swap ratio has been determined in accordance with the Relative Valuation Report obtained by the Company from a Category-1 Merchant Banker.

Pursuant to the resolutions passed by the Board of Directors at its meetings held on August 11 and September 05, 2014 and pursuant to the shareholders' approval to the scheme at the Annual General Meeting of the Company held on September 05, 2014, the Company issued 904,139 equity shares of Rs. 10 each at an effective price of Rs. 590 to CLEIS investors in lieu of 1,898,684 shares of CLEIS. Consequent to share swap, the Company now holds 97.99% shares in CLEIS as against 57.55% shares prior to the share swap.

Footnote iii

The Company has acquired third and last tranche of shares in GKP by payment of cash consideration and balance consideration amounting $\overline{\mathbf{x}}$ 13,856,863 is settled by issue of 23,486 equity shares at the price of $\overline{\mathbf{x}}$ 590 per share.

2) Class-II shares-CCPS

| Particulars | March 31, 2015 | | March 31, 2014 | |
|---|----------------|-----------|----------------|-----------|
| | Numbers | Amountin₹ | Numbers | Amountin₹ |
| At the beginning of the reporting year | 411,045 | 4,110,450 | 411,045 | 4,110,450 |
| Less: conversion into equity shares (refer footnote iv) | 411,045 | 4,110,450 | - | - |
| Outstanding at the end of the year | - | | 411,045 | 4,110,450 |

3) Class-III shares-OCPS

| Particulars | March 31, 2015 | | March 31, 2014 | |
|---|----------------|-----------|----------------|-----------|
| | Numbers | Amountin₹ | Numbers | Amountin₹ |
| At the beginning of the reporting year | 88,955 | 889,550 | 88,955 | 889,550 |
| Less: conversion into equity shares (refer footnote iv) | 88,955 | 889,550 | - | - |
| Outstanding at the end of the year | - | - | 88,955 | 889,550 |

Footnote iv

During the financial year 2012-13, the Company had issued 411,045, 0.01% Non-Cumulative Compulsorily Convertible Preference Shares (CCPS) of Rs. 10 each at a price of Rs. 200 per share termed as Class II and 88,955, 0.01% Non-Cumulative Optionally Convertible Preference Shares (OCPS) of Rs. 10 each issued at a price of Rs. 200 per share termed as Class III to GPE (India) Limited and Gaja Trustee Company Private Limited respectively.

Each holder of CCPS had to get his shares converted in to equity shares as per the terms of conversion stipulated in the addendum number 3 to the Share Subscription and Shareholders Agreement dated November 02, 2012 within 5 years from the closing date i.e. November 09, 2012. (The price of conversion is detailed below. Refer footnote D)

Each holder of OCPS had either to get his shares converted in to equity shares or redeemed in cash as per the terms of conversion stipulated in the addendum number 3 to the Share Subscription and Shareholders Agreement dated November 02, 2012 at any time. (The price of conversion is detailed below. Referfootnote D).

The Board of Directors at its meeting dated July 22, 2014 approved of the conversion of such CCPS and OCPS into equity shares of Rs. 10 each at a price of Rs. 425 per share. The details of the equity shares issued are as given below:

| Name of the Shareholder | Nature of Preference Sharesheld | No. of Preference Shares held | No. of Equity Share to be Issued |
|--------------------------------------|------------------------------------|----------------------------------|----------------------------------|
| GPE(India)Limited | OCPS | 411,045 | 193,433 |
| Gaja Trustee Company Private Limited | CCPS | 88,955 | 41,861 |



c) Terms/rights attached to equity shares

For the year ended March 31, 2015

A.Voting

Each holder of equity shares is entitled to one vote per share held.

B. Dividends

The Company declares and pays dividends in Indian rupees. The dividend proposed by the Board of Directors is subject to approval of the shareholders in ensuing Annual General Meeting except in the case where interim dividend is distributed. The Company has not distributed any dividend in the current period and previous year.

C. Liquidation

In the event of liquidation of the Company, the holders of equity shares shall be entitled to receive all of the remaining assets of the Company, after distribution of all preferential amounts, if any. Such distribution amounts will be in proportion to the number of equity shares held by the shareholders.

For the year ended March 31, 2014

A.Voting

1) Class-I shares-Equity shares: Each holder of these class of shares is entitled to one vote per share held.

2) Class-II shares-CCPS: These class of shares do not carry any voting rights.

3) Class-III shares-OCPS: These class of shares do not carry any voting rights.

B. Dividends

1) Class-I shares-Equity shares: The Company declares and pays dividends in Indian rupees. The dividend proposed by the Board of Directors is subject to approval of the shareholders in ensuing Annual General Meeting except in the case where interim dividend is distributed.

2) Class-II shares-CCPS: The Company declares and pays dividends in Indian rupees. CCPS had preferential right of dividend over equity shares in event of declaration of dividend. These shares carry dividend rate of 0.01%. The dividend is payable only when the Company declares dividend during a particular financial year.

3) Class-III shares-OCPS: The Company declares and pays dividends in Indian rupees. OCPS had preferential right of dividend over equity shares in event of declaration of dividend. These shares carry dividend rate of 0.01%. The dividend is payable only when the Company declares dividend during aparticular financial year.

C. Liquidation

1) Class-I shares-Equity shares: In the event of liquidation of the Company, the holders of equity shares shall be entitled to receive all of the remaining assets of the Company, after distribution of all preferential amounts, if any. Such distribution amounts will be in proportion to the number of equity shares held by the shareholders.

2) Class-II shares-CCPS: In the event of liquidation of the Company, the holders of CCPS shall be entitled to receive all of the remaining assets of the Company, after distribution of all preferential amounts, if any and before payment to equity shareholders. Such distribution amounts will be in proportion to the number of CCPS held by the shareholders up to the extent of agreed conversion amount of such shares.

3) Class-III shares-OCPS: In the event of liquidation of the Company, the holders of OCPS shall be entitled to receive all of the remaining assets of the Company, after distribution of all preferential amounts, if any and before payment to equity shareholders. Such distribution amounts will be in proportion to the number of OCPS held by the shareholders up to the extent of agreed redemption/conversion amount of such shares.



D. Other terms and conditions

1) Class-IIshares-CCPS:

On December 14, 2012, the Company had issued 411,045 class- II, 0.01% CCPS of ₹ 10 each.

Each share holder of CCPS had to get its share converted into equity share as per price of conversion mentioned below within 5 years from closing date i.e. November 9, 2012.

Conversion price 1:

If the Company raises additional funds of a minimum of \mathfrak{F} 100,000,000 through the issue of new shares within a period of 90 days i.e. February 7, 2013 from the closing date i.e. November 9, 2012, the CCPS shall be converted into equity shares at a price per share equal to the price per share of the new shares so issued in a manner to yield an IRR of 15% per annum, calculated on daily basis for the period from the closing date till the date on which new shares are so issued.

Conversionprice2:

If the Company does not raise additional funds within 90 days from the closing date or if the Company raises additional funds of less than \mathbf{E} 100,000,000 through the issue of new shares within a period of 90 business days from the closing date, the CCPS shall be converted into equity shares at a price per share based on aggregate equity valuation of such fund raised of less than \mathbf{E} 100,000,000 or 12.5 multiplied by the EBITDA as per audited consolidated financial statements of the Company and its subsidiaries for the twelve month period ended March 31, 2013, whichever is lower. If the consolidated audited EBITDA of the Company for the year ended March 31, 2013 is less than \mathbf{E} 360,000,000 or if audited consolidated financial statements are not made available to shareholder by December 30, 2013, shareholder shall have right, exercisable at its sole discretion at any time by written notice to the Company and the founders and the Company, to require the Company to convert all of their shareholding as Class-II shares-CCPS into such number of equity shares that ensures shareholder an internal rate of return of 15% on the investment amount calculated from the closing date upto the date of such conversion.

Founders and the Company, jointly and severally undertake and agree to shareholder, to procure third parties to acquire and purchase of all of the Class-II shares-CCPS held by shareholder at conversion price arrived in accordance with the shareholder agreement. In event such purchase by third party doesn't happen in 60 days of conversion, founders and the Company are jointly and severally liable to purchase the same at above mentioned conversion price.

Conversionprice3:

If for any reason whatsoever under applicable laws the Company is unable to undertake the conversion, shareholder shall have the right to seek the conversion of these shares at a price per equity share of ₹ 425.

If the Company subsequently raises additional fund through issue of new shares at a price per share lower than above conversion price, the the following conditions shall apply:

i. If shareholder has already exercised its options under above then the founders shall procure the Company to, and the Company shall take all reasonable steps to issue such number of additional equity shares to the shareholder as if the Class-II shares-CCPS had converted at a price per share equal to the price per share of such new shares. Such additional equity shares shall, subject to applicable laws be issued at no further cost to shareholder.

ii. If shareholder has not exercised its options under Conversion Price 1 and Conversion Price 2, then at shareholder's options, CCPS may be converted into equity shares of the Company at a price per share equal to the price of such new share.

2) Class-III shares-OCPS:

On December 14, 2012, the Company had issued 88,955 class-II, 0.01% OCPS of $\overline{\mathbf{T}}$ 10 each.

Each share holder of OCPS had to get his share converted into equity share or redeemed in cash as per price of conversion mentioned below at any time.

Conversion price 1:

If the Company raises additional funds of a minimum of $\overline{\ast}$ 100,000,000 through the issue of new shares within a period of 90 days i.e. February 7, 2013 from the closing date i.e. November 9, 2012, the OCPS shall be converted into equity shares at a price per share equal to the price per share of the new shares so issued in a manner to yield an IRR of 15% per annum, calculated on daily basis for the period from the closing date till the date on which the New Shares are so issued.



Conversionprice2:

If the Company does not raise additional funds within 90 days from the closing date or if the Company raises additional funds of less than \mathbf{E} 100,000,000 through the issue of new shares within a period of 90 business days from the closing date, the OCPS shall be converted into equity shares at a price per share based on aggregate equity valuation of such fund raised of less than \mathbf{E} 100,000,000 or 12.5 multiplied by the EBITDA as per audited consolidated financial statements of the Company and its subsidiaries for the twelve month period ended March 31, 2013, whichever is lower. If the consolidated audited EBITDA of the Company for the year ended March 31, 2013 is less than \mathbf{E} 360,000,000 or if audited consolidated financial statements are not made available to shareholder by December 30, 2013, shareholder shall have right, exercisable at its sole discretion at any time by written notice to the Company and the founders and the Company, to require the Company, to redeem all of their shareholding as Class-III shares-OCPS at a price that ensures shareholder an internal rate of return of 15% on the investment amount calculated from the closing date upto the date of such redemption.

Founders and the Company, jointly and severally undertake and agree to shareholder, to procure third parties to acquire and purchase of all of the Class-III shares-OCPS held by shareholder at conversion price arrived in accordance with shareholder agreement. In event such purchase by third party doesn't happen in 60 days of conversion, founders and the Company are jointly and severally liable to purchase the same at above mentioned conversion price.

Conversionprice3:

If for any reason whatsoever under applicable laws the Company is unable to undertake the conversion/redemption, shareholder shall have the right to seek the conversion of these shares at a price per equity share of ₹ 425.

If the Company subsequently raises additional fund through issue of new shares at a price per share lower than above conversion price, the the following conditions shall apply:

i. If shareholder has already exercised its options under above then the founders shall procure the Company to, and the Company shall take all reasonable steps to issue such number of additional equity shares to shareholder as if the Class-III shares-OCPS had converted at a price per share equal to the price per share of such new shares. Such additional equity shares shall, subject to applicable laws be issued at no further cost to shareholder.

ii. If shareholder has not exercised its options under Conversion Price 1 and Conversion Price 2, then at shareholder's options, The Class-III shares-OCPS may be converted into equity shares of the Company at a price per share equal to the price of such new share.

d) Shares held by the holding company/ultimate holding company and/or their associates/ subsidiaries and shareholders holding more than 5% shares in the Company.

1)Class-Ishares-Equityshares

| Name of share holders | March 31, 2015 | | March 31, 2014 | |
|------------------------------------|----------------|--------|----------------|--------|
| | Numbers | %held | Numbers | %held |
| Mr. Gautum Puri | 2,562,579 | 22.01% | 2,549,186 | 27.07% |
| Mr. Satya Narayanan R | 2,562,579 | 22.01% | 2,549,186 | 27.07% |
| Bilakes Consulting Private Limited | 1,245,193 | 10.69% | 786,859 | 8.36% |
| GPE(India)Limited | 1,426,473 | 12.25% | 765,747 | 8.13% |
| HDFCLimited | 594,233 | 5.10% | - | - |
| | 8,391,057 | 72.06% | 6,650,978 | 70.63% |

As per records of the Company, including its register of shareholders/members, the above shareholding represents both legal and beneficial ownershipsofshares.

2) Class-II shares-CCPS

| Name of share holders | March | 31, 2015 | March 31, 2014 | |
|-----------------------|---------|----------|----------------|---------|
| | Numbers | %held | Numbers | %held |
| GPE(India)Limited | - | - | 411,045 | 100.00% |
| | - | - | 411,045 | 100.00% |

As per records of the Company, including its register of shareholders/members, the above shareholding represents both legal and beneficial ownershipsofshares.



3) Class-III shares-OCPS

| Name of share holders | March 31, 2015 | | March 31, 2014 | |
|--------------------------------------|----------------|-------|----------------|---------|
| | Numbers | %held | Numbers | %held |
| Gaja Trustee Company Private Limited | - | - | 88,955 | 100.00% |
| | - | - | 88,955 | 100.00% |

As per records of the Company, including its register of shareholders/members, the above shareholding represents both legal and beneficial ownershipsofshares.

e) No class of shares have been issued as bonus shares and shares issued for consideration other than cash during the period of five years immediately preceding the reporting date except for one class of share for which aggregate value has been mentioned below:

1)Class-Ishares-Equityshares

| | March 31, 2015 | March 31, 2014 |
|---|----------------|----------------|
| | Numbers | Numbers |
| Equity shares allotted as fully paid-up pursuant to contracts for consideration other than cash | 1,826,951 | 670,032 |
| | 1,826,951 | 670,032 |

In addition, the Company has issued total equity shares in current period 7,675 of ₹ 10 each fully paid up (as on March 31, 2014 4,775 of ₹ 10 each fully paid up) during the period of five years immediately preceding the reporting date on exercise of options granted under the employee stock option plans wherein part consideration was received in form of employee services.

f) No class of shares have been bought back by the Company during the period of five years immediately preceding the reporting date.

Shares reserved for issue under options

g) Employees stock option schemes (ESOP) (refer note 42)

The Group has two stock option plans. Employee stock options are convertible into equity shares in accordance with the respective employees' stock option plans.

CLEducateLimited

Pursuant to the resolution passed by the Board of Directors at its meeting on March 6, 2008 and the Special Resolution passed by the members in the Extraordinary General Meeting held on March 31, 2008, the Company introduced "Career Launcher Employee Stock Options Plan 2008" which provides for the issue of 250,000 equity shares to employees of the Company and its subsidiaries. All the above options granted are planned to be settled in equity at the time of exercise and have maximum vesting period of 5 years from the date of respective grants. As at March 31, 2015 and March 31, 2014 the Company had 29,743 and 56,143 number of shares reserved for issue under the scheme respectively.

Pursuant to the resolution passed by the Board of Directors at its meeting held on January 28, 2014 and special resolution passed by the members in the Extraordinary General Meeting held on May 29, 2014, the Company renewed "Career Launcher Employee Stock Options Plan 2008" for a further period of one year i.e. from April 01, 2014 upto March 31, 2015 by Board and from May 30, 2014 upto May 29, 2015 by shareholders respectively. Subsequently, the Company has approved and adopted the amended "Career Launcher Employee Stock Options Plan 2008" in its Annual General Meeting held on September 5, 2014 and the same is valid for a period of 3 years.

Further, pursuant to the resolution passed by the Board of Directors at its meeting held on August 11, 2014 and resolution passed by the members in the Annual General Meeting held on September 05, 2014, the Company renewed "Career Launcher Employee Stock Options Plan 2008" for a further period till May 29, 2015.



Career Launcher Education Infrastructure and Services Limited

Pursuant to the resolution passed by the Board of Directors at its meeting on September 30, 2008, the subsidiary company introduced "CLEIS Employee Stock Options Plan 2008" which provides for the issue of 100,000 stock options to employees of the subsidiary company and its group companies/entities. All the above options granted are planned to be settled in equity at the time of exercise and have maximum vesting period of 3 years from the date of respective grants. As at March 31, 2015 and March 31, 2014 the subsidiary company had 71,000 and 71,000 number of shares reserved for issue under the scheme respectively. (Also refer to note 42).

Pursuant to the Special Resolution passed by the members in the Annual General Meeting held on September 30, 2013, and the resolution passed by the Board of Directors of the subsidiary company at its meeting on January 28, 2014, the subsidiary company renewed "CLEIS Employee Stock Options Plan 2008" for a further period of one year i.e. November 20, 2014 and March 31, 2015 respectively.

---Space intentionallyleftblank---



| 4. Reserves and Surplus | | |
|--|------------------------------|------------------------------|
| | March 31, 2015 Amount in₹ | March 31, 2014 Amount in₹ |
| 4.1. Securities premium | | |
| Opening balance | 913,417,025 | 802,960,734 |
| (+) Securities premium received/(adjusted) | | |
| -on issue of equity shares in cash | 617,076,080 | 350,000 |
| -on issue of equity shares consideration other than cash | 540,669,510 | - |
| (-) Adjustment for reclassification of capital reserve into goodwill/change in minority interest | (220,175,950) | 110,139,858 |
| (-) Share issue expenses | (11,220,468) | (33,567) |
| (+) Transfer from Class-II shares-CCPS conversion reserve | 4,831,186 | - |
| (+) Transfer from Class-III shares-OCPS redemption/conversion reserve | 1,045,526 | - |
| Closing balance (A) | 1,845,642,909 | 913,417,025 |
| 4.2. Class-II shares-CCPS conversion reserve (B) | | |
| Opening balance | 4,831,186 | 4,831,186 |
| (-) Transferred to securities premium during the year | (4,831,186) | - |
| Closing balance (B) | - | 4,831,186 |
| 4.3.Class-III shares-OCPS redemption/conversion reserve (C) | | |
| Opening balance | 1,045,526 | 1,045,526 |
| (-) Transferred to securities premium during the year | (1,045,526) | - |
| Closing balance (C) | - | 1,045,526 |
| 4.4. Capital reserves (Others) (D) | 19,939 | 19,939 |
| 4.5. General reserves (E) | 5,784,256 | 5,784,256 |
| 4.6. Foreign currency translation reserve | | |
| Opening balance | - | (3,272,445) |
| (+) Additional recognised in the current year | - | 9,470,918 |
| (-) Transferred to P&L during current year | | (6,198,473) |
| Closing balance (F) | | - |
| 4.7. Employee stock option outstanding | | |
| Gross employee stock compensation for options granted in earlier years | 9,327,206 | 8,473,256 |
| | 7,016,855 | 853,950 |
| (+) Gross compensation for options granted to employees of subsidiary (Refer footnote ii of note 47) | 22,841,122 | - |
| Closing balance (G) | 39,185,183 | 9,327,206 |
| 4.8. Surplus in the Consolidated Statement of Profit and Loss | | |
| Opening balance | 453,867,543 | 385,579,272 |
| (+) Net profit for the year | 209,845,514 | 147,997,191 |
| (+) Transferred from Foreign currency translation reserve | - | 6,198,473 |
| (-) Adjustment on account of change in minority interest | (580,772,529) | (85,907,393) |
| (+) Adjusted Depreciation on account of schedule II (refer footnote a) | (10,291,918) | - |
| (+) Schedule II adjustment of deferred tax (refer footnote a) | (1,699,164) | - |
| Closing balance (H) | 70,949,446 | 453,867,543 |
| Total reserves and surplus (A+B+C+D+E+F+G+H) | 1,961,581,733 | 1,388,292,681 |
| Footnote a: | | |

Footnote a:

Pursuant to the transitional provisions of Schedule II in respect of fixed assets where the remaining useful life is "Nil" as on April 1, 2014, their carrying amount aggregating $\overline{\tau}$ 10,291,918 and deferred tax thereon has been adjusted against the opening reserves.



5. Share application money pending allotment

There is no share application money pending allotment as at March 31, 2015.

For the year ended March 31, 2014

Share application money in the previous year represents shares to be issued to former promoters of G.K. Publications Private Limited for acquiring the third and last tranche of shares in G.K. Publications Private Limited by payment of consideration as stipulated in the investment agreement entered on November 12, 2011 with the former promoters of G.K. Publications Private Limited, including consideration by way of issue of equity shares of the Company of value ₹ 13,856,863, which had been recorded as 'share application money pending allotment' by the Company.

During the period, on July 22, 2014, 23,486 equity shares of ₹ 10 each have been issued to the former promoters of GK Publications Private Limited against the said share application money at a premium of ₹ 580 per share.

The terms/rights of such equity shares were same as those of existing class-I shares-equity shares [Refer note 3(b)].

6. Long-term borrowings

| | March 31, 2015 Amount in₹ | March 31, 2014 Amount in₹ | March 31, 2015 Amount in₹ | March 31, 2014 Amount in₹ |
|--|------------------------------|---------------------------------------|------------------------------|--------------------------------------|
| Term loans (secured) -From banks a) Vehicle loans (Refer footnote i) b) Other term loans (Refer footnote ii) | 1,250,290 44,439,184 | 1,765,482 17,400,482 | 1,692,994 51,738,842 | 1,068,711 47,718,368 |
| -From others a) Term Ioan (Refer footnote iii) Unsecured Ioans -From banks | 203,310,735 | 212,849,649 | 9,538,914 | 2,150,351 |
| a) Term Ioans (Refer footnote iv) b) From others (Refer footnote v) | - - 249,000,209 | 1,274,958 1,725,942 235,016,513 | 1,128,541 - 64,099,291 | 1,366,387 2,214,283 54,518,100 |
| The above amount includes Amount disclosed under the head "Other current liabilities" (Refer note 12) | - | - | (64,099,291) | (54,518,100) |
| Net amount | 249,000,209 | 235,016,513 | - | - |

Footnotes

i. Vehicle loans from banks are secured against hypothecation of concerned vehicles.

The repayment terms of the vehicle loans are as follows:

For amount outstanding as at March 31, 2015

| Loan | Outstanding Amount | Equal monthly instalment (EMI) | Rate of Interest | Date of Last EMI |
|--------|-----------------------|-----------------------------------|------------------|------------------|
| Loan 1 | Amount in₹ 429,473 | Amount in₹ 33,030 | 11.99% | May 7, 2016 |
| Loan 2 | 402,871 | 24,618 | 12.27% | July 9, 2016 |
| Loan 3 | 645,649 | 32,700 | 11.53% | January 5, 2017 |
| Loan 4 | 287,488 | 22,140 | 12.24% | June 14, 2016 |
| Loan 5 | 1,177,803 | 49,218 | 10.59% | June 10, 2017 |
| | 2,943,284 | | | |



For amount outstanding as at March 31, 2014

| Loan | Outstanding Amount Amount in₹ | Equal monthly instalment (EMI) Amount in₹ | Rate of Interest | Date of Last EMI |
|--------|-------------------------------------|---|------------------|------------------|
| Loan 1 | 752,948 | 33,030 | 11.99% | May 7, 2016 |
| Loan 2 | 633,268 | 24,618 | 12.27% | July 9, 2016 |
| Loan 3 | 944,579 | 32,700 | 11.53% | January 5, 2017 |
| Loan 4 | 503,398 | 22,140 | 12.24% | June 14, 2016 |
| | 2,834,193 | | | |

ii. Secured term loans from Bank

The Company had entered into a finance facility agreement with revised limit amounting ₹ 484,200,000 (previous year ₹ 366,900,000) with Kotak Mahindra Bank, under which various term loans and overdrafts have been availed at different times during the current and previous year. The term loans so availed comprises five loans ₹ 83,558,732,₹ 12,000,000,₹ 50,000,000 and ₹ 44,000,000. Yearend balances of these loans are ₹ Nil,₹

Theterm loansso availed comprises five loans ₹ 83,558,732, ₹ 12,000,000, ₹ 35,000,000, ₹ 50,000,000 and ₹ 44,000,000. Yearend balances of these loans are ₹ Nil, ₹ 3,126,045, ₹ 14,274,445, ₹ 34,777,536 ₹ 44,000,000 (previous year ₹ 26,726,611, ₹ 7,273,186 ₹ 31,119,053, ₹ Nil and ₹ Nil) respectively.

Interest rate:

These loans carry interest at Bank's base rate + 4.25% per annum ranging from 14% to 14.25% (previous year 14.% to 14.25%).

Repayment schedule:

The loan of ₹ 83,558,732 was repayable in 28 equal monthly installments of ₹ 3,515,379 (inclusive of interest) for which November 15, 2014 was the last installment date.

The loan of ₹ 12,000,000 is repayable in 36 equal monthly installments of ₹ 410,132 (inclusive of interest) for which November 10, 2015 is the last installment date.

The loan of ₹ 35,000,000 is repayable in 24 equal monthly installments of ₹ 1,684,587 (inclusive of interest) for which December 25, 2015 is the last installment date.

The loan of ₹ 50,000,000 is repayable in 24 equal monthly installments of ₹ 2,406,554 (inclusive of interest) for which July 25, 2016 is the last installment date.

The loan of ₹ 44,000,000 is repayable in 48 equal monthly installments of ₹ 1,207,890 (inclusive of interest) for which March 01, 2019 is the last installment date.

Primary security

This loan is secured by way of first and exclusive charge on all present and future current and moveable assets including moveable fixed assets of the Company.

1 Lien over fixed deposits of ₹ 45,000,000.

Collateral security

The loan is further secured by equitable mortgage on following properties of the Company:

- Plot No. 15-A , Block II , Knowledge Park, Greater Noida
- Plot No. 9A, Sector 27-A, Faridabad
- Office space No. 1 and 2, Third Floor, FC Road, Shivaji Nagar, Pune
- Unit No. 207, Second Floor, District Centre, Laxmi Nagar, Delhi
- Office Space No. 201, Second Floor, Business Point, Andheri West, Mumbai.
- Lien over fixed deposits of ₹ 110,000,000

The loan is further secured by personal guarantees of the promoter and directors (Satyanarayan R., Gautam Puri and Nikhil Mahajan) of the Company.

These loans are part of overall limit sanctioned by the bank to the Company, which comprise term loans above, overdraft facility upto \mathfrak{F} 355,000,000 (Previous year \mathfrak{F} 265,000,000) (disclosed in short term borrowings in the financial statements), cash management facility of \mathfrak{F} 2,500,000 (Previous Year \mathfrak{F} 2,500,000) and OD against credit card receivables of \mathfrak{F} 15,000,000 (unavailed). Securities mentioned above are securities provided by the Company for such overall limit.



iii. Secured term loans-from others

Secured term loan from others represents loan taken by Career Launcher Infrastructure Private Limited, a wholly owned subsidiary of Career Launcher Education Infrastructure and Services Limited, the subsidiary of CL Educated Limited.

The secured loans are secured by way of:

a) First Equitable Mortgage of Land and Building of projects

1. Indus World School (IWS), off. Bypass Road, Near County Walk Township, Jhalaria, Indore.

2. IWS - PlanetCity, Vill. Mujgahan, Old Dhamtari Road, Raipur.

3. IWS - Village Yeolawadi, Taluka Haveli, District Pune and construction thereon, present and future.

b) First charge on all receivables, present and future, arising from the above mentioned projects, from Indus world school, located at 9, Sanyogitaganj, Near Mission Hospital, Chhawani, Indore and all other schools that are being run by Nalanda Foundation.

c) First charge on all bank accounts of CLIP, including without limitation to the project account/trust and retention account/escrow accounts, debt service reserve account and any other accounts wherever mentioned.

d) First charge on all receivables of CLIP via an escrow mechanism.

e) First charge on all bank accounts of Career Launcher Education Infrastructure and Services Limited (CLEIS), the holding company, including without limitation to Project account/Trust and retention account/Escrow account Debt service reserve account and any other accounts wherever mentioned.

f) First charge on all receivables of CLEIS, the holding company, via an escrow mechanism.

g) First charge on bank accounts of Nalanda Foundation related to all schools under Nalanda Foundation.

h) First charge on all receivables of Nalanda Foundation, via an escrow mechanism.

i) Pledge of 51% shares of CLIP held by CLEIS, the holding company.

j) Corporate guatantee from CL Educate Limited (CL), the ultimate holding company, and CLEIS, the holding company.

k) Personal guatantees of Mr. Satya Narayanan R., Mr. Gautam Puri, Mr. Sujit Bhattacharyya, Mr. Sreenivasan R., Mr. Shiv Kumar Ramachandran and Mr. Nikhil Mahajan.

I) Undertaking from CLEIS, the holding company to the effect that: 1.) they will continue to hold at least 51% of equity share capital of CLIP throughout the tenor of the loan 2.) to provide funds by way of additional equity/unsecured loans to CLIP for project completion and meeting cost overruns of the project if any including interest and principal repayments.

m) Undertaking from CL, the ultimate holding company, to the effect that: 1.) they will continue to hold at least 51% of equity share capital of CLEIS, the holding company, throughout the tenor of the loan 2.) to provide funds by way of additional equity/unsecured loans to CLIP for project completion and meeting cost overruns of the project if any including interest and principal repayments.

n) Undertaking from Nalanda Foundation that payment to CLIP towards payment of loans will be made prior to any other payments after day to day expenses are met.

o) Any other security of equivalent or higher amount that may be acceptable to the lender, HDFC Limited. There is no other security demanded by the lenders as at March 31, 2015 & March 31, 2014.

Rate of interest

Rate of interest shall be variable and linked to HDFC's Corporate Prime Lending Rate (CPLR) and shall be lower than the same by 325 basis points. The applicable interest rate will be reviewed/reset on monthly basis i.e. on first day of every calender month.



Terms of repayment

The loan shall be repaid by way of 32 unequal quarterly instalments with the first instalment falling due on February 28, 2015.

Aggregate amount of loans guaranteed by directors of the Company ₹ 599,625,885 (previous year ₹ 605,873,177) [Includes amount of ₹ 61,277,756 (previous year ₹ 52,083,002) disclosed under other current liabilities as current maturities of long term borrowing (Refer note 12)] and short term borrowings amounting ₹ 290,598,210 (previous year ₹ 321,814,102) (Refer note 10).

iv. Unsecured loan from Bank

The term loans so availed of ₹ 4,000,000. Year end balances of these loans are ₹ 1,128,541 (previous year ₹ 2,641,345).

Interest rate:

These loans carry interest at Bank's base rate + 7.75% per annum i.e. 17.50% (previous year 17.50%).

Repayment schedule:

The loan is repayable in 36 equal monthly installments of ₹ 143,608 (inclusive of interest) for which January 5, 2016 is the last installment date.

v. Unsecured loan from others

The term loans so availed comprises loans₹ 4,000,000 and ₹ 3,500,000. Year end balances of these loans are ₹ Niland ₹ Nil (previous year ₹ 2,154,329 and ₹ 1,785,896) respectively.

Interest rate:

The loans of ₹ 4,000,000 and ₹ 3,500,000 carry interest at fixed rate of 19.64% and 19.53% respectively (previous year 19.64% and 19.53% respectively).

Repayment schedule:

The loan of ₹ 4,000,000 was repayable in 36 equal monthly installments of ₹ 188,247 in 1st year, 132,628 in 2nd year and 106,598 in 3rd year (inclusive of interest) for which January 7, 2016 is the last installment date. However, the same has been pre paid during the year.

The loan of ₹ 3,500,000 was repayable in 36 equal monthly installments of ₹ 170,432 in 1st year, 118,561 in 2nd year and 81,511 in 3rd year (inclusive of interest) for which January 5, 2016 is the last installment date. However, the same has been pre paid during the year.

7. Deferred tax (liabilities)/ assets

In accordance with Accounting Standard 22 on 'Accounting for Taxes on Income' decrease in Deferred Tax Liability of \gtrless 6,095,118 for the current year has been recognised as benefit in the Consolidated Statement of Profit and Loss. The tax effect of significant timing differences as at March 31, 2015 that reverse in one or more subsequent years gave rise to the following net Deferred Tax Liability as at March 31, 2015.

| | March 31, 2015 Amount in₹ | (Charge)/benefit Amount in₹ | March 31, 2014 Amount in₹ |
|--|------------------------------|--------------------------------|------------------------------|
| Deferred tax assets | | | |
| On account of | | | |
| Unabsorbed Losses | 39,750,355 | 10,034,106 | 29,716,249 |
| Provision for gratuity | 5,257,500 | 781,442 | 4,476,058 |
| Provision for bonus | 1,172,520 | (488,806) | 1,661,326 |
| Provision for leave encashment | 3,675,880 | 1,279,355 | 2,396,525 |
| Provision for investment impairment | 21,742 | 406 | 21,336 |
| Provision for loans and advances | 13,974,092 | 160,374 | 13,813,718 |
| Provision for incentive | 3,771,030 | 3,771,030 | - |
| Provision for obsolete inventory | 193,119 | 193,119 | - |
| Provision for doubtful debts & Advance | 716,975 | 383,109 | 333,866 |
| Provision for sales incentive | 100,587 | (112,682) | 213,269 |
| Provision for sales return | 552,723 | 135,573 | 417,150 |
| Unrealised foreign exchange loss | 110,786 | 110,786 | - |
| Total deferred tax assets | 69,297,309 | 16,247,812 | 53,049,497 |
| | | | |
| Deferred tax liabilities | | | |
| On account of depreciation | 84,904,055 | 10,152,694 | 74,751,361 |
| Total deferred tax liabilities | 84,904,055 | 10,152,694 | 74,751,361 |
| Net deferred tax (liabilities) | (15,606,746) | 6,095,118 | (21,701,864) |



| Deferred Tax Liabilities Add: Transfer to retained earnings on account of Schedule II adjustments (Refer note 4) | (15,606,746) 337,425 | | |
|--|-------------------------|----------------|----------------|
| Net deferred tax liabilities | (15,269,321) | | |
| Deferred tax benefit for the year | 6,095,118 | | |
| Add: Transfer from retained earnings on account of Schedule II adjustments | 2,036,590 | | |
| Net deferred tax benefit for the year | 8,131,708 | | |
| | | | |
| Presentation in the financial statements as per tax jurisdictions: | | March 31, 2015 | March 31, 2014 |
| | | Amount in₹ | Amount in₹ |
| Total deferred tax assets of net deferred tax assets jurisdiction entities | | 3,279,534 | 1,600,942 |
| Tradit defense dans link litter of sont defense dans link litter i sind distance sonthing | | | |
| Total deferred tax liabilities of net deferred tax liabilities jurisdiction entities | | (18,548,855) | (23,302,806) |
| Net deferred tax liability shown in the Balance Sheet | | (15,269,321) | (21,701,864) |

Net deferred tax assets and net deferred tax liabilities as shown in different entities have not been setted off considering the provisions of AS-22.

| | | March 31, 2015 Amount in₹ 2,590,000 | March 31, 2014 Amount in₹ 1,190,000 |
|------------------------------|-----------------------------------|---|--|
| | | 2,590,000 | 1,190,000 |
| | | | |
| Long | -term | Short | -term |
| March 31, 2015 Amount in₹ | March 31, 2014 Amount in₹ | March 31, 2015 Amount in₹ | March 31, 2014 Amount in₹ |
| | - | 22,484,466 | 23,731,717 |
| - | - | 22,484,466 | 23,731,717 |
| | - | 1,788,747 | 1,350,000 |
| | March 31, 2015 Amount in₹ - | Amount in₹ Amount in₹ | Amount in₹ 2,590,000 < |

| Provision for employees benefit | | | | |
|----------------------------------|------------|------------|------------|------------|
| Gratuity (Refer note 44) | 18,101,534 | 11,931,276 | 400,514 | 252,171 |
| Leave encashment (Refer note 44) | 10,965,812 | 8,460,895 | 356,821 | 343,672 |
| Total C | 29,067,346 | 20,392,171 | 757,335 | 595,843 |
| Total (A+B+C) | 29,067,346 | 20,392,171 | 25,030,548 | 25,677,560 |

Footnote:

Н

| | March 31, 2015 Amount in₹ | March 31, 2014 Amount in₹ |
|---------------------------------------|------------------------------|------------------------------|
| Opening balance | 1,350,000 | 998,559 |
| (+) Additions during the year | 1,788,747 | 1,350,000 |
| (-) Utilised/reversed during the year | (1,350,000) | (998,559) |
| Closing balance | 1,788,747 | 1,350,000 |

---Space intentionally left blank---



| 10.Short-termborrowings | | |
|--|-----------------------------|-----------------------------|
| | March 31, 2015 Amountin₹ | March 31, 2014 Amountin₹ |
| Secured, from bank, repayable on demand | | |
| -Cash credit (Refer footnote i) | 309,428,079 | 340,778,493 |
| Unsecured loans repayable on demand from related parties (Refer note 40) | - | 25,000 |
| Netamount | 309,428,079 | 340,803,493 |

Footnotes:

i. Details of these loans are as follows: For the year ended March 31, 2015

Cash credit represents two loans from Kotak Mahindra Bank taken by CL Educate Limited and G.K. Publications Private Limited and two loans from IndusInd Bank taken by Kestone Integrated Marketing Services Private Limited and G.K. Publications Private Limited which are repayable on demand.

Cash credit from Kotak Mahindra Bank-Ioan 1

It carries interest rate of bank's base rate plus 4.50 % ranging from 14% to 14.25% calculated on monthly basis on the actual amount utilised.
 Security details: Refer footnote ii of note 6.

Cash credit from Kotak Mahindra Bank- Ioan 2

1. This loan represents the limit availed out of the total fund limit of ₹ 15,000,000 (Previous year ₹ 15,000,000). The loan is secured by the following:

Securitydetails:

Primarysecurity

First and exclusive charge on all present and future current and movable assets including movable fixed assets of the G.K. Publication Private Limited.

Collateral Security:

Lien over the fixed deposit of ₹ 15,000,000. The loan is further secured by personal guarantees of Mr. Satya Narayanan, Mr. Gautam Puri and Mr. Nikhil Mahajan. The facility carries an interest rate of bank's base rate + 4.25% per annum payable on monthly basis.

Cash credit from IndusInd Bank- Ioan 1

1. It carried interest rate of base rate plus 3%-4.25% ranging from 14% to 15%.

2. Security details:

PrimarySecurity

First and exclusive charge on entire current assets of Kestone Integrated Marketing Services Private Limited both present and future.

Collateral Security

First and exclusive charge on movable fixed assets of Kestone both present and future.

3. Personnel guaranteed by directors of the Kestone Integrated Marketing Services Private Limited amounting ₹ 40,053,705.

4. Corporate guarantee of CL Educate Limited (Holding Company).

5. Lien on fixed deposits amounting to ₹ 15,000,000 (Previous year ₹ 15,000,000).

Cash credit from IndusInd Bank- Ioan 2

1. Unsecured loan from bank represents over draft facility from IndusInd Bank in the current year. The above amount represents the limit availed out of the total fund limit of \mathfrak{T} 19,000,000 (previous year \mathfrak{T} 19,000,000).

2. The facility carries an interest rate of Bank's fixed deposit rate + 1.75% per annum payable on monthly basis.

3. The above loan is repayable by February 20, 2016 or maturity date of underlying fixed deposits, whichever is earlier.



For the year ended March 31, 2014

Cash credit represents three loans from Kotak Mahindra Bank taken by CL Educate Limited, CL Media Private Limited and G.K. Publications Private Limited and two loans from IndusInd Bank taken by Kestone Integrated Marketing Services Private Limited and G.K. Publications Private Limited which are repayable on demand.

Cash credit from Kotak Mahindra Bank- loan 1

- 1. It carries interest rate of base rate plus 4.50 % ranging from 14% to 14.25%.
- 2. Security details: Refer footnote ii of note 6.

Cash credit from Kotak Mahindra Bank- Ioan 2

- 1. It carries interest rate of base rate plus 3.75 %.
- 2. Security details: Refer footnote ii of note 6.

Cash credit from Kotak Mahindra Bank- Ioan 3

1. This loan represents the limit availed out of the total fund limit of ₹ 15,000,000 (Previous year ₹ NIL). The loan is secured by the following:

Security details:

Primarysecurity First and exclusive charge on all present and future current and movable assets including movable fixed assets of the Company.

Collateral Security:

Lienover the fixed deposit of ₹ 15,000,000. The loan is further secured by personal guarantees of Mr. Satya Narayanan, Mr. Gautam Puri and Mr. Nikhil Mahajan. The facility carries an interest rate of bank's base rate + 4.25% per annum payable on monthly basis.

1. It carried interest rate of base rate plus 3%-4.25% ranging from 14% to 15%.

2. Security details:

Primary Security First and exclusive charge on entire current assets of Kestone Integrated Marketing Services Private Limited both present and future.

Collateral Security

First and exclusive charge on movable fixed assets of the Company both present and future.

3. Personal guarantee of Mr. Nikhil Mahajan and Mr. Gautam Puri, Directors of Kestone Integrated Marketing Services Private Limited.

4. Corporate guarantee of CL Educate Limited (Holding Company).

5. Lien on fixed deposits amounting to \mathbb{R} 15,000,000 (Previous year \mathbb{R} 13,000,000).

Cash credit from IndusInd Bank- Ioan 2

1. Unsecured loan from bank represents over draft facility from IndusInd Bank in the current year. The above amount represents the limit availed outof the total fundlimit of ₹ 19,000,000 (previous year ₹ NIL).

2. The facility carries an interest rate of Bank's fixed deposit rate + 1.75% per annum payable on monthly basis.

3. The above loan is repayable by February 20, 2015 or maturity date of underlying fixed deposits, whichever is earlier.



| 11. Trade payables | | |
|--|--|--|
| Trade payable (refer footnote i and note 43) | March 31, 2015 Amountin₹ 200,181,872 | March 31, 2014 Amountin₹ 169,853,087 |
| | 200,181,872 | 169,853,087 |
| Footnotei Includes amount due to related party. | | |
| | | |
| 12. Other current liabilities | | |
| | March 31, 2015 Amountin₹ | March 31, 2014 Amountin₹ |
| Current maturities of long term borrowing (Refer note 6) | 64,099,291 | 54,518,100 |
| Interest accrued but not due on borrowings | 686,390 | 386,041 |
| Income received in advance (Unearned revenue) | 197,548,609 | 169,120,223 |
| Payables for expenses (Refer note 43) | | |
| -To related party (Refer note 40) | 5,000 | 356,547 |
| -To others | 69,454,232 | 62,690,130 |
| Employeesrelated payables | 86,327,539 | 79,029,693 |
| Payable for fixed assets (Refer note 43) | 17,185,736 | 6,289,084 |
| Advancefromcustomers | 6,821,892 | 2,051,205 |
| Advance received against sale of fixed assets | 14,547,181 | 5,350,000 |
| Securityfromcustomers | - | 200,000 |
| Statutory dues payable | 21,397,612 | 25,146,047 |
| | 478,073,482 | 405,137,070 |

-----Space intentionally leftblank-----



CL Educate Limited

Notes to Consolidated Financial Statements for the year ended March 31, 2015

13. Fixed assets- Tangible assets*#

| | Gross block (at cost) Accumulated depreciation | | | | | Accumulated depreciation | | | | Net block |
|-------------------------------|--|------------------------------|---------------------------|-------------------------|------------------------|------------------------------|------------|----------------------------------|-------------------------|-------------------------|
| Particulars | As at April 1, 2014 | Additions during the year | Disposals/ Adjustments | As at March 31, 2015 | As at April 1, 2014 | Depreciation for the year | Disposals | Adjustment as per Schedule II | As at March 31, 2015 | As at March 31, 2015 |
| Land - freehold | 105,323,520 | - | - | 105,323,520 | - | - | - | - | - | 105,323,520 |
| Land - Leasehold (Refer | 20,043,350 | - | - | 20,043,350 | 2,158,973 | 222,481 | - | - | 2,381,454 | 17,661,896 |
| footnotei) | | | | | | | | | | |
| Buildings (Refer footnote ii) | 585,607,047 | - | - | 585,607,047 | 34,144,187 | 9,249,981 | - | - | 43,394,168 | 542,212,879 |
| Building Improvements | 9,072,717 | - | - | 9,072,717 | 8,132,667 | 433,863 | | 349,318 | 8,915,848 | 156,869 |
| Plantandmachineries | 12,329,595 | 1,964,563 | - | 14,294,158 | 5,955,259 | 991,127 | - | - | 6,946,386 | 7,347,772 |
| Leasehold Improvement | 25,044,158 | 5,832,046 | 1,250,171 | 29,626,033 | 17,554,724 | 5,137,895 | 1,250,171 | - | 21,442,448 | 8,183,585 |
| Furniture and fixtures | 27,200,340 | 16,208,177 | 2,109,884 | 41,298,633 | 14,491,179 | 3,318,889 | 2,070,989 | 60,561 | 15,799,640 | 25,498,993 |
| Officeequipments | 37,587,692 | 12,307,071 | 4,986,291 | 44,908,472 | 14,665,774 | 6,602,595 | 4,609,795 | 7,635,198 | 24,293,772 | 20,614,700 |
| Computers | 59,595,813 | 56,683,420 | 20,904,499 | 95,374,734 | 40,057,641 | 22,521,962 | 13,648,319 | 1,986,367 | 50,917,651 | 44,457,083 |
| Vehicles | 20,634,788 | 1,737,089 | 240,730 | 22,131,147 | 9,412,352 | 2,627,107 | 238,252 | 260,474 | 12,061,681 | 10,069,466 |
| Total | 902,439,020 | 94,732,366 | 29,491,575 | 967,679,811 | 146,572,756 | 51,105,900 | 21,817,526 | 10,291,918 | 186,153,048 | 781,526,763 |

*Certain tangible assets, are subject to charge to secured borrowings of group companies referred in notes as secured term loans from others and secured term loans from banks and bank overdrafts in the current and previous year. (Refer note 6)

#'Pursuant to the transitional provisions of Schedule II in respect of fixed assets where the remaining useful life is "Nil" as on April 1, 2014, their carrying amount aggregating 🕈 10,291,918 and deferred tax thereon has been adjusted against the opening reserves.

Footnote:

i. Building includes 5 shares of ₹ 50 each being the cost of shares in Tardeo Air conditioned Market Building Cooperative Society Limited, Mumbai.

ii. Land measuring 20,007 square metres has been acquired by the Company under a lease agreement with Greater Noida Industrial Development Authority for a lease period of 90 years commencing from July 20, 2004. The premium paid on the land and other expenses incidental to the acquisition are amortised over the period of the lease.

iii. Pursuant to the board resolution dated October 31, 2012, the holding company had classified freehold land of ₹ 51,864,647 located at Faridabad, as fixed assets held for sale under other current assets. Further, fixed assets aggregating ₹ 800,000 are also classified as held for sale in current year. * During the FY 2012-13, CLIP, a subsidiary company has entered into agreements with various parties to sale lands located at Faridabad and Amrisar. The same have been shown as "Assets held for sale" under the head "Other Current Assets. (Refer note 21)

-----Space intentionally left blank-----



CLEducate Limited

Notes to Consolidated Financial Statements for the year ended March 31, 2015

Previous year

| | | Gross bloc | k (at cost) | | | Accumulated | depreciation | | Netblock |
|--|------------------------|------------------------------|---------------------------|-------------------------|------------------------|------------------------------|---------------------------|-------------------------|-------------------------|
| Particulars | As at April 1, 2013 | Additions during the year | Disposals/ Adjustments | As at March 31, 2014 | As at April 1, 2013 | Depreciation for the year | Disposals/ Adjustments | As at March 31, 2014 | As at March 31, 2014 |
| Land - freehold | 105,323,520 | - | - | 105,323,520 | - | - | - | - | 105,323,520 |
| Land - Leasehold (Refer footnote i) | 20,043,350 | - | - | 20,043,350 | 1,936,492 | 222,481 | - | 2,158,973 | 17,884,377 |
| Buildings (Refer footnote ii) | 585,607,047 | - | - | 585,607,047 | 24,486,049 | 9,658,138 | - | 34,144,187 | 551,462,860 |
| Building Improvements | 9,072,717 | - | - | 9,072,717 | 6,041,468 | 2,091,199 | - | 8,132,667 | 940,050 |
| Plant and machineries | 12,092,994 | 614,980 | 378,379 | 12,329,595 | 5,313,919 | 879,137 | 237,797 | 5,955,259 | 6,374,336 |
| Leasehold Improvement | 23,818,132 | 5,246,149 | 4,020,123 | 25,044,158 | 16,499,744 | 5,072,467 | 4,017,487 | 17,554,724 | 7,489,434 |
| Furniture and fixtures | 24,939,651 | 2,616,804 | 356,115 | 27,200,340 | 12,798,326 | 2,002,653 | 309,800 | 14,491,179 | 12,709,161 |
| Office equipments | 35,797,150 | 2,862,586 | 1,072,044 | 37,587,692 | 11,734,682 | 3,608,209 | 677,117 | 14,665,774 | 22,921,918 |
| Computers | 57,423,147 | 3,682,572 | 1,509,906 | 59,595,813 | 32,298,824 | 9,079,222 | 1,320,405 | 40,057,641 | 19,538,172 |
| Vehicles | 20,634,788 | - | - | 20,634,788 | 7,371,745 | 2,040,607 | - | 9,412,352 | 11,222,436 |
| Total | 894,752,496 | 15,023,091 | 7,336,567 | 902,439,020 | 118,481,249 | 34,654,113 | 6,562,606 | 146,572,756 | 755,866,264 |

Certain tangible assets, are subject to charge to secured borrowings of group companies referred in notes as secured term loans from others and secured term loans from banks and bank overdrafts in the current and previous year. (See note 6).

Footnote:

i. Land measuring 20,007 square metres has been acquired by the Company under a lease agreement with Greater Noida Industrial Development Authority for a lease period of 90 years commencing from July 20, 2004. The premium paid on the land and other expenses incidental to the acquisition are amortised over the period of the lease.

ii. Building includes 5 shares of ₹ 50 each (Previous year 5 shares of 🤻 50 each) being the cost of shares in Tardeo Air conditioned Market Building Cooperative Society Limited, Mumbai.

iii. Pursuant to the board resolution dated October 31, 2012, the holding company had classified freehold land of ₹ 51,864,647 located at Faridabad, as fixed assets held for sale under other current assets. During the FY 2012-13, CLIP, a subsidiary company has entered into agreements with various parties to sale lands located at Faridabad and Amrisar. The same have been shown as "Assets held for sale" under the head "Other Current Assets. (refer note 21)

-----Space intentionally leftblank-----



CLEducate Limited

Notes to Consolidated Financial Statements for the year ended March 31, 2015

14. Fixed assets- Intangible assets*

| Particulars | | Gross bloc | k (at cost) | | | Accumulated | amortisation | | Netblock |
|--|------------------------|------------|---------------------------|-------------------------|------------------------|--------------|--------------|-------------------------|-------------------------|
| | As at April 1, 2014 | Additions | Disposals/ Adjustments | As at March 31, 2015 | As at April 1, 2014 | Amortisation | Disposals | As at March 31, 2015 | As at March 31, 2015 |
| Intellectualpropertyrights and trademarks | 166,147,995 | - | - | 166,147,995 | 67,557,786 | 13,661,648 | - | 81,219,434 | 84,928,561 |
| Computer softwares | 15,201,192 | 976,693 | - | 16,177,885 | 11,902,684 | 1,090,056 | - | 12,992,740 | 3,185,145 |
| License fees | 14,436,000 | 14,999,258 | - | 29,435,258 | 10,280,492 | 5,735,715 | - | 16,016,207 | 13,419,051 |
| Content development | 1,722,707 | 20,500,000 | - | 22,222,707 | 35,172 | 3,103,022 | - | 3,138,194 | 19,084,513 |
| CAT Online Module | 1,830,150 | 5,810,920 | - | 7,641,070 | 1,830,150 | 1,691,927 | - | 3,522,077 | 4,118,993 |
| WebSite | 3,584,770 | - | - | 3,584,770 | 3,568,743 | 6,000 | - | 3,574,743 | 10,027 |
| Education Manual | 2,750,000 | - | - | 2,750,000 | 2,750,000 | - | - | 2,750,000 | - |
| Non-compete fees | 5,000,000 | - | - | 5,000,000 | 2,500,000 | 1,000,000 | - | 3,500,000 | 1,500,000 |
| Total | 210,672,814 | 42,286,871 | | 252,959,685 | 100,425,027 | 26,288,368 | - | 126,713,395 | 126,246,290 |

*Certain intangible assets, are subject to charge to secured borrowings of group companies referred in notes as secured term loans from others and secured term loans from banks and bank overdrafts in the current and previous year (Refer note 6 and 10)

-----Space intentionally leftblank-----





CL Educate Limited

Notes to Consolidated Financial Statements for the year ended March 31, 2015

Previous year

| | | Gross bloc | k (at cost) | | | Accumulated | amortisation | | Netblock |
|---|------------------------|------------------------------|---------------------------|-------------------------|------------------------|------------------------------|---------------------------|-------------------------|-------------------------|
| Particulars | As at April 1, 2013 | Additions during the year | Disposals/ Adjustments | As at March 31, 2014 | As at April 1, 2013 | Amortisation for the year | Disposals/ Adjustments | As at March 31, 2014 | As at March 31, 2014 |
| Intellectualpropertyrights andtrademarks | 166,147,995 | - | - | 166,147,995 | 51,920,781 | 15,637,005 | - | 67,557,786 | 98,590,209 |
| Computer softwares | 13,345,440 | 1,934,052 | 78,300 | 15,201,192 | 10,693,172 | 1,268,762 | 59,250 | 11,902,684 | 3,298,508 |
| License fees | 12,236,000 | 2,200,000 | - | 14,436,000 | 8,183,652 | 2,096,840 | - | 10,280,492 | 4,155,508 |
| Content development | - | 1,722,707 | - | 1,722,707 | - | 35,172 | - | 35,172 | 1,687,535 |
| CAT Online Module | 1,830,150 | - | - | 1,830,150 | 1,830,150 | - | - | 1,830,150 | - |
| Web Site | 3,584,770 | - | - | 3,584,770 | 3,562,743 | 6,000 | - | 3,568,743 | 16,027 |
| Education Manual | 2,750,000 | - | - | 2,750,000 | 2,750,000 | - | - | 2,750,000 | - |
| Non-compete fees | 5,000,000 | - | - | 5,000,000 | 1,500,000 | 1,000,000 | | 2,500,000 | 2,500,000 |
| Total | 204,894,355 | 5,856,759 | 78,300 | 210,672,814 | 80,440,498 | 20,043,779 | 59,250 | 100,425,027 | 110,247,787 |

*Certain intangible assets, are subject to charge to secured borrowings of group Companies referred in notes as secured term loan from others and secured term loans from banks and bank overdrafts in the current and previous year. (See note 6).

-----Space intentionally left blank-----



| 15. Non-current investments | | |
|---|--------------------------------|--------------------------------|
| | March 31, 2015 Amountin₹ | March 31, 2014 Amountin₹ |
| Investment property | | |
| (Non-trade, valued at cost less accumulated depreciation) | | |
| Cost of building | 13,113,500 | 13,113,500 |
| Less: Accumulated depreciation | 1,614,568 | 1,407,690 |
| | 11,498,932 | 11,705,810 |
| Equity shares in companies (Non-trade, un-quoted, at cost) | | |
| 909 (Previous year 909) fully paid up equity shares of ₹ 10 each of Threesixtyone Degree Minds Consulting Private Limited | 5,000,000 | 5,000,000 |
| 50,000 (Previous year 50,000) shares of ₹ 10 each fully paid up in Investment in Energy Plantation Project Private Limited | 500,000 | 500,000 |
| | 5,500,000 16,998,932 | 5,500,000 17,205,810 |

The aggregate book value of unquoted non current investment are as follows:

| | March 31, 2015 | March 31, 2014 |
|---|----------------|----------------|
| | Amountin₹ | Amountin₹ |
| Aggregate book value of unquoted non current investment | 5,500,000 | 5,500,000 |

There are no significant restrictions on the right of ownership, realisability of investments or the remittance of income and proceeds of disposal.

---Space intentionally left blank---



| 16. Loans and advances | | | | | | |
|--|-----------------------------|-----------------------------|-----------------------------------|----------------------------------|--|--|
| | Long-te | erm | Short-te | erm | | |
| | March 31, 2015 Amountin₹ | March 31, 2014 Amountin₹ | March 31, 2015 Amountin₹ | March 31, 2014 Amountin₹ | | |
| Unsecured, considered good, unless otherwise stated | | | | | | |
| Capital advances(A)Advance to suppliers(B) | 13,402,140 - | 13,603,568 - | - 9,875,131 | - 4,314,156 | | |
| Loans and advances to related parties (Refer (C) note 40) | - | - | 456,916,377 | 419,326,387 | | |
| Security deposits | | | | _ | | |
| -Considered good -Considered doubtful | 16,086,950 636,266 | 12,294,444 436,266 | 25,861,456 - | 23,924,820 | | |
| Less: Provision for doubtful balances | 16,723,216 (636,266) | 12,730,710 (436,266) | 25,861,456 - | 23,924,820 | | |
| (D) | 16,086,950 | 12,294,444 | 25,861,456 | 23,924,820 | | |
| Balances recoverable from government authorities -Considered good (E) | 21,302,000 | 21,302,000 | 2,379,422 | 435,153 | | |
| Advance income-tax [(net of provision for (F) tax of ₹ 262,540,460) (Previous year ₹ 196,651,948)] | 110,464,864 | 117,776,886 | - | - | | |
| MAT credit entitlement(G)Intercorporate deposits(H)Prepaid expenses(I) | 52,376,468 | 39,772,736 | - - 97,335,549 | - 121,634 108,972,658 | | |
| Loans and advances to employees (J) Loan and advances to franchisees (K) Others | 76,000 - | 2,071,834 - | 7,306,522 70,000 | 1,889,560 70,000 | | |
| -Gratuity Assets (Including balances of Trust) - Receivable from others (good) | 438,096 | 411,802 | 13,651 30,881,809 | 220,147 2,670,141 | | |
| - Receivable from others (doubtful) | - 438,096 | - 411,802 | 40,224,409 71,119,869 | 40,224,409 43,114,697 | | |
| Less: Provision for doubtful balances Sub total (L) | 438,096 | 411,802 | (40,224,409) 30,895,460 | (40,224,409) 2,890,288 | | |
| Total (A+B+C+D+E+F+G+H+I+J+K+L) | 214,146,518 | 207,233,270 | 630,639,917 | 561,944,656 | | |

| 17. Other non-current assets | March 31, 2015 Amountin₹ | March 31, 2014 Amountin₹ |
|---|---------------------------------|-----------------------------|
| Unsecured, considered good, unless otherwise stated Interest accrued on non current fixed deposits Non-current bank balances (Deposits with maturity for more than 12 months from reporting date) (Refer note 20) | - 112,341,980 | 88,447 132,341,980 |
| Other receivables | 2,456,525 114,798,505 | - 132,430,427 |



March 31, 2015 March 31, 2014 Amountin₹ Amountin₹ Valued at lower of costs and net realisable value Raw materials (Refer footnote b) 9,686,141 3,237,290 Work-in-progress (Refer footnote c) 2,696,299 16,327,484 Finished goods 76,349,481 86,152,074 Less: Provision for obsolescence of inventory (584,094) 88,147,827 105,716,848

Footnote a: All inventories categories represent text books

Footnote b: Includes raw materials lying with third parties ₹ 9,686,141 (Previous year ₹ 3,237,290)

Footnote c: Includes work-in-progress lying with third parties ₹ 2,696,299 (Previous year ₹ 16,327,484)

| 19. Trade receivables | | |
|--|-----------------------------|-----------------------------|
| | March 31, 2015 Amountin₹ | March 31, 2014 Amountin₹ |
| Unsecured, considered good unless stated otherwise | | |
| Outstanding for a period exceeding six months from the date they are due for payment | | |
| - Considered good (refer footnote i and ii) | 332,395,032 | 104,701,745 |
| -Considered doubtful | 1,178,286 | 1,368,051 |
| | 333,573,318 | 106,069,796 |
| Less: Provision for doubtful trade receivables | (1,178,286) | (1,368,051) |
| | 332,395,032 | 104,701,745 |
| Others (refer footnote ii) | 533,603,243 | 542,936,494 |
| | 865,998,275 | 647,638,239 |

Footnote:

i. The above includes ₹ 13,172,289 (Previous year ₹ 12,602,599) recoverable from Monica Oli (Authorised to run Comprehensive Education and IT Training Institute). (Refer note 48)

ii. Includes receivables from related party (refer note 40)

| | Non-current | | Currei | nt |
|---|-----------------------------|-----------------------------|-----------------------------|-----------------------------|
| | March 31, 2015 Amountin₹ | March 31, 2014 Amountin₹ | March 31, 2015 Amountin₹ | March 31, 2014 Amountin₹ |
| Cash and cash equivalents | | | | |
| Balances with banks: | | | | |
| on current accounts | - | - | 60,861,703 | 46,902,245 |
| Cheques/ drafts on hand | - | - | 4,486,231 | 2,898,968 |
| Cash on hand | - | - | 3,993,453 | 4,011,856 |
| Other bank balances | | | | |
| - Unpaid dividend account | - | - | 17,075 | 19,822 |
| - Deposits with original maturity for more than 3 | - | - | 76,209,377 | 56,477,730 |
| months but less than 12 months from the reporting | | | | |
| date | | | | |
| Margin money deposits (Refer footnote i) | 112,341,980 | 132,341,980 | 47,998,224 | 3,710,692 |
| | 112,341,980 | 132,341,980 | 193,566,063 | 114,021,313 |
| Amount disclosed under other non-current assets (Refer note 17) | (112,341,980) | (132,341,980) | - | - |
| | - | - | 193,566,063 | 114,021,313 |



Footnotes i

Current deposits include:

- Deposits of ₹ 1,837,750 (Previous year ₹ 1,694,629) for issue of guarantees in favor of Northern Eastern Council Secretariat, Shilong,
- Deposits of ₹ 750,600 (Previous year ₹ 1,447,000) in favour of for the purpose of paper purchase,
- Deposits of ₹ 339,605 (Previous year ₹ 504,063) for issue of guarantees in favor of The Directorate of Employment Training, Gandhi Nagar-TDD,
- Deposits of ₹ 70,269 (Previous year ₹ 65,000) pledged with bank in favour of Hon'ble Consumer Court against an appeal
- Deposits of ₹ 45,000,000 (Previous year ₹ Nil) pledged with banks for overdraft facility (refer footnote ii of note 6)
- Deposits amounting ₹ 35,000,000 (Previous year ₹ 35,000,000) are under lien, out of which deposits amounting ₹ 15,000,000 (Previous year ₹

15,000,000) are under lien towards cash credit facility from IndusInd Bank and deposits amounting ₹ 20,000,000 (Previous year ₹ 20,000,000)

• Deposits of ₹ 15,000,000 (Previous year ₹ 15,000,000) pledged against Cash Credit facility from Kotak mahindra Bank (refer footnote i of note 6 in regard to loan 2)

• Deposit of ₹ 20,000,000 (Previous year Nil) pledged against Letter of Credit facility taken from Kotak Mahindra Bank having sanction limit ₹ 20,000,000.

"Non current deposits include:

- Deposits of ₹ 99,518 (Previous year ₹ 99,518) for issue of guarantees in favor of value added tax authorities,
- Deposits of ₹ 2,003,429 (Previous year ₹ 2,003,429) for issue of guarantees in favor of Development Support Agency of Gujarat-TDD Project,
- Deposits of ₹ 239,033 (Previous year ₹ 239,033) for issue of guarantees in favor of The Directorate of Employment Training, Gandhi Nagar-TDD,
- Deposits aggregating to ₹ 130,000,000 (Previous year ₹ 130,000,000) pledged with banks for overall loan facility (Refer footnote ii of note 6).

| 21. Other current assets | | |
|--|----------------|----------------|
| | March 31, 2015 | March 31, 2014 |
| | Amountin₹ | Amountin₹ |
| Unbilled revenue | 48,931,908 | 44,097,855 |
| Interest accrued but not due on fixed deposits | 2,094,465 | 1,469,345 |
| Interest accrued on fixed deposits | 1,331,369 | 1,352,195 |
| Interest accrued but not due on loans and advances | | |
| - From related parties (Refer note 40) | 18,141,501 | 10,711,803 |
| Receivables on account of transfer of fixed assets | 132,628 | - |
| Fixed assets held for sale | 95,246,837 | 94,446,837 |
| Others | 74,875 | 40,472 |
| | 165,953,583 | 152,118,507 |

---Space intentionally left blank---



| 22. Revenue from operations | | |
|--|-----------------------------|-----------------------------|
| | March 31, 2015 Amountin₹ | March 31, 2014 Amountin₹ |
| Revenue from operations | | |
| Sale of products (Refer footnote i) | 418,945,259 | 367,456,803 |
| Sale of services (Refer footnote ii) | 2,110,065,853 | 1,671,071,128 |
| Other operating revenue | | |
| Start up fees from franchisees | 27,458,743 | 17,313,898 |
| Licence fees (Refer footnote iii) | 3,250,000 | 8,500,000 |
| Advertising Income | 37,949,288 | 27,474,574 |
| Infrastructure fees (Refer footnote iii) | 19,705,801 | 18,329,270 |
| Sale of scrap | 1,299,768 | 758,362 |
| Campusplacementfees | 7,218,054 | 3,666,000 |
| Busfees | 2,127,750 | 879,897 |
| Income from day care center | - | 6,502,049 |
| Grantincome | 105,380,219 | 64,878,538 |
| Othermiscellaneous operating Income | 2,816,127 | 16,615 |
| | 2,736,216,862 | 2,186,847,135 |

Footnotesi Detail of products sold Particulars

| Particulars | March 31, 2015 Amountin₹ | March 31, 2014 Amountin₹ |
|---|--|--|
| -Sale of study materials -Sale of text books | 251,834,823 167,110,436 418,945,259 | 186,524,306 180,932,497 367,456,803 |

The Company is engaged in publishing educational content and books which are subject to nil rate of excise duty.

Footnotes ii Detail of services provided Particulars

| Particulars | March 31, 2015 | March 31, 2014 |
|---|----------------|----------------|
| | Amountin₹ | Amountin₹ |
| | | |
| -Education and training programmes income | 896,628,843 | 812,617,942 |
| -Vocational training servicesincome | 207,746,113 | 97,994,122 |
| -Manpower services income | 450,038,443 | 429,954,344 |
| -Event managementservices income | 510,959,450 | 303,653,611 |
| -Passthorugh services income | - | 217,171 |
| | 25,572,852 | 21,187,390 |
| -School tuition fees | 19,120,152 | 5,446,548 |
| | 2,110,065,853 | 1,671,071,128 |

iii. Includes sales to related party (Refer Note 40).



| 23.OtherIncome | | |
|---|---|---|
| | March 31, 2015 | March 31, 2014 |
| | Amountin₹ | Amountin₹ |
| Interest income on | | |
| -Fixeddeposits | 20,056,691 | 20,951,015 |
| -Income tax | 332,210 | 152,506 |
| -Loans and advances (Refer footnote i) | 42,455,865 | 34,625,372 |
| Liability no longer required written back | 24,559,770 | 18,090,322 |
| Rent income on investment property [net of depreciation on investment property | 1,138,710 | 80,000 |
| of₹ 206,878 (previous year₹ 213,750) | | |
| Provision written back | 2,585,347 | 3,078,958 |
| Profit on sale of fixed assets (net) | - | 243,992 |
| Amount forfeited against sale of land | - | 5,505,000 |
| Notice period recovery | 2,367,135 | 1,978,958 |
| Foreign exchange fluctuation gain (net) | 99,692 | 2,383,757 |
| Bad debts recovered | 950,587 | 807,504 |
| Miscellaneous income | 685,192 | 1,797,276 |
| | 95,231,199 | 89,694,660 |
| Footnotei: Includes income from related party (Refer note 40). | | |
| | | |
| 24A. Cost of raw material and components consumed | | |
| | | |
| | March 31, 2015 | March 31, 2014 |
| | March 31, 2015 Amountin₹ | March 31, 2014 Amountin₹ |
| Inventory at the beginning of the year | | Amountin₹ 5,091,001 |
| Inventory at the beginning of the year Add: Purchases during the year | Amountin₹ | Amountin₹ |
| Add: Purchases during the year | Amountin₹ 3,237,290 68,609,541 71,846,831 | Amountin₹ 5,091,001 |
| Add: Purchases during the year Less: Inventory at the end of the year | Amountin₹ 3,237,290 68,609,541 71,846,831 9,686,141 | Amountin₹ 5,091,001 91,801,498 |
| Add: Purchases during the year | Amountin₹ 3,237,290 68,609,541 71,846,831 | Amountin₹ 5,091,001 91,801,498 96,892,499 |
| Add: Purchases during the year Less: Inventory at the end of the year Cost of raw material and components consumed | Amountin₹ 3,237,290 68,609,541 71,846,831 9,686,141 | Amountin₹ 5,091,001 91,801,498 96,892,499 3,237,290 |
| Add: Purchases during the year Less: Inventory at the end of the year | Amountin₹ 3,237,290 68,609,541 71,846,831 9,686,141 62,160,690 | Amountin₹ 5,091,001 91,801,498 96,892,499 3,237,290 93,655,209 |
| Add: Purchases during the year Less: Inventory at the end of the year Cost of raw material and components consumed | Amountin₹ 3,237,290 68,609,541 71,846,831 9,686,141 62,160,690 March 31, 2015 | Amountin₹ 5,091,001 91,801,498 96,892,499 3,237,290 93,655,209 March 31,2014 |
| Add: Purchases during the year Less: Inventory at the end of the year Cost of raw material and components consumed Details of raw material and components consumed | Amountin₹ 3,237,290 68,609,541 71,846,831 9,686,141 62,160,690 March 31, 2015 Amountin₹ | Amountin₹ 5,091,001 91,801,498 96,892,499 3,237,290 93,655,209 March 31,2014 Amountin₹ |
| Add: Purchases during the year Less: Inventory at the end of the year Cost of raw material and components consumed Details of raw material and components consumed Paper | Amountin₹ 3,237,290 68,609,541 71,846,831 9,686,141 62,160,690 March 31, 2015 Amountin₹ 61,111,745 | Amountin₹ 5,091,001 91,801,498 96,892,499 3,237,290 93,655,209 March 31,2014 Amountin₹ 89,435,264 |
| Add: Purchases during the year Less: Inventory at the end of the year Cost of raw material and components consumed Details of raw material and components consumed Paper Lamination material | Amountin₹ 3,237,290 68,609,541 71,846,831 9,686,141 62,160,690 March 31, 2015 Amountin₹ 61,111,745 724,815 | Amountin₹ 5,091,001 91,801,498 96,892,499 3,237,290 93,655,209 March 31,2014 Amountin₹ 89,435,264 315,567 |
| Add: Purchases during the year Less: Inventory at the end of the year Cost of raw material and components consumed Details of raw material and components consumed Paper | Amountin₹ 3,237,290 68,609,541 71,846,831 9,686,141 62,160,690 March 31, 2015 Amountin₹ 61,111,745 724,815 324,130 | Amountin₹ 5,091,001 91,801,498 96,892,499 3,237,290 93,655,209 March 31,2014 Amountin₹ 89,435,264 315,567 3,904,378 |
| Add: Purchases during the year Less: Inventory at the end of the year Cost of raw material and components consumed Details of raw material and components consumed Paper Lamination material | Amountin₹ 3,237,290 68,609,541 71,846,831 9,686,141 62,160,690 March 31, 2015 Amountin₹ 61,111,745 724,815 | Amountin₹ 5,091,001 91,801,498 96,892,499 3,237,290 93,655,209 March 31,2014 Amountin₹ 89,435,264 315,567 |
| Add: Purchases during the year Less: Inventory at the end of the year Cost of raw material and components consumed Details of raw material and components consumed Paper Lamination material Binding and packaging material | Amountin₹ 3,237,290 68,609,541 71,846,831 9,686,141 62,160,690 March 31, 2015 Amountin₹ 61,111,745 724,815 324,130 | Amountin₹ 5,091,001 91,801,498 96,892,499 3,237,290 93,655,209 March 31,2014 Amountin₹ 89,435,264 315,567 3,904,378 |
| Add: Purchases during the year Less: Inventory at the end of the year Cost of raw material and components consumed Details of raw material and components consumed Paper Lamination material | Amountin₹ 3,237,290 68,609,541 71,846,831 9,686,141 62,160,690 March 31, 2015 Amountin₹ 61,111,745 724,815 324,130 62,160,690 | Amountin₹ 5,091,001 91,801,498 96,892,499 3,237,290 93,655,209 March 31,2014 Amountin₹ 89,435,264 315,567 3,904,378 93,655,209 |
| Add: Purchases during the year Less: Inventory at the end of the year Cost of raw material and components consumed Details of raw material and components consumed Paper Lamination material Binding and packaging material | Amountin₹ 3,237,290 68,609,541 71,846,831 9,686,141 62,160,690 March 31, 2015 Amountin₹ 61,111,745 724,815 324,130 62,160,690 | Amountin₹ 5,091,001 91,801,498 96,892,499 3,237,290 93,655,209 March 31,2014 Amountin₹ 89,435,264 315,567 3,904,378 93,655,209 March 31,2014 |
| Add: Purchases during the year Less: Inventory at the end of the year Cost of raw material and components consumed Details of raw material and components consumed Paper Lamination material Binding and packaging material Details of closing stock of raw materials and components | Amountin₹ 3,237,290 68,609,541 71,846,831 9,686,141 62,160,690 March 31, 2015 Amountin₹ 61,111,745 724,815 324,130 62,160,690 March 31, 2015 Amountin₹ | Amountin₹ 5,091,001 91,801,498 96,892,499 3,237,290 93,655,209 March 31,2014 Amountin₹ 89,435,264 315,567 3,904,378 93,655,209 March 31,2014 Amountin₹ |
| Add: Purchases during the year Less: Inventory at the end of the year Cost of raw material and components consumed Details of raw material and components consumed Paper Lamination material Binding and packaging material | Amountin₹ 3,237,290 68,609,541 71,846,831 9,686,141 62,160,690 March 31, 2015 Amountin₹ 61,111,745 724,815 324,130 62,160,690 | Amountin₹ 5,091,001 91,801,498 96,892,499 3,237,290 93,655,209 March 31,2014 Amountin₹ 89,435,264 315,567 3,904,378 93,655,209 March 31,2014 |



| 24B. Cost of Services | | |
|--|---|--|
| | March 31, 2015 | March 31, 2014 |
| | Amountin₹ | Amountin₹ |
| | | |
| Printing cost | 30,437,892 | 49,194,409 |
| Binding and cover pasting charges | 3,119,732 | 3,215,824 |
| Packingmaterialconsumed | 641,920 | 1,083,705 |
| Contentdevelopment cost | 9,653,185 | 3,011,269 |
| Materialprinting cost | 2,316,724 | 2,396,850 |
| Othertest preprelated consumables | 1,962,651 | 2,271,894 |
| Labourcost | 523,123 | 993,056 |
| Placementsupport expenses | 15,468,500 | 11,408,500 |
| Facultyexpenses | 85,629,297 | 84,083,443 |
| Franchisee expenses | 397,810,512 | 327,596,622 |
| Hostelexpenses | 39,121,224 | 11,896,229 |
| Mobilization expenses | 11,688,592 | 13,708,555 |
| Equipmenthireexpenses | 35,700,246 | 7,739,854 |
| Royalty charges | 395,069 | |
| Projectmonitoringcharges | - | 837,218 |
| | 634,468,667 | 519,437,428 |
| 25. Purchase of traded goods | | |
| | March 31, 2015 | March 31, 2014 |
| | Amountin₹ | Amountin₹ |
| Text books | 19,811,383 | 16,312,474 |
| | 19,811,383 | 16,312,474 |
| | | |
| 26. Decrease/(increase) in inventories of finished goods, work-in progress and traded goods | | |
| 5003 | March 31, 2015 | March 31, 2014 |
| | Amountin₹ | Amountin₹ |
| Inventories at the beginning of the year (A) | | |
| -Finished goodsproduced | 86,152,074 | 47,284,000 |
| -Work-in-progress | 16,327,484 | 6,666,990 |
| -Finished goodspurchased | | 8,619,288 |
| | | 62,570,278 |
| | 102,479,558 | 02,970,270 |
| | 102,479,558 | |
| Less: Inventories at the end of the year (B) | 102,479,558 | |
| Less: Inventories at the end of the year (B) -Finished goodsproduced | | 86 152 074 |
| -Finished goodsproduced | 76,349,481 | 86,152,074 16,327,484 |
| | 76,349,481 2,696,299 | 16,327,484 |
| -Finished goodsproduced -Work-in-progress | 76,349,481 2,696,299 79,045,780 | 16,327,484 102,479,558 |
| -Finished goodsproduced | 76,349,481 2,696,299 | 16,327,484 |
| -Finished goodsproduced -Work-in-progress | 76,349,481 2,696,299 79,045,780 | 16,327,484 102,479,558 |
| -Finished goodsproduced -Work-in-progress Net decrease/(increase) (A-B) | 76,349,481 2,696,299 79,045,780 | 16,327,484 102,479,558 |
| -Finished goodsproduced -Work-in-progress Net decrease/(increase) (A-B) | 76,349,481 2,696,299 79,045,780 23,433,778 | 16,327,484 102,479,558 (39,909,280) |
| -Finished goodsproduced -Work-in-progress Net decrease/(increase) (A-B) | 76,349,481 2,696,299 79,045,780 23,433,778 March 31, 2015 | 16,327,484 102,479,558 (39,909,280) March 31,2014 |
| -Finished goodsproduced -Work-in-progress Net decrease/(increase) (A-B) Details of Inventory of finished goods produced | 76,349,481 2,696,299 79,045,780 23,433,778 March 31, 2015 Amountin₹ | 16,327,484 102,479,558 (39,909,280) March 31, 2014 Amountin₹ |



Details of work in progress

| Text books | March 31, 2015 Amountin₹ 2,696,299 2,696,299 | March 31, 2014 Amountin₹ 16,327,484 16,327,484 |
|--|---|---|
| 27. Employee benefit expenses | | |
| | March 31, 2015 Amountin₹ | March 31, 2014 Amountin₹ |
| Salary, wages, bonus and other benefits | 681,401,304 | 637,021,016 |
| Contribution to provident and other funds (net of EDLI charges recovered from employees) (Refer note 44) | 33,946,591 | 29,387,562 |
| Gratuity expense (Refer note 44 and footnote i) | 7,660,004 | 2,517,047 |
| Leave encashment expense (Refer note 44 and footnote ii) | 5,110,585 | 3,411,944 |
| Expense on employee stock option (ESOP) scheme (Refer note 42) | 7,016,855 | 853,950 |
| Staff welfare expenses | 14,558,653 | 13,382,034 |
| | 749,693,992 | 686,573,553 |

Footnotei

In case of subsidiary company namely Kestone, as per the actuarial valuation, the gratuity expense for the year ended March 31, 2015 includes expense pertaining to employees engaged on projects. However, since the gratuity pertaining to such employees is recoverable by the subsidiary company, hence gratuity amounting ₹ 2,456,525 has been shown under the head "Other current assets" as "Other recoverables" instead of recognising expense for the year. Further, another subsidiary namely CLIP has recorded gratuity expense of ₹ 57,281 which is not based on actuarial valuation.

Footnote ii

In case of subisidiary namely CLIP has recorded an expense of leave encashment of ₹ 19,741 which is not based on actuarial valuation.

| 28. Finance costs | | |
|---|-----------------------------|-----------------------------|
| | March 31, 2015 Amountin₹ | March 31, 2014 Amountin₹ |
| Interest on vehicle loans | 231,374 | 329,502 |
| Interest on short term borrowings | 73,413,648 | 68,624,203 |
| Interest on other term loans | 11,347,406 | 15,098,566 |
| Loan processing charges | 3,294,926 | 2,674,574 |
| Interest on delayed payment of statutory dues | 5,280,778 | 2,983,672 |
| | 93,568,132 | 89,710,517 |
| 29. Depreciation and amortisation expenses | | |
| | March 31, 2015 Amountin₹ | March 31, 2014 Amountin₹ |
| Depreciation of tangible assets (Refer note 13) | 51,105,900 | 34,654,113 |
| Amortisation of intangible assets (Refer note 14) | 26,288,368 | 20,043,779 |
| | 77,394,268 | 54,697,892 |
| Space intentionally left blank | 77,39 | 4,268 |



| 30. Other expenses | | |
|---|----------------|----------------|
| | March 31, 2015 | March 31, 2014 |
| | Amountin₹ | Amountin₹ |
| Banquetandeventmaterial expenses | 58,069,688 | 117,158,641 |
| Advertisement, publicity and sales promotion expenses | 115,001,009 | 82,734,046 |
| Travelling, conveyance and vehicle maintenance expenses | 82,380,289 | 72,698,874 |
| Rent expense (Refernote 36) | 84,782,511 | 70,629,729 |
| Communication expenses | 36,133,793 | 27,215,698 |
| Equipment hire charges | 15,160,379 | 15,807,786 |
| Officeexpenses | 148,347,123 | 36,768,290 |
| Legal and professional (Refer note 35) | 96,522,849 | 60,777,942 |
| Retainershipfeesandtemporarymanpowerresourcesexpenses | 31,811,911 | 21,974,598 |
| Printing and stationery expenses | 25,955,149 | 11,544,056 |
| Power and fuel | 14,360,916 | 13,702,958 |
| Material development and printing expenses | 7,994,572 | 3,627,030 |
| Commission to non executive directors | 498,258 | 122,642 |
| Repairs to building | 12,029,727 | 9,600,719 |
| Repairs to other | 9,156,805 | 5,633,925 |
| Freight outward and forwarding | 11,347,442 | 9,685,043 |
| Bank charges (other than loan processing charges) | 4,815,088 | 3,281,940 |
| Rates, taxes and fees | 3,918,609 | 1,223,913 |
| Insurance | 6,063,097 | 2,374,826 |
| Contentdevelopmentexpenses | 181,818 | 38,000 |
| Rebates and discounts | 1,785,633 | 1,892,427 |
| Recruitment, training and development expenses | 2,818,059 | 2,868,761 |
| Newspaper, books and periodicals and subscriptions expenses | 889,245 | 755,820 |
| Fixed assets written off | 1,158,942 | 679,602 |
| Loss on sale of fixed assets (net) | 4,852,105 | - |
| Consumption ofpacking materials | 2,428,365 | 1,978,204 |
| Business service fee | 1,725,919 | 1,516,247 |
| Provision for sales return | 1,788,747 | 1,350,000 |
| Charity and donations | 10,055 | 119,810 |
| Miscellaneousbalanceswritten-off | 1,271,188 | - |
| Commission/brokerage charges | - | 220,000 |
| Sponsorship Fee | 15,233,691 | 24,300,179 |
| Bad debts written off | 67,722,932 | 47,107,803 |
| Provision for doubtful debts and advances | 1,975,329 | 851,087 |
| Advances written off | 2,182,440 | 2,128,468 |
| Provision for obsolescence of inventory | 584,094 | - |
| Miscellaneous expenses | 7,272,441 | 6,712,060 |
| | 878,230,218 | 659,081,124 |

---Space intentionally left blank---



| 31. Prior period expense (net) | | |
|--|-----------------------------|-----------------------------|
| | March 31, 2015 Amountin₹ | March 31, 2014 Amountin₹ |
| Prior period income | | |
| -Legaland professional | - | (660,642) |
| -Salary, wages, bonus and other benefits | - | (344,212) |
| -Miscellaneous income | - | (146,649) |
| | - | (1,151,503) |
| Priorperiodexpenses | | |
| -Legal and professional expenses | - | 320,150 |
| -Franchisees Payments | - | - |
| -Communication | - | 32,376 |
| -ElectricityCharges | - | 14,157 |
| -Mobilization expenses | - | 844,000 |
| -Miscellaneous expenses | - | 1,839,326 |
| | - | 3,050,009 |
| Prior period expense (net) | | 1,898,506 |

---Space intentionally left blank---



32. Basic and diluted earnings per equity share

The calculation of earnings per Share (EPS) has been made in accordance with Accounting Standard (AS)-20. A statement on calculation of Basic and Diluted EPS is as under.

| | Reference | Units | March 31, 2015 | March 31, 2014 |
|---|-----------|---------|----------------|----------------|
| Profit after tax | А | ₹ | 209,845,514 | 147,997,191 |
| Add: Exceptionalexpenses | | | 22,841,122 | 13,258,993 |
| Profit after tax but before exceptional expenses | В | | 232,686,636 | 161,256,184 |
| Weighted average numbers of equity shares | С | Numbers | 10,708,949 | 9,417,810 |
| Add: Dilutive potential equity shares (Refer footnote i, ii and iii) | D | Numbers | 161,790 | 304,946 |
| Number of equity shares for dilutive EPS | E=C+D | Numbers | 10,870,739 | 9,722,756 |
| Basic earnings per share before exceptional expenses | B/C | ₹ | 21.73 | 17.12 |
| Diluted earnings per share before exceptional expenses | B/E | ₹ | 21.40 | 16.59 |
| Basic earnings per share after exceptional expenses | A/C | ₹ | 19.60 | 15.71 |
| Diluted earnings per share after exceptional expenses | A/E | ₹ | 19.30 | 15.22 |

Footnotes

i. Following are the potential equity shares considered to be dilutive in nature, hence these have been adjusted to arrive at the dilutive earnings per share:

| | March 31, 2015 | March 31, 2014 |
|---|----------------|----------------|
| Weightedaveragenumber of shares | Innumbers | In numbers |
| Shares to be issued to Rakesh Mittal and Poonam Mittal (Refer footnote a) | - | 23,486 |
| Employee stock option outstanding (Refer footnote b) | 88,301 | 46,166 |
| Class-IIshares-CCPS(Referfootnotec) | 60,415 | 193,433 |
| Class-III shares-OCPS (Referfoot note c) | 13,074 | 41,861 |
| | 161,790 | 304,946 |

For the year ended March 31, 2015

a. During the year, the Company has issued equity shares of CL Educate Limited to the promoters of G. K. Publication Private Limited for purchase of third and last tranche of equity share of G. K. Publication Private Limited (Refer note 5). Therefore, such shares are no more dilutive in nature and are added to the number of equity shares outstanding in the computation of basic earnings per share.

b. The Company has ESOP outstanding as on Balance Sheet date, shares which are outstanding and will be issued at, for a lesser consideration than its fair value. Such equity shares generate lesser proceeds and have no effect on the net profit attributable to equity shares outstanding. Therefore, value of such differential (fair value per share less exercising price per share) in respect of ESOP outstanding are considered dilutive and equalised number of ESOP outstanding derived by dividing such differential value with fair value per share is added to the number of equity shares outstanding in the computation of diluted earnings per share.

c. During the year, the Company has issued equity shares of CL Educate Limited to GPE (India) Limited and Gaja Trustee Company Private Limited for Class- III shares-OCPS as per terms mentioned in footnote D of note 3. Therefore, such shares have been treated as dilutive till the dateof conversion.



For the year ended March 31, 2014

a. The Company has committed to issue equity shares of CL Educate Limited to the promoters of G. K. Publication Private Limited for purchase of third and last tranche of equity share of G. K. Publication Private Limited (Refer footnote i of note 15). As the numbers of shares and share price for such issue is determined as of the reporting date, the impact of the same as potential equity share for calculation of diluted earnings per share has been taken.

b. The Company has ESOP outstanding as on Balance Sheet date, shares which are outstanding and will be issued at, for a lesser consideration than its fair value. Such equity shares generate lesser proceeds and have no effect on the net profit attributable to equity shares outstanding. Therefore, value of such differential (fair value per share less exercising price per share) in respect of ESOP outstanding are considered dilutive and equalised number of ESOP outstanding derived by dividing such differential value with fair value per share is added to the number of equity shares outstanding in the computation of diluted earnings per share.

c. The Company has committed to issue equity shares of CL Educate Limited to GPE (India) Limited on conversion of Class- II shares-CCPS and Gaja Trustee Company Private Limited for Class- III shares-OCPS as per terms mentioned in footnote D of note 3. The conversion price 1 and 2 as mentioned in footnote D of note 3 of the financial statements has elapsed. Shareholders have right to seek the conversion of these shares at a price per equity shares of $\overline{\mathbf{x}}$ 425 each as stipulated in conversion price 3. Hence, number of shares is determined as of the reporting date, therefore, such shares are considered as dilutive and are added to the number of equity shares outstanding in the computation of diluted earnings pershare.

---Space intentionally left blank---



| Contingent liabilities (to the extent not provided for) Particulars | | |
|--|----------------------------------|----------------------------------|
| | March 31, 2015 Amountin₹ | March 31, 2014 Amountin₹ |
| Claims against the Company not acknowledged as debt [Refer footnote (i)] | 319,293,266 | 319,921,426 |
| Corporate guarantees [Refer footnote (ii)] | 15,000,000 334,293,266 | 15,000,000 334,921,426 |

Footnote i: Details of claims against the Company not acknowledged as debt

| Particlulars | Year Pertaining | March 31, 2015 Amountin₹ | March 31, 2014 Amountin₹ |
|----------------------------|--------------------------------|-----------------------------|-----------------------------|
| Service Tax (a) | July 2003 to September 2008 | 142,013,412 | 142,013,412 |
| Service Tax (a) | October 2008 to March 2009 | 7,372,308 | 7,372,308 |
| Service Tax (a) | April 2009 to September 2009 | 10,664,476 | 10,664,476 |
| Service Tax (a) | October 2009 to September 2010 | 71,756,945 | 71,756,945 |
| Service Tax (b) | October 2010 to September 2011 | 16,635,768 | 16,635,768 |
| Service Tax (b) | October 2011 to June 2012 | 12,553,238 | 12,553,238 |
| Cenvat credit reversal (c) | September 2004 to March 2007 | 4,648,826 | 4,648,826 |
| Cenvat credit reversal (c) | October 2007 to March 2008 | 1,569,481 | 1,569,481 |
| Cenvat credit reversal (d) | April 2008 to March 2012 | 40,097,178 | 40,097,178 |
| Income tax demand (e) | Assessment year 2011-12 | | 628,160 |
| Other cases (f) | Various years | 11,981,634 | 11,981,634 |
| | Total | 319,293,266 | 319,921,426 |

Amount above includes:

a. Demand for service tax aggregating $\overline{\mathbf{x}}$ 160,784,835 (previous year $\overline{\mathbf{x}}$ 160,784,835) for the period July 1, 2003 to September 30, 2010 is disputed by the Company. Penalty of $\overline{\mathbf{x}}$ 71,022,306 (previous year $\overline{\mathbf{x}}$ 71,022,306 has also been imposed under Section 78 of the Finance Act, 1994. The Company has preferred an appeal with CESTAT against these orders of the Commissioner of Service tax. The Company has paid $\overline{\mathbf{x}}$ 21,302,000 (previous year $\overline{\mathbf{x}}$ 21,302,000) against the said demand under protest.

b. Demand for service tax aggregating ₹ 29,189,006 (previous year ₹ 29,189,006) for the period October 2010 to June 2012 is disputed by the Company against which the Company has filed an appeal before Commissioner (Appeals) of Service tax.

c. Demand for service tax aggregating \notin 3,118,307 (previous year \notin 3,118,307) for the period 2004-05 to 2007-08 due to incorrect availment of service tax cenvat credit is disputed by the Company . Penalty, aggregating \notin 3,100,000 (previous year \notin 3,100,000) has also been levied under Section 15 read with Rule 15 of Cenvat Credit Rules, 2004. During the year, the Company has received an order passed by Commissioner (Appeals) of Service tax. The Company has preferred an appeal with CESTAT against the order of the Commissioner (Appeals) of Service tax.

d. The Company had received a demand for service tax in earlier years aggregating $\overline{\xi}$ 40,097,178 (previous year $\overline{\xi}$ 40,097,178) for the period 2008-09 to 2011-12 due to incorrect availment of service tax cenvat credit. The Company has disputed the demand and has filed a reply with Commissioner (Appeals) of Service tax and preferred an appeal before CESTAT against the order of Commissioner (Appeals) of Service tax.

e. The Assistant Commissioner of Income Tax has made some disallowances and raised a demand of \mathfrak{F} 628,160 (including interest) for Assessment year 2011-12. The Company has filed an appeal against the demand notice with Commissioner of Income Tax (Appeals). Subsequently, the Commissioner of income tax vide order u/s 250(6) of the Income tax Act, 1961 dated January 07, 2015 made a final disallowance of \mathfrak{F} 95,000. In the current period, the Company has recognised tax liability on account of the same in the books of accounts.

f. Other cases

The Company had been allotted a land located at Faridabad (Haryana) in an auction by Hon'ble High Court of Jharkhand. When the Company applied for transfer of ownership in the records of Haryana Urban Development Authority (HUDA), the transfer permission was granted with levy of extension fee of \mathfrak{T} 6,700,000 (previous year \mathfrak{T} 6,700,000) on account of various dues not paid by the erstwhile owner. The Company has disputed the demand and has preferred an appeal with the Administrator, HUDA.

Rashtriya advertising & Prabhatam Advertising Pvt Ltd, a service provider has filed a claim against the Company for recovery of an amount of \mathfrak{F} 1,456,079 (previous year \mathfrak{F} 1,456,079) with interest as balance of amounts due. The Company has disputed the demand and the case is under trial in the court of law.



Triangle Education, a franchisee of the Company in Jaipur, had arbitrarily terminated the agreement and started a competing business using the brand of CL Educate. The Company has filed a statement of claim before the sole Arbitrator amounting \mathfrak{F} 19,000,000 (previous year \mathfrak{F} 19,000,000) against triangle education. Triangle Education also filed a counter claim against the Company amounting \mathfrak{F} 3,205,961 (previous year \mathfrak{F} 3,205,961).

A student, has filled a case against the Company for refund of fees amounting ₹ 619,594 (previous year ₹ 619,954) on the ground that he paid fees to Brilliant Tutorials considering the fact that the Company has a tie-up with Brilliant Tutorial which was subsequently called off by the Company.

Based on the interpretations of the provisions of the relevant statutes involved, the Company is of the view that the demands referred above are likely to be deleted or substantially reduced and penalty waived off by appellate authorities at higher levels and accordingly no further provision is required.

Footnote ii: Corporate guarantees

| | Bank Name | Name of the guaranter | Name of the borrower | March 31, 2015 Amountin₹ | March 31, 2014 Amountin₹ |
|-----|---|-----------------------|----------------------|---------------------------------|---------------------------------|
| | HDFC Bank Limited Total | CLEIS | Nalanda Foundation | 15,000,000 15,000,000 | 15,000,000 15,000,000 |
| 34. | Commitments Particulars | | | | |
| | | | | March 31, 2015 Amountin₹ | March 31, 2014 Amountin₹ |
| | Estimated amount of contracts remaining to be executed on c Commitment for license fees from Threesixtyone Degree Mind | | d for | 52,469,757 - | 52,560,429 250,000 |
| | Total capital commitments (A) | | | 52,469,757 | 52,810,429 |
| | Other material Commitments | | | | |
| | Total other material commitments (B) | | | - | - |
| | Total commitments (A+B) | | | 52,469,757 | 52,810,429 |
| | | | | | |
| 35. | Payment to auditors (excluding service tax) | | | | |

| Particulars | | |
|---|-----------------------------|-----------------------------|
| | March 31, 2015 Amountin₹ | March 31, 2014 Amountin₹ |
| Statutory audit | 5,225,000 | 5,225,000 |
| Other engagement prescribed by statute to be done by Statutory auditors | - | - |
| Other services [including fee for Initial Public Offerings ('IPO')]* | 9,975,000 | 678,414 |
| Reimbursement of expenses | 298,933 | 46,668 |
| Total | 15,498,933 | 5,950,082 |

* Pending completion of IPO the same are recorded under loans and advances.

36. Leases

As lessee

The Group is a lessee under various operating leases including one car under cancellable operating lease. The lease terms range from 1 to 5 years and accordingly are short term leases. Rental expense for operating lease for the year ended March 31, 2015 and March 31, 2014 was $\stackrel{?}{=} 84,782,511$ and $\stackrel{?}{=} 70,629,729$ respectively. Expected future minimum commitments for non-cancellable leases are as follows:

Particulars

| | March 31, 2015 | March 31, 2014 |
|--|----------------|----------------|
| | Amountin₹ | Amountin₹ |
| Not later than one year | 16,786,096 | 10,039,596 |
| Later than one year but not later than 5 years | 14,821,533 | 11,982,581 |
| Later than 5 years | | - |
| Total | 31,607,629 | 22,022,177 |



As lessor

The Group has given a portion of its premises on cancellable operating lease to various franchisees.

Lease receipts are recognized in the Statement of Profit and Loss during the year amounting ₹ 1,525,588 (Previous year ₹ 293,750). There are no non cancellable leases and hence disclosure relating to minimum lease receipts has not been provided.

Expenditure in foreign currence

| Particulars | | |
|----------------------------------|-----------------------------|-----------------------------|
| | March 31, 2015 Amountin₹ | March 31, 2014 Amountin₹ |
| | Amounting | Amounting |
| Banquet and event materials | 203,386 | 2,802,979 |
| Bank charges | 83,160 | 46,009 |
| Equipment hire charges | 10,581,055 | 48,550 |
| Temporary manpower resources | | 137,563 |
| Travelling & conveyance Expenses | 1,193,576 | 561,947 |
| Rent | 1,431,749 | 407,375 |
| Salary and wages | 1,562,316 | 2,196,836 |
| Giveways | 1,340,181 | 1,761,411 |
| Faculty expense | 10,604,173 | - |
| Professional charges | 1,273,747 | - |
| Miscellaneous | 6,922,042 | 4,201,688 |
| Total | 35,195,385 | 12,164,358 |

8. Earnings in foreign currency Particulars

| r ar accuration | | |
|------------------------------------|----------------|----------------|
| | March 31, 2015 | March 31, 2014 |
| | Amountin₹ | Amountin₹ |
| Test preparation training services | 10,255,213 | - |
| Sale of study material | 5,823,798 | - |
| Manpower services | 2,870,434 | 852,732 |
| Event management | 1,186,738 | 14,724,097 |
| Pass through services | - | 2,281 |
| Total | 20,136,183 | 15,579,110 |
| | | |

39. Un-hedged foreign currency exposure

The year-end foreign currency exposures that have not been hedged by a derivative instrument or otherwise as follows:

Receivables in foreign currency

| Particulars | | | | |
|---------------------------------|---|----------------|---------------------------|-------------------|
| | March 31, 2015 | March 31, 2014 | March 31, 2015 | March 31, 2014 |
| | Amountin₹ | Amountin₹ | Original Currency (FC) | Original Currency |
| | | | | (FC) |
| Receivables in foreign currency | | | | |
| - Trade receivable | 26,942,640 | 14,471,830 | AED 1,465,765 | AED 773,930 |
| | ,,,,,,,,,,,,,,,,,,,,,,,,,,,,,,,,,,,,,,, | 0075 | QAR 100,000 | QAR 100,000 |
| | | | USD 4507 | USD 3,851 |
| | | | | |
| - Payable for expenses | 691,080 | - | AED 40,604 | - |
| - Short term loans and advances | 40 576 006 | 40 240 221 | | USD 768,589 |
| | 40,576,906 | 40,340,721 | USD 768,589 AED 36,853 | AED 23,815 |
| | | | | |
| - Cash and bank balances | 1,483,235 | 138,309 | AED 87,147 | AED 8,494 |
| | | | | |
| Payables in foreign currency | | | | |
| - Trade Payable | 8 202 762 | 44.024 | | USD 748 |
| - Haue Layable | 8,392,763 | 44,924 | UDS 134,420 SGD 300 | 030/48 |
| | | |) | |

*Abbreviations: AED: United Arab Emirates Dirham, QAR: Qatari Rial, SGD: Singapore Dollar and USD: United States Dollar.

40. Related party disclosure

The disclosure as required by the Accounting Standard -18 (Related Party Disclosure) are given below:

(a) List of related parties with whom transactions have taken place:

| Nature of relationship Enterprises in which key management personnel and their relatives are able to exercise significant influence | Name of related party i. Career Launcher Education Foundation, India ii. CLEF – AP, India iii. Nalanda Foundation, India iv. Bilakes Consulting Private Limited, India v. Career Launcher Employee Welfare Society vi. Career Launcher Employee Group Gratuity Trust vii. CL Media Employee Gratuity Trust viii. Career Launcher Infrastructure Private Limited Employee Group Gratuity Trust ix. Career Launcher Education Infrastructure & Services Limited Employee Group Gratuity Trust |
|---|--|
| Key management personnel | i. Mr. Satya Narayanan R, Director ii. Mr. Gautam Puri, Director iii. Mr. Nikhil Mahajan, Director |

iv. Mr. Sujit Bhattacharyya, Director of subsidiary

v. Mr. Shiva Kumar, Director of subsidiary

(b) Transactions during the year:

| Particulars | | |
|--|---------------------------------|-------------------------------------|
| | March 31, 2015 Amountin₹ | March 31, 2014 Amountin ₹ |
| 1.Revenue from operations | | |
| a. Soft skill fees | | |
| - Nalanda Foundation | 24,210,934 | 19,825,439 |
| | 24,210,934 | 19,825,439 |
| b. License fees | | |
| - Nalanda Foundation | 2,750,000 | 8,000,000 |
| | 2,750,000 | 8,000,000 |
| c. Infrastructure Fees | | |
| - Nalanda Foundation | 40 705 904 | 48 220 250 |
| - Natarida Fodiluation | 19,705,801 19,705,801 | 18,329,259 18,329,259 |
| | 19,705,001 | 10,529,259 |
| 2. Other income | | |
| a. Interest on loans and advances | | |
| - Career launcher education foundation | 651,200 | 556,752 |
| - CLEF AP Trust | 1,979,204 | 1,757,730 |
| - Nalanda Foundation | 39,825,461 | 32,281,013 |
| | 42,455,865 | 34,595,495 |
| b. Liability written back | | |
| - Career launcher education foundation | 25,062 | - |
| c Interact income on gratuity fund | | |
| c. Interest income on gratuity fund - CL Media Employee Gratuity Trust | | 66 - 6 - |
| | 92,142 | 66,061 66,061 |
| | 92,142 | 00,001 |



| | March 31, 2015 Amountin₹ | March 31, 2014 Amountin ₹ |
|---|-----------------------------|-------------------------------------|
| <u>3.Expenses</u> | | |
| a. Other Expenses | | |
| Career Launcher Education Foundation | | |
| -Advertisement, publicity and sales promotion expenses | | 3,300,000 |
| | | 3,300,000 |
| | | |
| b. Managerial remuneration Mr. Gautam Puri | 8,840,000 | 5 600 252 |
| Mr. Satya Narayana R | 8,840,000 | 5,609,352 5,609,352 |
| Mr. Nikhil Mahajan | 8,668,000 | 5,459,352 |
| Mr. Shiv Kumar | 4,949,400 | 4,947,960 |
| Mr. Sujeet Bhattacharyya | 4,949,400 | 4,947,960 |
| | 36,246,800 | 26,573,976 |
| | 2-1-1-1 | |
| 4. Reimbursement of expenses to KMPs | | |
| - Sujeet Bhattacharya | 131,128 | 339,962 |
| | 131,128 | 339,962 |
| | | |
| 5.Reimbursement of expense from related parties | | |
| -Nalanda foundation | 883,206 | - |
| | 883,206 | - |
| | | |
| <u>6. Reimbursement of expenses to</u> | 0- 000 | |
| - Nalanda Foundation | 87,888 | 62,800 |
| | 87,888 | 62,800 |
| - Amount paid on babalé of related partice | | |
| <u>7. Amount paid on behalf of related parties</u> -Career Launcher Education Foundation | | 7.070 |
| | | 7,979 7,979 |
| | | ()))) |
| 8. Payment received on behalf of | | |
| - Nalanda Foundation | - | 356,547 |
| | | 356,547 |
| | | |
| 9. Loan taken | | |
| -Career Launcher Education Foundation | - | 25,000 |
| | | 25,000 |
| | | |
| <u>10. Repayment of Loan taken</u> | | |
| -Career Launcher employee welfare society | | 890,000 |
| | | 890,000 |
| 4 Logs given to related party | | |
| <u>11. Loans given to related party</u> -Career Launcher Education Foundation | 5,555,000 | 2 768 050 |
| -Nalanda foundation | 50,705,000 | 3,768,059 37,825,000 |
| | 56,260,000 | 41,593,059 |
| | | |
| 12.Conversion of account receivable into unsecured loan | | |
| - Nalanda Foundation | 39,405,655 | 26,033,064 |
| | 39,405,655 | 26,033,064 |
| | | |
| 13. Adjustment of other payable to trade receivable | | |
| - Nalanda Foundation | 701,889 | - |
| | | |



| 14. Conversion of other receivable to trade receivable | March 31, 2015 Amountin₹ | March 31, 2014 Amountin₹ |
|--|---------------------------------|---------------------------------|
| - Nalanda Foundation | 122,732 | |
| 15. Conversion of other receivable to unsecured loan | | |
| - Nalanda Foundation | 146,812 | - |
| 16. Conversion of payable for fixed assets into trade receivable | 8,011,540 | |
| - Nalanda Foundation | 0,011,0 | - |
| 17. Adjustment of other payable with loans and advances | | |
| - Nalanda Foundation | 50,000 | |
| 18. Conversion of interest into unsecured loan | | |
| - Nalanda Foundation | 30,978,501 | 23,269,977 |
| -Career Launcher Education Foundation | 30,978,501 | 1,581,957 24,851,934 |
| | 2013/01201 | 24,051,954 |
| <u>19. Repayment of loan given</u> -Nalanda Foundation | 80.150.080 | - 0 |
| -Nalalita Foundation | 89,150,980 89,150,980 | 28,530,000 28,530,000 |
| | | |
| 20. Amount received on behalf of - Nalanda Foundation | 327,981 | |
| | | |
| <u>21. Amount received by</u> - Nalanda Foundation | 3,780,058 | - |
| | | |
| <u>22. Transfer of assets from related party</u> - Nalanda Foundation | 8,011,540 | - |
| | | |
| Liability transferred to (on account of gratuity and leave encashment) Nalanda Foundation | 86,822 | - |
| | | |
| 24. Liability taken over (on account of gratuity and leave encashment) - Nalanda Foundation | | 122,732 |
| | | |
| <u>25. Exceptional expenses (Refer note 47)</u> Balances written- off/provided for of related parties balances: | | |
| Career Launcher Education Foundation | | |
| - Loans and advances written off | | 15,488,025 15,488,025 |
| | | 13,400,023 |
| Balance outstanding with or from related parties as at the year end: | | |
| 1. Short-term loans and advances | | |
| - Career Launcher Education Foundation - Nalanda Foundation | 132,663,251 308,136,751 | 132,108,251 273,080,966 |
| - CLEF – AP | 16,116,375 | 14,137,169 |
| a Long Term loops and advances | 456,916,377 | 419,326,386 |
| <u>2. Long Term loans and advances</u> -CL Media Employee Gratuity Trust | 1,154,735 | 974,724 |
| - Career Launcher Employee Group Gratuity Trust | 24,859 | 24,859 |
| | 1,179,594 | 999,583 |



| 3.Other current assets a.Interest accrued on loans and advances | March 31, 2015 Amountin₹ | March 31, 2014 Amountin₹ |
|---|-----------------------------|-----------------------------|
| - Nalanda Foundation | 16,800,563 | 9,956,945 |
| - Career Launcher Education Foundation | 1,340,938 | 754,858 |
| | 18,141,501 | 10,711,803 |
| b. Other dues from Related parties | | |
| - Nalanda Foundation | 697,641 | 122,732 |
| | 697,641 | 122,732 |
| | | |
| 4. Trade Receivable | 0 | |
| - Career Launcher Education Foundation | 7,527,875 | 7,527,875 |
| - Nalanda Foundation | 21,478,121 | 22,304,336 |
| | 29,005,996 | 29,832,211 |
| a Tanda asuabla | | |
| <u>5. Trade payable</u> - Career Launcher Education Foundation | 892,027 | |
| - Career Laurcher Education Foundation | 892,027 892,027 | - |
| | 092,027 | - |
| 6.Other current liabilities | | |
| a. Payable for expenses | | |
| - Nalanda Foundation | | 356,547 |
| | | 356,547 |
| | | <i><i>yy iy ii</i></i> |
| b. Salary payable to KMPs | | |
| - Mr.Gautam Puri | 2,766,569 | 513,792 |
| - Mr. Satya Narayanan R | 2,766,569 | 513,792 |
| - Mr. Nikhil Mahajan | 2,756,491 | 511,512 |
| - Mr. Shiva Kumar | 2,015,286 | 1,510,606 |
| - Mr. Sujeet Bhattacharya | 2,993,821 | 1,956,731 |
| | 13,298,736 | 5,006,433 |
| | | |
| c. Expenses Payable to KMPs | | |
| - Sujeet Bhattacharya | 131,128 | 339,962 |
| | 131,128 | 339,962 |
| | | |
| 7. Short term borrowings | | |
| -Career Launcher Employee Welfare Society | - | 25,000 |
| | - | 25,000 |
| 8 Currentees given on helpolf of | | |
| <u>8. Guarantees given on behalf of</u> - Nalanda Foundation | 15,000,000 | 15 000 000 |
| | 15,000,000 | 15,000,000 |
| | 13,000,000 | 15,000,000 |
| <u>9. Guarantees given by</u> | | |
| - Bilakes Consulting Private Limited | 121,459,000 | 121,459,000 |
| (Guarantee against loans given to Career Launcher Education Foundation) | | 121,409,000 |
| | 121,459,000 | 121,459,000 |
| | ,_),000 | 121,459,000 |

41. Section 135 of the Companies Act, 2013, which came into effect on April 1, 2014, requires certain companies of the group to constitute a Corporate Social Responsibility (CSR) Committee of Directors, adopt a CSR Policy and spend at least 2% of average net profits of respective entities made during the immediately preceding three financial years towards CSR activities as set out in Schedule VII to the Companies Act, 2013.

Accordingly, the board of directors approved CSR Policies of the respective Companies at their meetings held on February 16, 2015. In accordance with the provisions of Section 135 of the Companies Act, 2013, such Companies were required to spend $\overline{\xi}$ 1,303,354 on prescribed CSR activities. However, as the policy was approved towards the end of the financial year, Companies could not implement the same and thus neither any CSR activity was undertaken nor any amount was spent towards CSR during the year and those companies expects to spend the same in next financial year. Further, in accordance with the guidance provided by the Institute of Chartered Accountants of India, no provision has been recorded in the books of account towards such unspent expenditure.



42. Employees share based payment plan

Pursuant to shareholder resolution dated March 6, 2008, the Company introduced "Employee Stock Option Plan 2008 (CL ESOP -2008)" which provides for the issue of 250,000 stock options to directors and employees of the Company and its subsidiaries companies. The plan entitles directors and employees to purchase equity shares in the Company at the stipulated exercise price, subject to compliance with vesting conditions. All exercised options shall be settled by physical delivery of equity shares. As per the plan holders of vesting options are entitle to purchase one equity share for each option. Till date 272,468 (previous year 248,968) stock options have been granted under this scheme.

The terms and conditions related to grant of the share options are as follows:

*Although a total of 250,000 options were available to be granted, these include grants that had been forfeited/lapsed, and pooled back, and granted again. At no point of time did the total number of options granted under the plan exceed 250,000.

The terms and conditions related to grant of the share options are as follows:

| Employees entitled | No. of options | Vesting cond | itions | Contractual life of options (in years) |
|--------------------------------|----------------|-----------------------|----------------|--|
| Directors of the Company | 154,857 | 3 years' service from | he grant date | 1.64 |
| Employees | 117,611 | 3 years' service from | he grant date | 4.19 |
| Share based payment expenses | | | March 31, 2015 | March 31, 2014 |
| Share based payment expenses | | | Amountin₹ | Amountin₹ |
| CL ESOP -2008 (Refer footnote) | | | 7,016,855 | 853,950 |

Footnote:

Includes reversal of liability amounting \mathfrak{F} 1,279,308 in current year and expenses amounting \mathfrak{F} 100,033 in the previous year on account of stock options of CLEIS, a subsidiary of the Company, to employees of the Company.

The information concerning stock options granted, exercised, forfeited and outstanding at the year end is as follows: ESOP to directors of the Company

| Particulars | March 31, 2015 | | March 31, 2014 | |
|--|----------------------------|--|----------------------------|---|
| | Number of Stock Options | Weighted average exercise Price(₹) | Number of Stock Options | Weighted average exercise Price (₹) |
| Employees Stock Option Plan 2008 | | | | |
| Outstanding at the beginning of the year | 9,600 | 300.00 | 9,600 | 300.00 |
| Granted during the year | - | - | - | - |
| Exercised during the year | 2,400 | 300.00 | - | - |
| Forfeited during the year | - | - | - | - |
| Expired during the year | 2,400 | 300.00 | - | - |
| Outstanding at the end of year | 4,800 | 300.00 | 9,600 | 300.00 |
| Exercisable at year end | 4,800 | 300.00 | 9,600 | 300.00 |
| Vested during the year | - | - | - | - |
| Weighted average grant date fair value per option for option granted during the year at less than fair value | - | - | - | |

ESOP to person other than directors of the Company

| Particulars | March Number of Stock Options | 31, 2015 Weighted average exercisePrice₹ | March 31, Number of Stock Options | 2014 Weighted average exercisePrice₹ |
|--|-------------------------------------|--|---|--|
| | Stock Options | exerciserrice | Stock Options | exerciserrice |
| Employees Stock Option Plan 2008 | 470.480 | 75, 255 | .0 | |
| Outstanding at the beginning of the year Granted during the year | 179,482 23,500 | 322.37 430.00 | 181,357 5,000 | 318.45 262.00 |
| Exercised during the year | 500 | 175.00 | - | - 202.00 |
| Forfeited during the year | | | 4,250 | 175.00 |
| Expired during the year | 2,125 | 175.00 | 2,625 | 175.00 |
| Outstanding at the end of year | 200,357 | 336.92 | 179,482 | 322.37 |
| Exercisable at year end | 167,107 | 330.46 | 15,750 | 214.13 |
| Vested during the year | 11,125 | 207.58 | 8,500 | 217.64 |
| Weighted average grant date fair value per option for option granted during the year at less than fair value | 23,500 | 430.00 | 5,000 | 415.00 |



The Black Scholes valuation model has been used for computing the weighted average fair value considering the following inputs:

| Particulars | March 31, 2015 | March 31, 2014 |
|--|-------------------|-------------------|
| Dividend yield (%) Expected volatility | - 76.65% | - 19.04% |
| Risk-free interest rate | 8.00% | 8.70% |
| Weighted average share price (in ₹) Exercise price(in₹) | 488.00 175-300 | 334.00 175-300 |
| | 1/5-500 | 1/5-500 |

*Expected volatility has been determined using historical fluctuation in share issue prices of the Company.

Apart from CL Educate Limited, one of its subsidiary namely Career Launcher Education Infrastructures and services Limited has also issued ESOPs.

Pursuant to shareholder resolution dated September 30, 2008, the Company introduced "CLEIS Employee Stock Options Plan 2008" which provides for the issue of 100,000 stock options to employees of the Company and its group companies/entities. The plan entitles employees to purchase equity shares in the Company at the stipulated exercise price, subject to compliance with vesting conditions. All exercised options shall be settled by physical delivery of equity shares. As per the plan holders of vesting options are entitle to purchase one equity share for each option. Till date 29,000 (previous year 25,000) stock options have been granted under this scheme.

The terms and conditions related to grant of the share options are as follows:

| Employees entitled | No. of options | Vesting conditions | Contractual life of |
|--------------------|----------------|--------------------------------------|---------------------|
| | | | options (in years) |
| Employees | 25,000 | 3 years' service from the grant date | 1.65 |

Expenses pertaining to employee stock option plan have been booked in CL Educate Limited, holding company, as stock options have been granted to employees of CL Educate Limited.

The information concerning stock options granted, exercised, forfeited and outstanding at the yearend is as follows:

| Particulars | March 31, 2015 | | March 31, 2014 | |
|--|----------------------------|-----------------------------------|----------------------------|-----------------------------------|
| | Number of Stock Options | Weighted average exercise १ | Number of Stock Options | Weighted average exercise ₹ |
| Employees Stock Option Plan 2008 | | | | |
| Outstanding at the beginning of the year | 20,000 | 97.50 | 15,000 | 80.00 |
| Granted during the year | - | - | 10,000 | 115.00 |
| Exercised during the year | 7,500 | 91.67 | 5,000 | 80.00 |
| Forfeited during the year | - | - | - | - |
| Expired during the year | - | - | - | - |
| Outstanding at the end of year | 12,500 | 101.00 | 20,000 | 97.50 |
| Exercisable at year end | - | - | 10,000 | 80.00 |
| Vested during the year | - | - | 5,000 | 80.00 |
| Option to employees of the holding company | 12,500 | 101.00 | 20,000 | 97.50 |
| Weighted average grant date fair value per option for option | - | - | 10,000 | 224.00 |
| granted during the year at less than fair value | | | | |

The Black Scholes valuation model has been used for computing the weighted average fair value considering the following inputs:

| Particulars | March 31, 2015 | March 31, 2014 |
|------------------------------------|----------------|----------------|
| Dividend yield (%) | - | - |
| Expected volatility | 48.54% | 64.29% |
| Risk-free interest rate | 7.88% | 8.67% |
| Weighted average share price (in₹) | 222.89 | 223.46 |
| Exercise price(in₹) | 80-115 | 80-115 |



43. In terms of the clause 22 of chapter V Micro, Small and Medium Enterprises Development Act 2006 (MSMED act 2006), the disclosure of payments due to any supplier as at March 31, 2015 are as follows:

| | March 31, 2015 Amountin₹ | March 31, 2014 Amountin₹ |
|--|-----------------------------|-----------------------------|
| The principal amount and the interest due thereon remaining unpaid to any supplier as at the end of each accounting year included in | | |
| - Trade payables Other current liabilities | 200,181,872 | 169,853,087 |
| - Payable for Expenses - Payable for Fixed Assets | 69,459,232 17,185,736 | 63,046,677 6,289,084 |
| Principal amount due to micro and small enterprises Interest due on above | | |
| | 286,826,840 | 239,188,848 |
| The amount of interest paid by the buyer in terms of section 16 of the MSMED ACT 2006 along with the amounts of the payment made to the supplier beyond day each accounting year. | | - |
| The amount of interest due and payable for the period of delay in making payment (which have been paid but beyond the appointment day during the year) but without adding the interest specified under the MSMED Act, 2006. | | - |
| The amount of interest accrued and remaining unpaid at the end of each accounting year. | - | - |
| The amount of further interest remaining due and payable even in the succeeding years, until such date when the interest dues as above are actually paid to the small enterprise for the purpose of disallowance as a deductible expenditure under section 23 of the MSMED Act 2006. | | - |

44. The Group has in accordance with the Accounting Standard- 15 'Employee Benefits' has calculated the various benefits provided to employees as under:

A Defined contribution Plan

During the year, the Group has recognized the following amounts in Statement of Profit and Loss:

| Particulars | | |
|--|----------------|----------------|
| | March 31, 2015 | March 31, 2014 |
| | Amountin₹ | Amountin₹ |
| Employers contribution to provident fund Employers | 23,675,475 | 19,031,200 |
| contribution to employee state insurance Employers | 9,986,632 | 10,022,455 |
| contribution to EDLI | 284,484 | 333,907 |
| Total | 33,946,591 | 29,387,562 |
| | | |

• • • • interitionally left • • • • •



B. Defined employee benefits and other long term benefit schemes:

| I. Actuarial | assumptions |
|--------------|-------------|
| | |

| Particulars | Earned Lear | ve (unfunded) | Employees Gratuity Fund | | |
|---|----------------|----------------|-------------------------|----------------|--|
| | March 31, 2015 | March 31, 2014 | March 31, 2015 | March 31, 2014 | |
| Discount rate (per annum) | 7.80%-8% | 9.07%-9.14% | 7.80%-8% | 9.07%-9.14% | |
| Expected rate of increase in compensation levels | 4.88%-8% | 5%-8% | 4.88%-8% | 5%-8% | |
| Expected rate of return on plan assets | NA | NA | 8-9% | 6.75%-8.75% | |
| Expected average remaining working lives of employees | 10.5-33.51 | 10.5-31.60 | 25.08-32.68 | 10.5-31.60 | |
| (years) | | | | | |
| Retirement age (years) | 58 | 58 | 58 | 58 | |
| Mortality table | IALM (2006-08) | IALM (2006-08) | IALM (2006-08) | IALM (2006-08) | |
| Ages | Withdrav | val Rate (%) | Withdrawal Rate (%) | | |
| Up to 30 Years | 1.28- 3.00 | 3.00- 4.57 | 1.70 -3.81 | 1.73-4.57 | |
| From 31 to 44 years | 2.00- 2.09 | 0.72- 2.00 | 0.75-2.00 | 0.06-2.00 | |
| Above 44 years | 0.00- 1.00 | 0.01- 1.00 | 0.01-1.00 | 0.01-1.00 | |

Note:

The discount rate has been assumed at 7.80-8.00% (previous year 9.07%-9.14%) which is determined by reference to market yield at the Balance Sheet date on government securities. The estimates of future salary increases, considered in actuarial valuation, take account of inflation, seniority, promotion and other relevant factors, such as supply and demand in the employment market.

| II. Present value of obligation | | | | | |
|--|----------------|----------------|-------------------------|----------------|--|
| Particulars | Earned Leav | | Employees Gratuity Fund | | |
| | March 31, 2015 | March 31, 2014 | March 31, 2015 | March 31, 2014 | |
| Present value of obligation at the beginning of the year | 8,749,408 | 7,316,555 | 14,628,837 | 13,713,690 | |
| Acqusition adjustment | (33,168) | 93,669 | (53,654) | 29,063 | |
| Current service cost | 2,524,320 | 1,750,869 | 6,044,305 | 3,957,588 | |
| Interest cost | 793,790 | 585,324 | 1,327,522 | 1,097,096 | |
| Benefit paid | (2,484,451) | (2,017,601) | (2,957,493) | (1,889,689) | |
| Actuarial (gain)/loss on obligation | 1,772,734 | 1,075,751 | 2,949,610 | (2,236,080) | |
| Present value of obligation at the end of the year | 11,322,633 | 8,804,567 | 21,939,127 | 14,671,668 | |

Note:

Opening Balance for Present Value of Obligation for Earned Leave and Employees Gratuity does not include Rs. XX and Rs. XX respectively which pertain to a subsidiary CLIP for which no actuarial valuation was carried out during the year and hence no actuarial data is available

| III. Fair value of plan assets | | |
|--|-------------------|----------------|
| Particulars | Employees Gratuit | y Fund |
| | March 31, 2015 | March 31, 2014 |
| Fair value of plan assets at the beginning of the year | 2,990,730 | 4,536,534 |
| Adjustment on account of wrong non-deduction by life | - | - |
| insurance corporation (LIC) in earlier year | | |
| Expected return on plan assets | 250,542 | 346,852 |
| Contributions | 2,180,487 | 88,063 |
| Benefits paid | (1,595,457) | (1,830,843) |
| Actuarial gain/(loss) on plan assets | 11,648 | (45,295) |
| Adjustment on account of difference in opening balance | 19,573 | - |
| Administrative Expenses | (5,024) | - |
| Fair value of plan assets at the end of the year | 3,852,499 | 3,095,311 |

Note:

Opening Balance for Fair Value of plan assets in respect of Employees Gratuity does not include Rs. XX which pertain to a subsidiary CLIP for which no actuarial valuation was carried out during the year and hence no actuarial data is available

IV. Expenses Recognised in the Statement of Profit and Loss for the year

| Particulars | Earned Leav | ve (unfunded) | Employees Gratuity Fund | | |
|--|----------------|----------------|-------------------------|----------------|--|
| | March 31, 2015 | March 31, 2014 | March 31, 2015 | March 31, 2014 | |
| Current service cost | 2,524,320 | 1,750,869 | 6,044,305 | 3,957,588 | |
| Interest cost | 793,790 | 585,324 | 1,327,522 | 1,097,096 | |
| Past service cost | - | - | - | - | |
| Expected return on plan assets | - | - | (250,542) | (346,852) | |
| Net actuarial (gain)/ loss to be recognized | 1,772,734 | 1,075,751 | 2,937,962 | (2,190,785) | |
| Expense recognised in statement of Profit and Loss | 5,090,844 | 3,411,944 | 10,059,247 | 2,517,047 | |



V. Reconciliation of present value of defined benefit obligation and fair value of assets

| V. Reconciliation of present value of defined benefit obligation and fair value of assets | | | | | | | | |
|---|----------------|----------------|----------------|----------------|--|--|--|--|
| Particulars | Earned Lear | ve (unfunded) | Employees | Gratuity Fund | | | | |
| | March 31, 2015 | March 31, 2014 | March 31, 2015 | March 31, 2014 | | | | |
| | | | | | | | | |
| Present value of obligation as at the end of the year | 11,322,633 | 8,804,567 | 21,939,127 | 14,671,668 | | | | |
| Above amount comprises of: | - | - | - | - | | | | |
| Short term present value of obligation | 356,821 | 343,672 | 844,672 | 302,409 | | | | |
| Long term provision | 10,965,812 | 8,460,895 | 21,094,455 | 14,369,259 | | | | |
| Total (A) | 11,322,633 | 8,804,567 | 21,939,127 | 14,671,668 | | | | |
| Fair Value of plan assets as at the end of the year | | - | 3,852,499 | 3,095,311 | | | | |
| Above amount comprises of: | | |))~)~))) | | | | | |
| Short term fair value of plan assets | | _ | 446,340 | 270,385 | | | | |
| Long term fair value of plan assets | - | - | 3,406,159 | 2,824,926 | | | | |
| Total (B) | | - | 3,852,499 | 3,095,311 | | | | |
| | | | | | | | | |
| Net (Asset)/ liability recognized in Balance Sheet as at year | 11,322,633 | 8,804,567 | 18,502,047 | 12,183,447 | | | | |
| end | | | | | | | | |
| Amount classified as: | | | | | | | | |
| Short term provision | 356,821 | 352,942 | 1,032,737 | 252,171 | | | | |
| Long term provision | 10,965,812 | 8,451,625 | 17,469,310 | 11,931,276 | | | | |
| Net asset recognized in Balance Sheet as at year end | | | | | | | | |
| Amount classified as: | | | 415,419 | 607,090 | | | | |
| Short term loans and advances | - | - | 2,182 | 220,147 | | | | |
| Long term loans and advances | | - | 413,237 | 386,943 | | | | |
| Long term loans and advances | | | 413,237 | 500,945 | | | | |

VI. Net assets/liability and actuarial experience gain/(loss) for present benefit obligation ('PBO') and plan assets and employers best estimate for next year

| (a) Employees Gratuity Fund | | | |
|---------------------------------------|----------------|-----------------------------|-----------------------------|
| Particulars | | | |
| | March 31, 2015 | March 31, 2014 | March 31, 2013 |
| | Amountin₹ | Amountin₹ | Amountin₹ |
| РВО | 21,939,127 | 14,671,668 | 13,713,690 |
| Plan assets | 3,852,499 | 3,095,311 | 4,536,534 |
| Net assets/(liability) | (18,086,628) | (11,576,357) | (9,177,156) |
| Experience gain/(loss) on PBO | (266,646) | 1,562,687 | 912,031 |
| Experience gain/(loss) on plan assets | 37,683 | (113,343) | (22,809) |
| | | March 31, 2012 Amountin₹ | March 31, 2011 Amountin₹ |
| РВО | | 9,566,128 | 8,151,870 |
| Plan assets | | 4,902,114 | 4,461,681 |
| Net assets/(liability) | | (4,664,014) | (3,690,189) |
| Experience gain/(loss) on PBO | | 1,294,277 | (1,028,815) |
| Experience gain/(loss) on plan assets | | 44,982 | (32,936) |

(b) Earned Leave (unfunded)

| | March 31, 2015 | March 31, 2014 | March 31, 2013 |
|---------------------------------------|----------------|-----------------------------|-----------------------------|
| | Amountin₹ | Amountin₹ | Amountin₹ |
| PBO | 11,322,633 | 8,804,567 | 7,316,555 |
| Plan assets | - | - | - |
| Net assets/(liability) | (11,322,633) | (8,804,567) | (7,316,555) |
| Experience gain/(loss) on PBO | 500,349 | (22,781) | (459,295) |
| Experience gain/(loss) on plan assets | - | - | - |
| | | March 31, 2012 Amountin₹ | March 31, 2011 Amountin₹ |
| РВО | | 6,040,968 | 5,525,796 |
| Plan assets | | - | - |
| Net assets/(liability) | | (6,040,968) | (5,525,796) |
| Experience gain/(loss) on PBO | | (215,990) | (89,083) |
| Experience gain/(loss) on plan assets | | | - |
| | | | |



The plan assets of the Group are managed by Life Insurance Corporation of India in terms of an insurance policy taken to fund obligations of the Group with respect to its gratuity plan. The categories of plan assets as a percentage of total plan assets is based on information provided by Life Insurance Corporation of India with respect to its investment pattern for group gratuity fund for investments managed in total for several other companies. Information on categories of plan assets as at March 31, 2015 has not been provided by Life Insurance Corporation of India.

| Particulars Employees Gratuity Fund Earned leave | | Amountin₹ 10,471,727 2,373,953 |
|--|----------------------------------|--------------------------------------|
| 45. Goodwill on consolidation Particulars | | |
| | March 31, 2015 Amountin₹ | March 31, 2014 Amountin₹ |
| Kestone Integrated Management Services Private Limited | 37,438,602 | 37,438,602 |
| G.K. Publications Private Limited | 140,292,256 | 140,292,256 |
| Career Launcher Education Infrastructure Services Private Limited Kestone Asia Hub Pte Ltd | 6,848,234 | 6,848,234 |
| Kestone Asia Hud Pte Ltd | 11,380,761 195,959,853 | 11,380,761 195,959,853 |
| | 20016261261 | 2001000 |
| 46. Capital work in progress: Particulars | | |
| | March 31, 2015 Amountin₹ | March 31, 2014 Amountin ₹ |
| Opening balance | 6,312,785 | 6,406,020 |
| Less: Capitalisation during the year | - | 93,235 |
| Balance at year end | 6,312,785 | 6,312,785 |
| 47. Exceptional items (net) Particulars | | |
| | March 31, 2015 | March 31, 2014 |
| | Amountin₹ | Amountin₹ |
| Balances written off of related party balances | | |
| i. Career Launcher Education Foundation (Refer footnote i) - Loans and advances written off ii.(Gain) | | 22 |
| on sale of investment in subsidiary | | 15,488,025 (2,229,032) |
| iii.Career Launcher Education Infrastructure Services Private Limited | | (2,229,032) |
| - Expense on employee stock option (ESOP) scheme (Refer footnote ii) | 22,841,122 | |
| | 22,841,122 | 13,258,993 |

Footnote:

(i) In the previous year, the Group has written off balances due in the nature of short terms loans and advances ('referred as balances') recoverable from Career Launcher Education Foundation, enterprise in which key management personnel and their relatives are able to exercise significant influence, as the loans and advances were considered unrecoverable on account of inability of Career Launcher Education Foundation to repay such amounts.

(ii) Pursuant to the Career Launcher Employee Stock Options Plan 2008, in the financial year 2008-09 CL Educate Limited, had granted 142,857 options of CL Educate Limited to Mr. Shantanu Prakash, director in CLEIS. These options were to be settled in equity in four tranches commencing from financial year 2013-14.

Mr. Shantanu Prakash in earlier years had communicated his unwillingness to exercise the options to the Board of CL Educate Limited. However, at the board meeting of CL Educate Limited held on September 22, 2014, Mr. Shantanu Prakash expressed his willingness to exercise the options granted to him and requested the Board to extend the exercise period.

Accordingly, during the year ending on March 31, 2015 CLEIS has made a provision of $\stackrel{?}{\underbrace{?}}$ 22,841,122 against the said options using the fair value method to account for the said stock-based employee compensation costs. Compensation cost is measured using independent valuation by a firm of Chartered Accountants using Black-Scholes model in accordance with the guidance note issued by the Institute of Chartered Accountants of India.



48. In the financial year 2009-10, the Company had given a franchisee to Ms Monica Oli in the name of Comprehensive Education and IT Training Institute to provide test preparation services in Dubai (UAE). In the financial year 2012-13, the Company had terminated the franchise agreement on account of non-recovery of fees collected by the franchisee from students. At the time of the cancellation of agreement the total amount of receivables from and payable to Ms Monica Oli in the name of Comprehensive Education and IT Training Institute were AED 1,019,842 (₹ 15,088,052) and AED 261,318 (₹ 3,866,069) respectively. The details of the amount recoverable are as follows:

1. An amount of AED 625,775 on account of short deposit of fee collected by Monica Oli in the name of the Company from the students;

2. An amount of AED 1,392,200 on account of fee collected by Monika Oli against the installment due as on January 31, 2013 and not deposited in the bank account of the Company.

3. An amount of AED 18,120 on account of settlement of wage account and cancellation of visa of Mr. Yogeshwar Singh Batyal by the Company;

4. An amount of AED 4,300 on account of payment of outstanding dues of bill in respect of communication expenses of Mr. Akhilesh Jha, an employee and erstwhile center manager of Dubai office of the Company.

In the previous year, the Company had adjusted/squared off traded receivables of AED 261,318 (₹ 3,866,069) against the amounts payable to AED 261,318 (₹ 3,866,069) on account of its share in the books of account.

In the previous year, the Company had initiated legal actions against Monica Oli to recover the said amounts. The Company had sent legal notice dated November 6, 2013 to Monica Oli asking her to pay the following amounts to the Company.

1) An amount of AED 2,040,395 as mentioned above;

2) An amount of AED 50,000 on account of losses suffered by the Company due to non-communication by Monika Oli regarding termination of agreement;

3) An amount of AED 1,000,000 on account of damages for starting a same/similar business in violation of terms of the agreement and unauthorizedly using data/information, manuals etc. pertaining to the Company;

The Company had preferred arbitration in the matter and the Hon'ble Arbitrator had issued notices to parties for appearance.

During the year, on March 16, 2015 the Hon'ble Arbritrator has passed an award amounting AED 2,063,267 (equivalent to ₹ 35,137,437) in favour of the Company.

49. Transfer Pricing

The Group is in the process of conducting a Transfer Pricing Study for the financial year 2014-15 using the services of an independent Chartered Accountant for Specified Domestic Transactions ('SDT') with its associated parties domiciled in India as stipulated in Section 92BA of the Income Tax Act, 1961, applicable in India, to determine whether such SDT with associated parties in India are being undertaken at "arm's length basis".

The management is of the opinion that all transactions with associated enterprises are undertaken at negotiated contracted prices on usual commercial terms and are at arms' length, and there will not be any impact on the financial statements as a consequence of the legislation.

• • • • intertionally left • • • • •



50. Statement of Net Assets and Profit or Loss Attributable to Owners and Minority Interest

| Name of the Entity | Net Assets i.e. Total assets minus total liabilities | | Share in Profit or Loss | |
|---|---|---------------|--|--------------|
| | As a %age of ₹ consolidated net assets | Amounts in₹ | As a %age of consolidated profit or loss | Amounts in |
| CL Educate Limited | 112.91% | 2,361,659,847 | 31.34% | 65,756,319 |
| Indian Subsidiary | | | | |
| Kestone Integrated Marketing Services Private Limited | 7.74% | 161,843,612 | 31.95% | 67,050,741 |
| CL Media Private Limited | 8.69% | 181,668,611 | 42.53% | 89,244,275 |
| G.K. Publications Private Limited | 0.73% | 15,300,655 | (0.90%) | (1,897,382) |
| CL Higher Education Services Private Limited | 0.00% | - | 0.11% | 223,977 |
| Career Launcher Education Infrastructure and Services Limited | (30.71%) | (642,439,442) | (5.12%) | (10,753,988) |
| MinorityInterest | | | | |
| Career Launcher Education Infrastructure and Services Limited | 0.65% | 13,621,171 | (0.11) | (221,572) |
| | 100.00% | 2,091,654,454 | 100.00% | 209,845,514 |



CLEducate Limited

Notes to the Consolidated Financial Statements for the year ended March 31, 2015

51. Segment Reporting

Primary Segment

The group has identified six reportable business segments as primary segments: Education & training programme (including sale of study material), Sale of educational books, Managed manpower services, Event management services, K-12 and vocational trainings. The segments have been identified and reported taking into account the nature of products, the differing risks and returns, the organisation structure and the internal financial reporting system.

Education & training programme (including sale of study material): This mainly includes coaching for higher education entrance exams.

Sale of educational books: This mainly includes publishing and sale of educational books to related and third parties.

Managed manpower services: The group provides extended skilled manpower services to clients across locations, markets and roles, ranging from managing enterprise customers, to channel relationships, to retail. On the basis of client requirements, group not only provide manpower but also equip, support and manage these skilled teams to meet the business objectives.

Event management services: The group helps its clients to conduct very large conferences combined with exhibitions and trade shows attended by thousands of persons, too much targeted seminars for focussed, exclusive audiences, to unique experiential activities.

K - 12: The group provided soft skills, infrastructure facilities and other support services to schools involved in Kinder garden to senior secondary studies.

Vocational training: Vocational training includes specific projects undertaken (including government projects).

... This space has been intentionally left blank ...



| <u>For the year ended March 31, 2015</u> Particulars | Education & training programme (including sale of | Vocational Training | K - 12 | Sale of educational books | Managed Manpower services | Event management services | Others | Eliminations | Amount in₹ Total |
|--|--|------------------------|-------------|---------------------------------|---------------------------------|---------------------------------|--------------------------|---------------|--|
| | study material) | | | | | | | | |
| Revenue External revenue Intersegment revenue | 1,175,922,410 | 313,126,332 | 72,585,462 | 168,307,383 240,541,238 | 450,038,443 1,109,562 | 510,959,450 9,803,000 | 45,277,382 60,209,846 | (311,663,646) | 2,736,216,862 - |
| Total revenue | 1,175,922,410 | 313,126,332 | 72,585,462 | 408,848,621 | 451,148,005 | 520,762,450 | 105,487,228 | 311,663,646 | 2,736,216,862 |
| Allocable Expenses Allocable Expenses (without eliminations) | 1,025,764,595 | 246,325,707 | 54,556,892 | 305,173,694 | 426,385,055 | 402,705,256 | 39,566,151 | 297,416,435 | 2,203,060,915 |
| Results Segment results | 150,157,814 | 66,800,625 | 18,028,570 | 103,674,927 | 24,762,950 | 118,057,194 | 65,921,077 | 14,247,210 | 533,155,947 |
| Unallocated expenses | | | | | | | | | 242,132,081 |
| Operating profit | | | | | | | | | 291,023,866 |
| Finance costs Other income including finance income Prior period expenses(net) | 17,473,598 | 1,264,965 | - | - | - | - | 76,492,636 | - | (93,568,132) 95,231,199 - |
| Exceptional expenses Profit before tax Income taxes Net profit | | | | | | | | | (22,841,122) 269,845,811 (60,221,869) 209,623,942 |
| As at March 31, 2015 | | | | | | | | | |
| Segment assets (excluding goodwill on consolidation) Segment assets Unallocable assets Total assets | 549,813,505 | 485,889,376 | 925,999,404 | 506,554,733 | 110,416,390 | 88,481,890 | 142,047,279 | 1,821,774,982 | 987,427,595 2,220,187,397 3,207,614,992 |
| Segment liabilities (excluding minority interest) Segment liabilities Unallocable liabilities Total liabilities | 336,222,066 | 149,612,424 | 264,897,546 | 257,068,817 | 57,039,408 | 120,172,623 | 37,424,066 | 434,108,182 | 788,328,768 523,591,623 1,311,920,391 |
| <u>Other information</u> Capital expenditure - allocable Capital expenditure - unallocable | 39,112,545 | 35,350,000 | 18,319,146 | 519,971 | - | - | 29,337,984 | 2,400,000 | 120,239,646 16,779,591 |
| Depreciation and amortisation - allocable | 28,778,419 | 11,207,843 | 16,896,040 | 2,996,752 | - | - | 7,127,440 | 4,143,109 | 62,863,385 14,530,883 |
| Other significant non-cash expenses (net) - allocable Other significant non-cash expenses (net) - unallocable | 51,242,290 | 18,001,527 | 22,841,122 | 3,933,709 | - | - | | | 96,018,648 1,393,628 |



CL Educate Annual Report 2014-15

| | programme (including sale of study material) | | | | | services | | | |
|---|--|----------------------------|--------------------------|----------------------------|----------------------------|----------------------------|---------------------------|---------------|---|
| Revenue External revenue Intersegment revenue | 1,016,456,146 | 162,872,660 | 60,845,143 | 2,854,670 258,620,367 | 429,954,344 651,693 | 303,653,611 6,279,599 | 210,210,561 34,982,240 | (300,533,899) | 2,186,847,135 |
| Total revenue | 1,016,456,146 | 162,872,660 | 60,845,143 | 261,475,037 | 430,606,037 | 309,933,210 | 245,192,801 | (300,533,899) | 2,186,847,135 |
| Allocable Expenses Allocable Expenses (without eliminations) | 734,509,614 840,211,180 | 137,582,365 155,109,766 | 56,568,210 58,128,210 | 143,116,296 143,116,296 | 380,312,402 380,312,402 | 249,836,365 249,836,365 | 52,037,060 210,545,593 | (283,297,500) | 1,753,962,312 1,753,962,312 |
| Results Segment results | 176,244,966 | 7,762,894 | 2,716,933 | 118,358,741 | 50,293,635 | 60,096,845 | 34,647,209 | (17,236,399) | 432,884,823 |
| Unallocated expenses | | | | | | | | | 235,886,088 |
| Operating profit | | | | | | | | | 196,998,735 |
| Finance costs Other income including finance income Prior period expenses(net) Exceptional expenses Profit before tax Income taxes Net profit | | | | | | | | | (89,710,517) 89,694,660 (1,898,506) (13,258,993) 181,825,379 (24,488,417) 157,336,962 |
| As at March 31, 2014 Segment assets (excluding goodwill on consolidation) Segment assets Unallocable assets Total assets | 421,294,545 | 180,973,555 | 459,202,373 | 224,193,581 | 94,246,534 | 88,028,333 | 258,231,732 | (250,629,604) | 1,475,541,049 1,336,795,799 2,812,336,848 |
| Segment_liabilities (excluding minority interest) Segment liabilities Unallocable liabilities Total liabilities | 214,638,743 | 81,537,524 | 27,112,404 | 61,287,000 | 48,466,626 | 50,246,165 | 145,803,537 | (221,827,904) | 407,264,095 814,108,605 1,221,372,700 |
| <u>Other information</u> Capital expenditure-allocable Capital expenditure-unallocable | 5,243,558 | 526,160 | 5,630,881 | 357,283 | - | - | 1,848,773 | | 13,606,655 7,273,195 |
| Depreciation and amortisation- allocable Depreciation and amortisation-unallocable | 7,253,788 | 723,067 | 12,791,864 | 1,603,324 | - | - | 4,578,464 | | 26,950,507 27,747,385 |
| Other significant non-cash expenses (net)-allocable Other significant non-cash expenses (net)-unallocable | 46,073,747 | 867,399 | 899,411 | - | - | - | 9,638,903 | | 57,479,460 3,108,410 |

Managed management

Sale of Manpower

For the year ended March 31, 2014

CL Educate Limited Notes to the Consolidated Financial Statements for the year ended March 31, 2015

Education & training

Particulars



Amount in ₹

Eliminations

Secondary Segment The group has identified geographical segment as secondary segment.

Financial information about the geographic segment is given below:

| Particulars | | | |
|----------------------|---------------|------------|---------------|
| | Within India | Overseas | Total |
| Segment revenue | 2,720,137,850 | 16,079,012 | 2,736,216,862 |
| Segment assets | 3,206,950,345 | 664,647 | 3,207,614,992 |
| Segment liabilities | 1,297,815,730 | 14,104,661 | 1,311,920,391 |
| Capital expenditures | 136,681,587 | 337,651 | 137,019,237 |
| | | | |

For the year ended March 31, 2014

For the year ended March 31, 2015

| , and could be | | | |
|----------------------|---------------|------------|---------------|
| | Within India | Overseas | Total |
| Segment revenue | 2,186,847,135 | - | 2,186,847,135 |
| Segment assets | 2,789,872,753 | 22,464,095 | 2,812,336,848 |
| Segment liabilities | 1,221,104,018 | 268,682 | 1,221,372,700 |
| Capital expenditures | 20,717,907 | 161,943 | 20,879,850 |

52. The Company has filed legal cases against its debtors for recovery of outstanding receivables amounting 🔻 38,141,202. The Company is of the view that all such balances are fully recoverable and no provision is required. Further, the Company has also field cases against certain parties for recovery of damages amounting 🖏 5,038,864 arising from fraudulent use of company's brand name, violation of terms and conditions of employment etc. The Company is hopeful of favorable outcome of such cases. However, the amount likely to be realized on settlement of such cases is currently not ascertainable realistically. The Company does not expect any adverse impact on the financial position as a consequence of these legal cases. The Company has recorded all expenses pertaining to legal & professional charges in respect of all such cases.

53. The Company has reclassified/regrouped previous year figures where necessary to conform to the current year's classification.

As per our report of even date.

For Haribhakti & Co. LLP Chartered Accountants ICAI Firm Registration No.:103523W

Raj Kumar Agarwal Partner Membership No.:074715

Place: New Delhi Date : June 23, 2015

For and on behalf of the Board of Directors of **CL Educate Limited**

Sd/-Gautam Puri Managing Director DIN: 00033548

Vivek Garg Senior Vice President - Finance

Place: New Delhi Date : June 23, 2015

Sd/ Nikhil Mahajan Director and CFO DIN: 00033404

Rachna Sharma Company Secretary ICSI M. No.: A17780



CL EDUCATE LIMITED

CIN: U74899DL1996PLC078481 **Registered & Corporate Office:** A-41, Espire Building, Lower Ground Floor, Mohan Co-operative Industrial Area Main Mathura Road, New Delhi – 110 044 Tel.: 011–4128 0800 / 1100, Fax: 011-4128 1101 Website: www.cleducate.com, E-mail: rachna.sharma@careerlauncher.com

Notice

NOTICE is hereby given that the 19th ANNUAL GENERAL MEETING of the members of CL Educate Limited (formerly known as Career Launcher (India) Limited) will be held on Monday the 07th day of September, 2015 at 11.00 A.M at the Registered office of the Company situated at A-41, Espire Building, Lower Ground Floor, Mohan Co-operative Industrial Area, Main Mathura Road, New Delhi – 110 044 to transact the following business:

ORDINARY BUSINESS:

Item No. 1 - Adoption of Annual Accounts - To receive, consider and adopt,

- a. the Audited Financial Statements of the Company for the Financial Year ended 31st March, 2015, and the reports of the Board of Directors and Auditors thereon;
- b. the Audited Consolidated Financial Statements of the Company for the Financial Year ended 31st March, 2015, and the report of Auditors thereon;

Item No. 2 – Retirement by Rotation- To appoint a director in place of Mr. Gautam Puri (DIN: 00033548), Vice **Chairman and Managing Director of the Company,** who retires by rotation at the ensuing **Annual General Meeting**, and who, being eligible offers himself for re-appointment.

Item No. 3 – Ratification of the Appointment of Statutory Auditors

To ratify the appointment of statutory auditors of the Company, and to fix their remuneration and to pass with or without modification(s), the following resolution as an **Ordinary Resolution**:

"RESOLVED THAT pursuant to section 139, 142 and other applicable provisions of the Companies Act, 2013 and Rules made thereunder, and pursuant to the recommendation of the Audit Committee as well as of the Board of Directors, and pursuant to the confirmation of the appointment of the Auditors for a period of 5 years by the members of the Company at the Annual General Meeting held on September 05, 2014, the members hereby ratify the appointment of



M/s Haribhakti & Co, Chartered Accountants, LLP (Firm Registration No. – 103523W), as the Statutory Auditors of the Company for the Financial Year 2015-16.

RESOLVED FURTHER THAT the Board of Directors be and is hereby authorized to fix such remuneration as may be agreed upon between the Auditors and the Board of Directors."

SPECIAL BUSINESS:

Item No. 4- To ratify the remuneration fixed by the Board for the Cost Auditor of the Company, as well as to authorize Board to fix/alter/amend/negotiate the remuneration payable to the Cost Auditor in future;

To consider and if thought fit, to pass, with or without modification(s), the following resolution as an **Ordinary Resolution**:

"**RESOLVED THAT** pursuant to the provisions of Section 148 and all other applicable provisions, if any, of the Companies Act, 2013 read with Companies (Cost Audit and Records) Rules, 2014 and the Companies (Audit and Auditors) Rules, 2014 (including any statutory modifications thereof, for the time being in force), the members hereby approve of and ratify both, the Board's decision of appointing M/s Sunny Chhabra and Company, Cost Accountants (Firm Registration No. 101544) as the Cost Auditor of the Company for the Financial Year 2014-15, as well as the remuneration fixed by the Board in this behalf.

RESOLVED FURTHER THAT the members hereby authorize the Board to fix, negotiate, alter, amend or modify the remuneration to be paid to the Cost Auditors of the Company, from time to time, as may be mutually agreed by the Cost Auditor and the Board.

RESOLVED FURTHER THAT the Board of Directors of the Company be and is hereby authorised to do all such acts, deeds and things as may be necessary for the purpose of giving effect to this resolution".

Item No. 5 – Approval to increase Borrowing Powers of the Board under Section 180(1)(c) of the Companies Act, 2013.

To consider and if thought fit, to pass, with or without modification(s), the following resolution as a **Special Resolution**:

"**RESOLVED THAT** in supersession of the earlier Ordinary Resolution passed in this respect, under Section 293(1)(d) of the Companies Act, 1956 at the Extra Ordinary General Meeting of the Company held on May 31, 2008 and pursuant to the provisions of Section 180(1)(c) and all other applicable provision, if any, of the Companies Act, 2013 and the Rules framed thereunder (including any statutory modification or reenactment thereof, for the time being in force), and the Articles of Association of the Company, members' consent be and is hereby accorded, as a special resolution, to increase the borrowing powers of the Board so as to bring within the ambit of Board's absolute discretion, the power to borrow moneys, for and on behalf of the Company, with or without security and on such terms and conditions as the Board may in its absolute discretion deem fit, and for any purpose whatsoever, such that the moneys to be borrowed together with the moneys already borrowed, (excluding temporary loans obtained from the Company's bankers in the ordinary course of Business) at any given point of time does not exceed Rs. 1,500,000,000/- (Rupees One Hundred and Fifty Crores only), notwithstanding that the moneys to be borrowed together with the moneys already borrowed by the Company (apart from cash credit arrangements, discounting of bills and other temporary loans obtained or to be obtained from the Company's bankers in the ordinary course of business) exceeds the aggregate of the paid up share capital of the Company and its free reserves, that is to say, reserves not set apart for any specific purpose.



RESOLVED FURTHER THAT the Board be and is hereby authorised and empowered to arrange or settle the terms and conditions on which such moneys are to be borrowed from time to time as to interest, repayment, security or otherwise as it may in its absolute discretion think fit;

RESOLVED FURTHER THAT for the purpose of giving effect to this Resolution, the Board of the Company be and is hereby authorised to do all such acts, deeds, matters and things and give such directions as it may in its absolute discretion deem necessary, proper or desirable and to settle any question, difficulty or doubt that may arise in this regard and also to delegate to the extent permitted by law, all or any of the powers herein conferred to any Committee of Directors or the Managing Director or any Director(s) or any Key Managerial Personnel (KMPs) or any other Officer(s) of the Company."

Item No. 6 – Approval under section 180 (1)(a) of the Companies Act, 2013 for creation of Mortgage and Charge. To consider and if thought fit, to pass, with or without modification(s), the following resolution as a **Special Resolution**:

"**RESOLVED THAT** in supersession of the earlier Ordinary Resolution passed under Section 293(1)(a) of the Companies Act, 1956 at the Extra Ordinary General Meeting of the Company held on May 31st, 2008 and pursuant to Section 180 (1)(a) and other applicable provisions, if any, of the Companies Act, 2013 (including any statutory modifications thereof, for the time being in force), and subject to the rules framed by the Reserve Bank of India in this behalf, the

consent of the Company be and is hereby accorded to the Board of Directors (hereinafter referred as 'Board' which expression shall also include a committee thereof) of the Company to mortgage, hypothecate and/or create charge, in addition to any other mortgage, hypothecations or charges created/to be created by the Company, in such form and manner and with such ranking and at such time and on such terms as the Board may determine, on any of the movable and/or immovable properties of the Company (including but not limited to all intangible property, rights and benefits under all contracts and agreements entered into by the Company and the monies of and long term receivables of, and the loans and advances made by, the Company), both present and future, and/or the whole or substantially the whole of the undertaking or any part of properties of the Company where so ever situated, and it would be deemed to include any other units or project acquired or to be acquired after this resolution is passed in favour of the lender(s) and/or their agent or trustees for securing the borrowings and financial assistance obtained/to be obtained from banks, public financial institutions, body(ies) corporate or any other party by the Company, from time to lime, subject to the limits approved under Section 180(1)(c) of the Companies Act, 2013, together with interest, at the respective agreed rates, additional interest, compound interest, accumulated interest, liquidated damages, commitment fee, premium on prepayment, additional interest, further interest, remuneration of the agent(s), trustee(s), if any, all other costs, charges and expenses and all other monies payable by the Company in terms of the financing documents, or any other documents. entered into/to be entered into between the Company and the lenders, agents and trustees in respect of the said borrowings/financial assistance and containing such specified terms and conditions and covenants in respect of enforcement of security(ies) as may be stipulated in that behalf and agreed to between the Company and the lender, (including their agent(s), trustee(s)).

RESOLVED FURTHER THAT for the purpose of giving effect to this Resolution, the Board of the Company be and is hereby authorised to do all such acts, deeds, matters and things and give such directions as it may in its absolute discretion deem necessary, proper or desirable and to settle any question, difficulty or doubt that may arise in this regard and also to delegate to the extent permitted by law, all or any of the powers herein conferred to any Committee of Directors or the Managing Director or any Director(s) or any Key Managerial Personnel (KMPs) or any other Officer(s) of the Company."



Item No. 7 – To Approve Further investment in the shares of CLEIS, by making an offer to purchase all the CLEIS shares held by 'Bilakes Consulting Private Limited' and pay back partly in cash, and partly in kind (by effecting a share swap) by allotting fresh equity shares;

To consider and if thought fit, to pass, with or without modification(s), the following resolution as a **Special Resolution**:

"RESOLVED THAT subject to the receipt of all the applicable governmental and regulatory approvals, and with a view to make Career Launcher Education Infrastructure and Services Limited (CLEIS) a 100% subsidiary of the Company, the consent of the members be and is hereby accorded to the Company and to the Board of Directors to make a further investment in the shares of CLEIS, by purchasing all the CLEIS shares held by Bilakes Consulting Private Limited (hereinafter 'Bilakes'), (being the only other shareholder of CLEIS apart from the Company, CL Educate Limited as on August 03, 2015), partly for cash, and partly in kind.

RESOLVED FURTHER THAT in kind consideration be paid by effecting a share swap transaction by offering a share swap option to Bilakes in exchange for equity shares of CL Educate Limited (the "CLE Equity Shares"), such that Bilakes shall be entitled to receive 1 (one) CLE Equity Share for every 2.10 (two point one zero) CLEIS Equity Shares held by Bilakes (the "Share Swap"), subject to adjustments, and rounding up.

RESOLVED FURTHER THAT for the purpose of the above arrangement, CLE shares be valued at Rs. 590/- per share, CLEIS shares be valued at Rs. 281/- per share, and the share swap ratio, accordingly be agreed to be 2.1:1, all valuations been done by an Independent Category 1 Merchant Banker, vide Valuation Reports dated August 1, 2014.

RESOLVED FURTHER THAT under the above arrangement, 32029 nos. of CLEIS shares be purchased from Bilakes for cash, total 'in cash consideration' being 90 Lakhs, and 167524 nos. of CLEIS shares be purchased from Bilakes in kind, total 'in kind consideration' being 4.71 Cr, by allotting upto 79774 nos. of fresh CLE equity shares to Bilakes.

RESOLVED FURTHER THAT in order to give effect to the share swap transaction, and pursuant to the provisions of Section 42, 62 and all other applicable provisions, if any, of the Companies Act, 2013 (the Act) read with the Rule 14 of Companies (Prospectus and Allotment of Securities) Rules, 2014 (including any statutory modification(s) thereto or reenactment thereof for the time being in force) and in accordance with the provisions contained in the Memorandum and Articles of Association, the consent of the shareholders of the Company be and is hereby accorded, by way of a special resolution, to the Board of Directors of the Company, to offer, issue and allot upto 79774 (Seventy Nine Thousand Seven Hundred and Seventy Four) Equity Shares of the Company, to Bilakes Consulting Private Limited subject to the acceptance of the offer of share swap by Bilakes, in which case, the consideration for CLE shares so allotted shall be payable other than in cash, in the form of CLEIS shares of the same value that would be transferred in the name of CLE by Bilakes.

RESOLVED FURTHER THAT the equity shares so issued and allotted shall rank pari passu with the existing equity shares of the Company in all respects including entitlement to dividend and may be allotted either in physical or in demat form.

RESOLVED FURTHER THAT Mr. Gautam Puri, Vice Chairman & Managing Director, Mr. Nikhil Mahajan, Executive Director & Chief Financial Officer and Ms. Rachna Sharma, Company Secretary, be and are hereby jointly and severally authorized for and on behalf of the Company to do all such acts, deeds, matters and things as may be necessary or as may be required from time to time to give effect to this resolution including but not limited to registering the name of the allottees as a member in the Register of Members of the Company and making the requisite filings with the Registrar of Companies, NCT of Delhi and Haryana.

RESOLVED FURTHER THAT share certificates be issued to the allottee under the signature of Mr. Gautam Puri, Vice Chairman & Managing Director, Mr. Nikhil Mahajan, Executive Director & Chief Financial Officer, and Ms. Rachna



Sharma, Company Secretary and that the Common Seal of the Company be affixed upon the same in accordance with the provisions contained in the Article of Association of the Company, in the presence of Mr. Gautam Puri, Mr. Nikhil Mahajan and Ms. Rachna Sharma."

Item No. 8 – Preferential allotment of Equity Shares (as part consideration against the acquisition of a minimum of 51% stake) to 'Accendere Knowledge Management Services Private Limited'

To consider and if thought fit, to pass, with or without modification(s), the following resolution as a **Special Resolution**:

RESOLVED THAT in accordance with the provisions contained in the Memorandum and Articles of Association of the Company and pursuant to the provisions of Section 42, 62 and all other applicable provisions, if any, of the Companies Act, 2013 read with the Rule 14 of Companies (Prospectus and Allotment of Securities) Rules, 2014 (including any statutory modification(s) thereto or reenactment thereof for the time being in force), the consent and approval of the members of the Company be and is hereby accorded, as a special resolution, to the issuance and allotment of upto 185830 nos. (One lakh Eighty Five Thousand Eight Hundred and Thirty) fully paid up Equity Shares of the Company at a face value of Rs.10/- each, at an issue price of Rs. 590/- per share (being the fair price derived by an independent Category 1 Merchant Banker), forming part of the Authorized Share Capital of the Company to the following allottees for consideration otherwise than in cash, consideration being the acquisition of a minimum of 51% shareholding of Accendere Knowledge Management Services Private Limited from its promoter and/or other shareholders:

| Name of Allottees | No. of shares to be issued | Price at which iss (in Rs.) | suedTotal Amount of shares (in Rs. Cr) |
|--------------------------|----------------------------|--------------------------------|---|
| Mr. Praveen Dwarakanath | 92915 | 590 | 5.48 |
| Mr. Shivaraman Ramaswamy | 92915 | 590 | 5.48 |
| Total | 185830 | | 10.96 |

RESOLVED FURTHER THAT the equity shares so issued and allotted shall rank pari passu with the existing equity shares of the Company in all respects including entitlement to dividend and may be allotted either in physical or in demat form.

RESOLVED FURTHER THAT Mr. Gautam Puri, Vice Chairman & Managing Director, Mr. Nikhil Mahajan, Executive Director & Chief Financial Officer and Ms. Rachna Sharma, Company Secretary, be and are hereby jointly and severally authorized for and on behalf of the Company to do all such acts, deeds, matters and things as may be necessary or as may be required from time to time to give effect to this resolution including but not limited to registering the name of the allottees as a member in the Register of Members of the Company and making the requisite filings with the Registrar of Companies, NCT of Delhi and Haryana.

RESOLVED FURTHER THAT share certificates be issued to the allottees under the signature of Mr. Gautam Puri, Vice Chairman & Managing Director, Mr. Nikhil Mahajan, Executive Director & Chief Financial Officer, and Ms. Rachna Sharma, Company Secretary and that the Common Seal of the Company shall be affixed upon the same in the presence of Mr. Gautam Puri, Mr. Nikhil Mahajan, and Ms. Rachna Sharma."



By Order of the Board For CL Educate Limited

Sd/-Nikhil Mahajan Director DIN No. : 00033404 Designation: Whole – Time Director & CFO Address: H. No. 457, Sector – 30, Faridabad – 121003, Haryana

New Delhi August 03, 2015

NOTES:

- 1. A member entitled to attend and vote at the meeting is entitled to appoint a proxy to attend and vote instead of himself/herself and such proxy need not be a member of the Company. Proxy in order to be effective must be deposited at the company's Registered Office not less than 48 (Forty Eight) hours before the commencement of the meeting. A person can act as proxy on behalf of members not exceeding fifty (50) and holding in the aggregate not more than ten percent of the total share capital of the Company.
- 2. In the case of Corporate Member, it is requested to send a certified copy of the Board Resolution authorizing the representative to attend and vote on its behalf at the meeting
- 3. Members desirous of any further information regarding the special business matters to be transacted may write to the company at its registered office at least seven days before the date of the meeting so as to enable the management to keep the information ready.
- **4.** An Explanatory Statement pursuant to section 102(1) of the Companies Act, 2013 containing details and explanations with respect of the special business to be transacted at the meeting, enumerated under Item Nos. 04 to 08 of the Notice, is annexed hereto.
- 5. Electronic copy of the Annual Report for the Financial Year 2014-15 is also being sent to all the members whose email IDs are registered with the Company for communication purposes. Members may note that the Notice of the 19th Annual General Meeting of the Company, along with the Annual Report 2014-15 will be available on the Company's website <u>www.cleducate.com</u>.
- 6. All documents referred to in the accompanying Notice and the Explanatory Statement shall be open for inspection at the Registered Office of the Company during normal business hours (9.00 am to 5.00 pm) on all working days except Saturdays, up to and including the date of the Annual General Meeting of the Company.



7. The Register of Members and the Share Transfer books of the Company will remain closed from August 03, 2015 to September 07, 2015 (both days inclusive) for annual closing.

EXPLANATORY STATEMENT IN RESPECT OF THE SPECIAL BUSINESS TO BE TRANSACTED AT THE MEETING, PURSUANT TO SECTION 102(1) OF THE COMPANIES ACT, 2013:

ITEM NO. 4

Pursuant to the provisions of Section 148 and all other applicable provisions, if any, of the Companies Act, 2013 read with Companies (Cost Audit and Records) Rules, 2014 and the Companies (Audit and Auditors) Rules, 2014 (including any statutory modifications thereof, for the time being in force), the Board at its meeting held on 16.02.2015, on the recommendations of the Audit Committee, has appointed **M/s Sunny Chhabra and Company, Cost Accountants (Firm registration no. 101544)** as the Cost Auditor to conduct an audit of the Cost Accounting Records of the Company for the Financial Year 2014-15, as well as determined the remuneration in this behalf.

In accordance with the provisions of Section 148 of the Companies Act, 2013 read with the rule 14 of the Companies (Audit and Auditors) Rules, 2014, the appointment and remuneration of the cost auditor is required to be approved and ratified by the shareholders of the Company.

The Board, therefore, recommend the Resolution to be passed as an Ordinary Resolution by the Members.

None of the Directors of the Company either directly or through their relatives are, in any way, concerned or interested, whether financially or otherwise, in the proposed Resolution.

ITEM NO. 5

At an Extra Ordinary General Meeting of the Company held on May 31, 2008, an Ordinary Resolution pursuant to Section 293(1)(d) of the Companies Act, 1956 was passed by the Members authorising the Board of Directors (hereinafter referred as 'Board') of the Company to borrow any sums of money from time to time as they may deem fit, in excess of the limits specified under section upto an amount not exceeding Rs. 1,000,000,000/- (Rupees One Hundred Crore Only).

However, pursuant to the provisions of Section 18o(1)(c) of the Companies Act, 2013, which has been made effective from September 12, 2013, the Board can exercise borrowing powers only with the consent of the Members of the Company by way of a Special Resolution, unlike Ordinary Resolution as required under Section 293(1)(d) of the Companies Act, 1956 and it is also anticipated that the funds requirement of the Company may substantially grow in view of the expanded activities, it is considered necessary to increase the present borrowing powers to a sum not exceeding Rs. 1,500,000,000/- (Rupees One Hundred and Fifty Crores only).

Therefore, in order to ensure compliance under the new enactment, it is necessary for the Company to take the approval of Members by way of a Special Resolution for enabling the Board to exercise the powers to borrow any sums of money from time to time as they may deem fit for any purpose whatsoever, such that the moneys to be borrowed together with the moneys already borrowed, (excluding temporary loans obtained from the Company's



bankers in the ordinary course of Business) at any given point of time does not exceed Rs. 1,500,000,000/- (Rupees One Hundred and Fifty Crores only).

The Board, therefore, recommend the Resolution to be passed as a Special Resolution by the Members.

None of the Directors of the Company either directly or through their relatives are, in any way, concerned or interested, whether financially or otherwise, in the proposed Resolution, except to the extent of their shareholding in the Company, if any.

ITEM NO. 6

At an Extra Ordinary General Meeting of the Company held on May 31, 2008, an Ordinary Resolution pursuant to Section 293(1)(d) of the Companies Act, 1956 was passed by the Members authorising the Board of Directors (hereinafter referred as 'Board') of the Company for enabling the Board to exercise the power to mortgage, hypothecate, pledge and/or create charge, security on the moveable and/or immoveable, tangible and/or intangible properties of the Company, from time to time.

However, Pursuant to the provisions of Section 18o(1)(a) of the Companies Act, 2013, which has been made effective from September 12, 2013, it is necessary for the Company to take the approval of Members by way of a Special Resolution, unlike Ordinary Resolution as required under Section 293(1)(a) of the Companies Act, 1956, and as mentioned above in Item No. 4, it is proposed to increase the borrowing powers to Rs. 1,500,000,000/- (Rupees One Hundred and Fifty Crores only), to secure such borrowings, the Company would be required to mortgage and/or charge its moveable and/or immoveable properties, the whole or substantially the whole of the undertaking(s) or any other assets of the Company (both present and future) in favour of the financial institutions/banks/ other lender(s)/ trustees.

Therefore, in order to ensure compliance under the new enactment and secure the borrowings, it is necessary for the Company to take the approval of Members by way of a Special Resolution. In the circumstances, the Board, recommend the Resolution to be passed as a Special Resolution by the Members.

None of the Directors of the Company either directly or through their relatives are, in any way, concerned or interested, whether financially or otherwise, in the proposed Resolution, except to the extent of their shareholding in the Company, if any.

ITEM NO. 7

| S. No. | Name of the Shareholders | No. of shares held | Shares held in % |
|--------|------------------------------------|-----------------------|---------------------|
| 1 | CL Educate Limited | 9265841 | 98.08 |
| 2 | Bilakes Consulting Private Limited | 181759 | 1.92 |
| 3 | Mr. Satya Narayanan .R* | 1 | 0.00 |

The present shareholding structure of CLEIS, one of the subsidiary companies, is as follows:



| 4 | Mr. Gautam Puri* | 1 | 0.00 |
|---|-------------------------------|---------|--------|
| 5 | Mr. Nikhil Mahajan* | 1 | 0.00 |
| 6 | Mr. Shiva Kumar Ramachandran* | 1 | 0.00 |
| 7 | Mr. Sreenivasan .R* | 1 | 0.00 |
| 8 | Mr. Sujit Bhattacharyya* | 1 | 0.00 |
| | TOTAL | 9447606 | 100.00 |

* Nominee shareholders of CL Educate Limited.

At present, Bilakes Consulting Private Limited (hereinafter "Bilakes") holds 181759 nos. of equity shares of CLEIS (after considering all the transfers including NRIs) and with a view to make Career Launcher Education Infrastructure and Services Limited (CLEIS) a 100% subsidiary of the Company, an exit opportunity has been given to Bilakes by purchasing all the CLEIS shares held by Bilakes, (being the only other shareholder of CLEIS apart from the Company, CL Educate Limited as on August 03, 2015), partly for cash, and partly in kind.

Company has already purchased 17794 nos. of CLEIS shares from Bilakes in cash for a payment of Rs. 50 Lakhs, under Board's approval in its meeting held on May 13, 2015 and now intends to further purchase 14235 nos. of CLEIS shares from Bilakes, for cash, at the rate of Rs. 281/- per share, total consideration being approx. Rs. 40 Lakhs.

The balance consideration be paid to Bilakes by effecting a share swap transaction by offering a share swap option to Bilakes in exchange for equity shares of CL Educate Limited (the "CLE Equity Shares"), such that Bilakes shall be entitled to receive 1 (one) CLE Equity Share for every 2.10 (two point one zero) CLEIS Equity Shares held by Bilakes (the "Share Swap"), subject to adjustments, and rounding up.

In order to give effect to above mentioned share swap transaction, 167524 nos. of CLEIS shares, valued at Rs. 281/- per share, will be purchased by the Company from Bilakes for consideration other than cash and in lieu thereof the Company will issue and allot equivalent value of CL shares i.e. 79774, valued at Rs. 590/- per share to Bilakes for consideration other than cash, swap ration being 2.10:1, which is in accordance with the Valuation Report dated 1st August, 2014, derived from M/s. V.B. Desai Financial Services Limited, a Category I Merchant Banker.

The proposal for the allotment of equity shares of the Company pursuant to the Share Swap is subject to the approval of the shareholders of the Company, by way of a special resolution.

The information as required for preferential allotment is enumerated below:

1) The Object of the Preferential Issue:

The object of the preferential issue is to make further investment in Career Launcher Education Infrastructure and Services Limited (CLEIS) in order to make it a 100% subsidiary of the Company.

2) Total no. of shares to be issued: 79774 (Seventy Nine Thousand Seven Hundred and Seventy Four) equity shares.



3) The price/price band at/within which the allotment is proposed:

The equity shares shall be issued and allotted at Rs. 590/- per share . The price has been derived from the Valuation Report issued by M/s. V.B. Desai Financial Services Limited, Mumbai, a Category 1 Merchant Banker.

Basis on which the price has been arrived at along with report of the registered valuer: The share price has been determined on the basis of Valuation Report given by V.B. Desai Financial Services Limited, Mumbai. A copy of the Report has been made available at the Registered Office of the Company, which may be inspected by the members.

4) The relevant date on the basis of which price has been arrived at: August 1, 2014 is the date on which the valuation report is received by the Company and the same holds true and valid as on the date of this statement.

5) The class or classes of persons to whom the allotment is proposed to be made:

The shares will be issued and allotted to Bilakes Consulting Private Limited, the Corporate promoter of CLE, and the only other shareholders of CLEIS, apart from the Company, CL Educate Limited, whose name appears on the Register of Members of CLEIS as on August 03, 2015, being the record date.

6) Intention of promoters / directors / key managerial personnel to subscribe to the offer:

Promoters / Directors / Key Managerial Personnel of the Company do not intend to subscribe to the preferential issue authorized by this resolution.

7) Proposed time within which the allotment of equity shares will be completed:

The Company will complete the issue and allotment of Equity shares within a period of 12 months from the date of passing of the resolutions by the shareholders.

8) Names of the proposed allottees and the percentage of post preferential offer capital that may be held by them:

Post offer capital detail

| S. No. | Name of the Proposed Allottee | No. of Shares proposed to be issued | In % |
|--------|------------------------------------|--|-------|
| 1. | Bilakes Consulting Private Limited | 1253090 | 10.69 |
| TOTAL | | 1253090 | 10.69 |

9) Whether a change in control is intended or expected:

There will not be any change in the management control of the Company on account of this proposed preferential allotment except some minor changes in the shareholding pattern as well as voting rights.



10) The number of persons to whom allotment on preferential basis have already been made during the year, in terms of number of securities as well as price:

The Company proposing the issuance and allotment of its shares to below mentioned person(s) and the same has already been presented before the Board in the same Board meeting in which the allotment to Bilakes Consulting Private Limited is placed for Board's approval. Details of said allotment are as follows:

| S. No. | Name of the Persons | No. of Shares issued or proposed to be issued | Total Price @590/- (Rs. In Cr.) |
|--------|--------------------------|--|---------------------------------------|
| 1. | Mr. Praveen Dwarakanath | 92915 | 5.48 approx. |
| 2. | Mr. Shivaraman Ramaswamy | 92915 | 5.48 approx. |
| | TOTAL | 185830 | 10.96 |

11) Justification for allotment proposed to be made for consideration other than cash together with valuation report of the registered valuer:

The object and justification of the Preferential issue is to make CLEIS, a 100% subsidiary of CL Educate Limited, by investing in its shares, and paying partly in kind, in the form of CLE shares.

12) Shareholding Pattern before and after the issue of shares involved in the present resolution is as below:

| S. No. | Category | Pre Issue | | Post Issue | |
|--------|----------------------------------|-----------------------|----------------------|-----------------------|----------------------|
| | | No. of shares held | % of shareholding | No. of shares held | % of shareholding |
| Α | Promoter's Holding: | | | | |
| 1 | Indian: | | | | |
| | Individual | 6495727 | 55.77 | 6495727 | 55.39 |
| | Bodies Corporate | 1173316 | 10.07 | 1253090 | 10.69 |
| | Sub Total | 7669043 | 65.84 | 7748817 | 66.07 |
| 2 | Foreign Investors | 0 | 0.00 | 0 | 0.00 |
| | Sub Total (A) | 7669043 | 65.84 | 7748817 | 66.07 |
| | | | | | |
| В | Non-Promoter's Holding: | | | | |
| 1 | Institutional Investors/Banks | 594233 | 5.10 | 594233 | 5.07 |
| 2 | Non-Institution: | | | | |
| | Private Corporate Bodies | 640194 | 5.50 | 640194 | 5.46 |
| | Directors and Relatives | 7200 | 0.06 | 7200 | 0.06 |



| Indian Public | 658070 | 5.65 | 658070 | 5.61 |
|--|----------|-------|----------|--------|
| Others (Including NRIs, HUF, Trust, Society, Overseas Bodies Corporate, VCFs etc.) | 2078815 | 17.85 | 2078815 | 17.73 |
| Sub Total (B) | 3978512 | 34.16 | 3978512 | 33.93 |
| Grand Total | 11647555 | 100 | 11727329 | 100.00 |

As per Section 42 of the Companies Act, 2013 read with the Companies (Prospectus and Allotment of Securities) Rules, 2014, a company offering or making an invitation to subscribe to securities on a private placement basis, is required to obtain the prior approval of the Shareholders by way of a Special Resolution, for each of the offers and invitations.

The approval of the Members is accordingly being sought by way of a Special Resolution under Sections 42 and 62 of the Companies Act, 2013 read with the rules made there under, for the issue of Equity Shares and to offer and allot such Equity Shares on a private placement basis.

None of the Directors or Key Managerial Personnel (KMPs) of the Company either directly or through their relatives are, in any way, concerned or interested, whether financially or otherwise, in the proposed Resolution except for common directorship/ shareholding in CL, CLEIS & Bilakes, which have well been disclosed by the Directors at all forums.

ITEM NO. 8

The members are informed that at the Board Meeting held on August 03, 2015 the Board has approved the acquisition of 51% stake in Accendere Knowledge Management Services Private Limited (hereinafter "Accendere") by way of purchase of 6120 nos. of shares of Accendere, currently held by the its promoters and shareholders, Mr. Praveen Dwarakanath and Mr. Shivaraman Ramaswamy, for a total consideration of upto Rs. 13.64 Crores (Rupees Thirteen Crores Sixty Four Lakhs only) payable partly in cash, and partly by way of CL shares. A brief profile of AKMS, as well as its promoters is given below:

'Accendere The Business

Accendere currently works with top universities in India helping them take up their research output. It also works with CL Educate Ltd in their international education vertical.

Accendere plans to be a one stop shop for all the consulting needs of universities worldwide.

Accendere's wishes to be a major driver in the increase of the world's knowledge capital. It aims to help school students explore the topics of their dreams first hand with its concept paper initiative.



With its research paper initiative which is its USP in the international education industry, it aims to be a leading player in the worldwide IE test prep and consulting market.

The team

Founded and owned by Praveen Dwarkanath (B Tech CS) SRM university and PGDM - IIM Lucknow and Dr R Sivaraman who completed his masters from Carnegie Mellon University

The current investment being contemplated by the Company is within the statutory threshold limits as prescribed under Section 186 of the Companies Act 2013 i.e. is below:

a) Sixty per cent of its paid up share capital, free reserves and securities premium account

OR

b) One Hundred per cent of its free reserves and securities premium account, whichever is more.

Hence, the proposed acquisition deal does not require the members' approval.

Out of the total consideration of Rs. 13.64 Crores (Rupees Thirteen Crores Fifty Lakhs only), Rs.2.5 crores is proposed to be paid in cash, and the balance amount of Rs. 10.96 crores is proposed to be paid in kind, by issuing upto 1,85,830 nos. of CLE equity shares valued at Rs. 590/- per share, being the fair price of the shares derived by an independent Category 1 Merchant Banker vide his Valuation Report dated August 1, 2014

Since the issuance of the said equity shares shall be on a preferential basis, it would require the approval of the shareholders of the Company, by way of a special resolution

The information as required for preferential allotment is enumerated below:

1) The Object of the Preferential Issue:

The object of the Preferential issue is to acquire a minimum of 51 % stake in 'Accendere Knowledge Management Services Private Limited' by purchasing 6120 nos. of shares (out of a total of 12000 shares constituting its paid up share capital) from its promoter shareholders.

2) Total no. of shares to be issued: Upto 185830 (Upto One Lakh Eighty Five Thousand Eight Hundred and Thirty only).

3) The price/price band at/within which the allotment is proposed:

The equity shares shall be issued and allotted at Rs. 590/- per share, being the fair price of the shares derived from the Valuation Report dated August 01, 2014, issued by M/s. V.B. Desai Financial Services Limited, Mumbai a Category 1 Merchant Banker.

4) The relevant date on the basis of which price has been arrived at: August 1, 2014 is the date on which the valuation report is received by the Company and the same holds true and valid as on the date of this statement.

5) The class or classes of persons to whom the allotment is proposed to be made:

The shares will be issued and allotted to Mr. Praveen Dwarakanath and Mr. Shivaraman Ramaswamy, promoter shareholders of Accendere.

6) Intention of promoters / directors / key managerial personnel to subscribe to the offer:

Promoters / Directors / Key Managerial Personnel of the Company do not intend to subscribe to this preferential issue authorized by this resolution.



7) Proposed time within which the allotment of equity shares will be completed:

The Company will complete the issue and allotment of Equity shares within a period of 12 months from the date of passing of the resolution by the shareholders.

8) Names of the proposed allottees and the percentage of post preferential offer capital that may be held by them:

Post offer capital details

| S. No. | Name of the Proposed Allottee | No. of Shares proposed to be issued | In % (approx.) |
|--------|-------------------------------|--|-------------------|
| 1. | Mr. Praveen Dwarakanath | 92915 | 0.79 |
| 2. | Mr. Shivaraman Ramaswamy | 92915 | 0.79 |
| | TOTAL | 185830 | 1.58 |

9) Whether a change in control is intended or expected:

There will not be any change in the management or control of the Company on account of this proposed preferential allotment except some minor changes in the shareholding pattern as well as voting rights.

10) The number of persons to whom allotment on preferential basis have already been made during the year, in terms of number of securities as well as price:

The Company proposing the issuance and allotment of its shares to below mentioned person and the same has already been presented before the Board in the same Board meeting in which the allotment to Mr. Praveen Dwarakanath and Mr. Shivaraman Ramaswamy is placed for Board's approval. A detail of said allotment is as follows:

| S. No. | Name of the Person | No. of Shares issued or proposed to be issued | Total Price @590/- (Rs. In Cr.) |
|--------|------------------------------------|--|--|
| 1. | Bilakes Consulting Private Limited | 79774 | 4.70 approx. (For consideration other than cash) |
| | TOTAL | 79774 | 4.70 |

11) Justification for allotment proposed to be made for consideration other than cash together with valuation report of the registered valuer:

The object and justification of the Preferential issue is acquire 51 % stake in Accendere Knowledge Management Services Private Limited and make it a subsidiary Company of CL Educate Limited by purchasing 6120 nos. of shares from its promoters and shareholders, partly in cash, and partly in kind by issuing CLE equity shares.



The CLE shares have been valued at Rs. 590/- per share, being the fair price of the shares, derived from the Valuation Report dated August 01, 2014, issued by M/s. V.B. Desai Financial Services Limited, Mumbai, a Category 1 Merchant Banker.

| S. No. | Category | Pre Issue Post Issue | | | |
|--------|---|-----------------------|----------------------|-----------------------|----------------------|
| | | No. of shares held | % of shareholding | No. of shares held | % of shareholding |
| Α | Promoter's Holding: | | | | |
| 1 | Indian: | | | | |
| | Individual | 6495727 | 55.77 | 6495727 | 54.89 |
| | Bodies Corporate | 1173316 | 10.07 | 1173316 | 9.92 |
| | Sub Total | 7669043 | 65.84 | 7669043 | 64.81 |
| 2 | Foreign Investors | 0 | 0.00 | 0 | 0.00 |
| | Sub Total (A) | 7669043 | 65.84 | 7669043 | 64.81 |
| | | | | | |
| В | Non-Promoter's Holding: | | | | |
| 1 | Institutional Investors/Banks | 594233 | 5.10 | 594233 | 5.02 |
| 2 | Non-Institution: | | | | |
| | Private Corporate Bodies | 640194 | 5.50 | 640194 | 5.41 |
| | Directors and Relatives | 7200 | 0.06 | 7200 | 0.06 |
| | Indian Public | 658070 | 5.65 | 843900 | 7.13 |
| | NRIs, HUF, Trust, Society, Overseas Bodies Corporate, VCFs etc.) | 2078815 | 17.85 | 2078815 | 17.57 |
| | Sub Total (B) | 3978512 | 34.16 | 4164342 | 35.19 |
| | Grand Total | 11647555 | 100.00 | 11833385 | 100.00 |

12) Shareholding Pattern before and after the issue of shares involved in the present resolution is as below:



As per Section 42 of the Companies Act, 2013 read with the Companies (Prospectus and Allotment of Securities) Rules, 2014, a company offering or making an invitation to subscribe to securities on a private placement basis, is required to obtain the prior approval of the Shareholders by way of a Special Resolution, for each of the offers and invitations.

The approval of the Members is accordingly is being sought by way of a Special Resolution under Sections 42 and 62 of the Companies Act, 2013 read with the rules made there under, for the issue of Equity Shares and to offer and allot such Equity Shares on a private placement basis.

None of the Directors or Key Managerial Personnel (KMPs) of the Company either directly or through their relatives are, in any way, concerned or interested, whether financially or otherwise, in the proposed Resolution.

The Shareholding Structure of Accendere Knowledge Management Services Private Limited as on August 3, 2015 is as under:

| S. No. | Director Name | No. of Shares | % of Holding in AKMS |
|--------|----------------------|---------------|----------------------|
| 1 | Praveen Dwarakanath | 6000 | 50% |
| 2 | Shivaraman Ramaswamy | 6000 | 50% |
| | Total | 12000 | 100% |

By Order of the Board For CL Educate Limited

Sd/-Nikhil Mahajan Director

DIN No. : 00033404 Designation: Whole – Time Director & CFO Address: H. No. 457, Sector – 30, Faridabad – 121003, Haryana New Delhi August 03, 2015





CL EDUCATE LIMITED

ATTENDANCE SLIP

Registered Office: A-41, Espire Building, Lower Ground Floor, Mohan Co-operative Industrial Area, Main Mathura Road, New Delhi – 110 044

PLEASE FILL THIS ATTENDANCE SLIP AND HANDOVER THE SAME AT THE VENUE OF THE MEETING

| DP ID* | |
|------------|--|
| Client ID* | |

| Folio No. | |
|---------------|--|
| No. of Shares | |

Full name of the Shareholder/Proxy.....

I hereby record my presence at the 19th Annual General Meeting of the Company at the Registered Office of the Company situated at A-41, Espire Building, Lower Ground Floor, Mohan Co-operative Industrial Area, New Delhi – 110 044, on Monday, the 07th day of September, 2015 at 11.00 A.M.

Signature of Shareholder/Proxy

Note. * Applicable for shareholders holding shares in electronic/demat form



Form No. MGT-11 Proxy Form

[Pursuant to section 105(6) of the Companies Act, 2013 and rule 19(3) of the Companies (Management and Administration) Rules, 2014]

CL EDUCATE LIMITED

CIN: U74899DL1996PLC078481

Registered Office: A-41, Espire Building, Lower Ground Floor, Mohan Co-Operative Industrial Area, Main Mathura

Road, New Delhi – 110 044

| Website: www.cleducate.com.com | Email ID.: rachna.sharma(| acareerlauncher.com |
|--------------------------------|---------------------------|----------------------------|
| Name of the member (s): | | |
| Registered address: | | |
| E-mail Id: | | |
| Folio No/ Client Id: | | |
| DP ID: | | |
| I/We, being the member (s) of | shares of the above name | ed Company, hereby appoint |
| 1. Name:Addre E-mail Id: | | |
| 2. Name:Addre | SS: | |
| E-mail Id: | | |
| 3. Name:Addre | ss: | |
| E-mail Id: | | |

as my/our proxy to attend and vote (on a poll) for me/us and on my/our behalf at the Annual General Meeting of the Company, to be held on the Monday, September, 07th, 2015 at 11.00 A.M. at the registered office of the Company situated at A-41, Espire Building, Lower Ground Floor, Mohan Co-operative Industrial Area, Main Mathura Road, New Delhi – 110 044 and at any adjournment thereof in respect of such resolutions as are indicated below:

| Resc | lution | | |
|------|--|-----|---------|
| Ordi | nary Business | For | Against |
| 1. | Adoption of Annual Accounts | | |
| 2. | Re-appointment of Mr. Gautam Puri | | |
| 3. | Re-appointment of Statutory Auditors | | |
| Spec | ial Business | | |
| 4. | To ratify the remuneration fixed by the Board for the Cost Auditor of the Company, as well as to authorize Board to fix/alter/amend/negotiate the remuneration payable to the Cost Auditor in future | | |
| 5. | Approval to increase in Borrowing Limits under Section 180(1)(c) of the Companies Act, 2013 | | |
| 6. | Approval under section 180 (1)(a) of the Companies Act, 2013 for creation of | | |



| | Mortgage and Charge | |
|----|--|--|
| 7. | To Approve Further investment in the shares of CLEIS, by making an offer to purchase all the CLEIS shares held by 'Bilakes Consulting Private Limited' and pay back partly in cash, and partly in kind (by effecting a share swap) by allotting fresh equity shares | |
| 8. | Preferential allotment of Equity Shares (as part consideration against the acquisition of a minimum of 51% stake) to 'Accendere Knowledge Management Services Private Limited' | |

Signed this.....day of......2015

Signature of Shareholder.....

Signature of Proxy holder(s).....

Note:

- 1. This form of Proxy in order to be effective should be duly completed and deposited at the registered office of the Company not less than 48 hours before the commencement of the meeting.
- 2. Any alteration or correction made to this Proxy form must be initialed by the signatory/signatories.
- 3. If you wish to vote for a Resolution, place a tick in the corresponding box under column marked "**For**". If you wish to vote against a Resolution, place a tick in the corresponding box under the column marked "**Against**". If no direction is given, your Proxy may vote or abstain as he/she thinks fit.



Affix Revenue Stamp not less than Rs. 0.15

